

Nordonia Hills City School District
Nordonia Board of Education Meetings
November Regular Board Meeting
November 22, 2021, 7:00 pm - 9:00 pm
Northfield Elementary School
9371 Olde Eight Road
Northfield, Ohio 44067

MINUTES and DOCUMENTS

Table of Contents

Cover Page

Table of Contents

Minutes

Proposed Extended Trip - Biology for 2023

Bd Res Establishing Educational Requirements for Substitute Teachers for the 2021-2022 School Year

Disposal of Personal Property Form

October 11 2021 Special Meeting Minutes

October 25 2021 Special Meeting Minutes

October 25 2021 Regular Meeting Minutes

Board Financial Report - October, 2021

Nordonia Hills November 2021 Forecast State Submission

Nordonia Hills November 2021 Assumptions

Nordonia Hills November 2021 Forecast Detail Report

Nordonia Hills November 2021 Forecast Detail Report Abbreviated

MINUTES

Nordonia Hills City School District Nordonia Board of Education Meetings November Regular Board Meeting Monday, November 22, 2021, 7:00 pm - 9:00 pm Northfield Elementary School 9371 Olde Eight Road Northfield, Ohio 44067

A. PRESIDENT'S REPORT

- 1. Roll Call
- 2. Pledge of Allegiance
- 3. Approval of Agenda
- 4. Communications:
- 5. Open Forum
- 6. Reports from Liaisons to Board Committees, Superintendent Committees, and other organizations:

Finance Committee
OSBA Legislative Liaison
Curriculum & Instruction Liaison
Facilities Liaison
Cuyahoga Valley Career Center
Nordonia Hills Foundation Liaison
Tax Incentive Review Board
Technology and Information Systems
Special Education Liaison
NDEIC Liaison

B. SUPERINTENDENT'S RECOMMENDATIONS

1. Approve Consent Items:

Approve Overnight Field Trip:

—Nordonia Biology Students to Costa Rica from June 6, 2023 to June 13, 2023. Transportation on major carrier from Cleveland Hopkins Airport. Approximate cost is \$2,840 per student at no cost to the district.

Approve Donations:

- —\$250 from Nordonia Landscape to BUDS program
- —Dress rental from Rockin' Frocks for BUDS Fashion Show at Expo of approximately \$250
- —BUDS Banner from Kimpton Printing, valued at \$75
- —Candy and miscellaneous items for districtwide trick or treat from Petermann Bus of approximately \$1,000
- —\$1,149.61 from "The Giving Pump" from the True North School District Donation Program
- —\$1,000 from Solutions Behavioral Consulting to the Nordonia High School Cheerleading program to be used for future cheer related items.

—Building Boosters of Nordonia Hills, Inc., donations to the following schools for participation in the "Fill the Bus" campaign:

Nordonia High School - \$100 Nordonia Middle School - \$50 Lee Eaton Elementary - \$50 Ledgeview Elementary - \$50 Northfield Elementary - \$50 Rushwood Elementary - \$50

- —Building Boosters of Nordonia Hills, Inc., donation to Nordonia High School, of a TV/Monitor for the video preview of streaming content for school events, with an approximate value of \$349.99.
- —Building Boosters of Nordonia Hills, Inc., donation of \$400.21 to Nordonia High School for purchase of storage items to be used in the new Biotechnology course.

Resolution Declaring Transportation Impractical for Certain Identified Students

WHEREAS the student(s) identified below have been determined to be residents of this school district, and eligible for transportation services; and

WHEREAS after a careful evaluation of all available options, it has been determined that it is impractical to provide transportation for these student(s) to their selected school(s); and

WHEREAS the following factors as identified in Revised Code 3327.02 have been considered:

- 1. The time and distance required to provide the transportation
- 2. The number of pupils to be transported
- 3. The cost of providing transportation in terms of equipment, maintenance, personnel, and administration
- 4. Whether similar or equivalent service is provided to other pupils eligible for transportation
- 5. Whether and to what extent the additional service unavoidably disrupts current transportation schedules
- 6. Whether other reimbursable types of transportation are available; and

WHEREAS the option of offering payment in lieu of transportation is provided in Revised Code;

NOW, THEREFORE, BE IT RESOLVED, by the Board of Education of the Nordonia Hills City School District, County of Summit, State of Ohio, that:

Section 1. This Board hereby approves the declaration of impractical to transport for the identified students, and offering them payment in lieu of transportation.

Section 2. This Board finds and determines that all formal actions of this Board and any of its committees concerning and relating to the adoption of this Resolution were adopted in an open meeting of this Board or committees, and that all deliberations of this Board and any of its committees that resulted in those formal actions were in meetings open to the public, in compliance with the law.

Section 3. This Resolution shall be in full force and effect from and immediately upon its adoption.

Student Name	School Selected	Parent/Guardian Name
Wyatt Ball	South Suburban Montessori	Rory Ball
Ryan Baxter	Archbishop Hoban	James Baxter
Matthew Bush	Menlo Park Academy	Wendy Bush
Haley Conway	Trinity	Mary Anne Conway
Joseph DiNovo	Gilmour Academy	Kathy DiNovo
Keeley Crosby	Trinity	Taylor Gilchrist
Kara Jakubisin	Trinity	Jeannette Jakubisin
Maliah Johnson	Laurel School	Sharda Johnson
Nyema Johnson	St. Dominic	Sharda Johnson
Brooklyn McCroskey	Holy Family	Ebony McCroskey
Lauren McCroskey	Holy Family	Ebony McCroskey
Regan McCroskey	Holy Family	Ebony McCroskey

Vienna Nguyen	Trinity	Kim Nguyen
Kenichi Wachtl	Trinity	Bob Wachtl
Tatsuya Wachtl	Trinity	Bob Wachtl
Garrett Walters	Archbishop Hoban	Joan Walters

2. Approve Resolution Establishing Educational Requirements for Substitute Teachers for the 2021-2022 school year

Resolution#

3. Approve Recommendation for Disposal of Personal Property

Resolution#

4. Approve Personnel Items:

Resolution#

- a. Certified:
 - i. Retirement/Resignation

None

ii. New Appointment/Assignment

None

iii. Long-Term Substitute

Edward Crockett (subbing for Julia Robey, HS Mathematics) effective 11/23/2021 to approximately 4/1/2022

Carli Edington (subbing for Matt Simonetta, MS Intervention Specialist) effective 11/15/2021 to approximately 12/17/2021

iv. Home Instruction (Paid at the curriculum rate of \$30.25/hr., effective 8/16/21)

Heather Eckenrode

v. Extended Time

None

vi. Curriculum

(Paid at the curriculum rate of \$30.25/hr., unless otherwise noted)

—Plan, conduct, and review data for AP state testing ACT testing at Nordonia High School, during the 2021-22 school year, effective November 1, 2021:

Courtney Wenzel Staci Ross

Laura Zinke

Nicole Seward

—IEP/Student Support at Northfield Elementary School, up to 30 hours

Jacqueline Hatch

—IEP/Student Support at Northfield Elementary School, up to 20 hours

Margie Bailey

vii. Supplementals (based on BA/0-\$43,216)

MS Girls Club, Kristine Dombroski, resignation as of 11/1/2021

(HS Non-Athletics)

HS Black Student Union, Aaron Coleman, 3.00%, \$1,296.48

(HS Athletics)

HS Winter Track Coach, Brenna McGrath*, 4.00%

*Correction

b. Classified:

i. Resignation/Retirement

Joyce Endrek, CO Administrative Assistant, retirement effective 1/2/2022

Amanda Grooms, LV Paraprofessional, resignation effective 12/1/2021

Jill Stuthers, LV Food Service Worker, resignation effective 11/30/2021

ii. Leave of Absence

None

iii. New Assignment

Brandon Dudley, LE Paraprofessional, 5.5 hours per day, 5 days per week, effective 11/19/2021, Step 0, \$16.31/hr.

Mateo Petite, MS Student Supervisor, 2.0 hours per day, 5 days per week, effective 11/15/2021, Step 0, \$16.31/hr.

iv. Change of Assignment

Marnee Leon, from LE Food Service Worker 4.5 hours per day, to NF Food Service Manager, 6.25 hours per day, 5 days per week, effective 1/4/2022, Step 7, \$20.68/hr.

Shannon Lowery, LE Food Service Worker, from 4.0 hours to 4.5 hours per day, 5 days per week, effective 1/4/2022, Step 0, \$14.32/hr.

Lisa Mosansky, from MS Student Supervisor, 2.0 hours per day to LV Paraprofessional, 5.0 hours per day, 5 days per week, effective 11/11/2021, Step 6, \$19.43/hr.

v. Substitute

Melissa Barger, Paraprofessional, Clerical

Charles Metcalfe, Student Supervisor, Special Needs Aide, Buildings/Grounds Monitor

Joanne Shinkaruk, Food Service

vi. Computer Maintenance and Repair (TWE Students)

\$8.80/hr., effective for the 2021-22 school year

Ranbeer Bajwa

Grace Bzdafka

Boden Cochran

Matthew Cooper

Trevor Daniel

Raleigh DeBoo

Ryan Gurtatowski

Isaiah Iglesias

Wyatt Larrick

Abdelfatteh Louzi

Noah Lundblad

Kaitlyn McNutt Brian Muetzel Richard Nyce Anthony Racca Sarah Sedor John Wolf Logan Zurowski

C. TREASURER'S RECOMMENDATIONS

1. Approve Consent Items:

Special Board Meeting Minutes - October 11, 2021 Special Board Meeting Minutes - October 25, 2021 Regular Board Meeting Minutes - October 25, 2021 Financial Statements - October, 2021

Resolution#

2. Five Year Forecast

Resolution#

- a. Forecast Supplement Reports
- 3. Fund Transfers

Resolution#

a. \$55,911.48 from General Fund (001-0000) to Bond Retirement - HB 264 (002-9119)

To cover the first half debt service payment for HB 264 debt

Resolution#

b. \$9,579.66 from Y2Y Grant (019-9617) to High School Y2Y Program (300-9751)

To transfer funds from Y2Y Grant fund for expenditures originally paid out of the High School Y2Y Program back in FY 2020

Resolution#

c. \$1,753.27 from General Fund (001-0000) to FY 21 IDEA-B Grant (516-9921)

To transfer funds from the General Fund to closeout the FY 2021 IDEA Grant

Resolution#

d. \$17.33 from General Fund (001-000) to FY 21 Title IIA Grant (590-9921)

To transfer funds from the General Fund to closeout the FY 2021Title IIA Grant

Resolution#

e. \$1,075 from FY 18 Title IV Grant (599-9718) to FY 19 Title IV Grant (599-9819)

To transfer funds from the FY 2018 Title IIA Grant to the FY 2019 Grant to correct a receipt originally posted to the wrong Fund and Cost Center

Resolution#

D. ADJOURNMENT

The next Regular meeting of the Board will be held on Monday, December 20, 2021, at 7 PM at Northfield Elementary School, 9374 Olde Eight Road, Northfield, Ohio 44067

Resolution#

NORDONIA HILLS CITY SCHOOLS

PROPOSAL FOR OVERNIGHT /EXTENDED STUDENT TRIPS

Type of Trip: Educational Tour

Proposed Departure Date: 6/6/2023 Return Date: 6/13/2023

Proposer: Vanessa DeBoo and Aaron Coleman Position: Biology Teachers

A. Purpose

1. What is the major place to be visited or event to be attended?

Travel to San Jose, Costa Rica-1 day Sarapiqui, Costa Rica, 2 days Arenal Region, 2 days Guanacaste, 2 days

2. How is the trip related to the educational program of the District?

Students will have immersion in the culture and diverse natural history of Costa Rica.

3. In what ways will the students benefit?

The students will experience first-hand culture, language, history, science, and authentic foods. Students will visit a coffee plantation, Tirimbina Biological Reserve, zipline, hike though Arenal Volcano National Park, relax in a hot spring, and snorkel in the Pacific on the Guanacaste coast.

4. In what ways will the District benefit?

This trip is another brick in the culture of travel beginning to develop at Nordonia. A successful travel program impacts the school's academic climate and boosts student confidence and motivation.

5. How will the trip be evaluated to determine the extent to which these benefits were realized?

Evaluation forms are given to the students to fill out.

B. Students and Staff

1. Which students?

Students who have previously taken biology and in grades 10-12

2. How many students in total?

25-35

3. How many students are currently experiencing academic problems?

Not known

4. Which staff members will be in charge?

Vanessa Deboo & Aaron Coleman

5. What previous experience has the staff member has in conducting overnight or extended field trips?

We both have experience with student day trips, and have been trained by EF on international student travel.

6. What other staff members will be going?

Cannot determine until we have a number of student travelers. If we have enough student attendance Chris Simmons has volunteered to chaperone.

7. How many chaperones, in addition to staff members, will be going?

N/A

8. What are their names and affiliations with the students?

N/A

9. How many school days will be missed?

At this point, none. But we have been advised to be flexible within two days of our departing and returning travel.

10. How will teachers be advised in advance that the students will be out of school?

N/A

C. School Work

1. How will missed work be made up?

N/A

2. What special assistance will be provided students with academic problems?

N/A

3. Students will have the opportunity to do research toward college credit. The EF group is affiliated with several colleges that offer credit for prior approved individual research.

D. Itinerary

1. What is the destination?

Costa Rica

2. What will be the mode of transportation? What liability insurance does the carrier have?

We would leave by air on a major carrier from Cleveland- Hopkins Airport and return by air to Cleveland- Hopkins Airport. The transportation to and between destinations is on a comfortable motorcoach.

3. Where will the group be housed and fed?

The group will be housed in hotel triple or quad occupancy rooms. Each room will have its own private bath. Most meals are included in the student fee. Stops will be made during the tour to eat.

4. What enroute or supplementary activities are planned?

NA

5. What arrangements have been made for dealing with emergency situations?

We will use the medical facilities, local police, fire departments and the trip guide. The trip insurance includes medical protection designed to work in conjunction with the students own insurance.

6. If tour guides are involved, what liability insurance do they carry?

The tour guides are insured by EF for any trip related claims.

E. Finances

What is the estimated total cost and cost per student?

Total estimated cost of the 8 day trip \$2480.00 per student
This cost will cover roundtrip airfare, housing, food, tips, entrance fees, and incidental expenses.

2. What is the source of funds?

Students will pay the above stated fee.

3. How will funds be collected and safeguarded?

The parents will set up an account with the EF Company to pay the trip fee of \$2480. The students should bring secure debit cards to pay for incidental expenses souvenirs.

4. How will any shortfall be made up or excess funds used?

NA

5. What provision has been made for students who are financially unable to pay any necessary costs?

The experience is optional. The parents will decide if they can afford to pay for the trip. Students can pay in installments to the company.

1. How will you communicate to parents prior to, during, and after the trip?

An information packet will be sent home with the students, the parents will attend an informational meeting. Students will be able to use their cell-phones when Wi-Fi is available, such as in the hotel rooms.

List telephone numbers at destination and where group will be housed.

To come when the trip is booked. Students should be able to use their cell phones at night in the hotel to phone home and receive calls from home.

3. What information will be provided to the media and the community?

After the trip, information will be sent to the local paper and an article will run in Knight Lines the high school newsletter.

Debu Al-Cumar Signature of the Requestor	Date 11 22 2
Approved: (Wy M. Wy L. Principal	Date 11/23/2)
	Date
Board of Education	Date

RESOLUTION ESTABLISHING EDUCATIONAL REQUIREMENTS FOR SUBSTITUTE TEACHERS FOR THE 2021-2022 SCHOOL YEAR

	et in	f Education of the Nordonia Hills City School District, Summit County, session on the day of, 2021, with the following
amendme		er advised the Board that the notice requirements of R.C. 121.22 and any and the implementing rules adopted by the Board pursuant thereto, were emeeting.
_		moved the adoption of the following resolution:
		the issuance of a substitute teaching license requires an applicant to meet equirements, which minimally include a post-secondary degree; and
("S.B. 1" person w remainde	as emerge who does wer of the 202	on October 28, 2021, Governor DeWine signed into law Ohio Senate Bill 1 ncy legislation. Section 4 of S.B. 1 provides that the Board may employ a ho do not hold a post-secondary degree as a substitute teacher for the 1-2022 school year provided that they meet specific requirements. Section cally provides at pertinent part that a board:
	degre	hay employ an individual who does not hold a post-secondary e as a substitute teacher, for the 2021-2022 school year only, led that the individual also meets the following requirements:
	(1) educa	The individual meets the district's or school's own set of tional requirements.
	(2)	The individual is deemed to be of good moral character.

WHEREAS, consistent with Section 4(B) of S.B. 1, the Board desires to establish its own set of educational requirements to employ substitute teachers for the 2021-2022 school year.

check as prescribed in section 3319.39 of the Revised Code.

The individual successfully completes a criminal records

THEREFORE, BE IT RESOLVED, by the Board of Education of the Nordonia Hills City School District, that:

Section 1. Notwithstanding any policy, administrative guideline, or job description to the contrary, the Board modifies its educational requirements for the employment of substitute teachers, for the 2021-2022 school year only, such that it may employ as a substitute teacher an individual who does not hold a post-secondary degree provided that:

- (A) The individual meets the educational requirements for the employment for substitute teachers as follows:
 - (1) For grades K-5, the individual is a graduate of a high school or has a statement of high school equivalence in accordance with regulations prescribed by the Superintendent of Public Instruction.
 - (2) For grades 6-12, the individual possesses an associate degree or higher from an accredited institution of higher education, or completes at least two years of coursework at an accredited institution of higher education (defined as forty-eight (48) semester hours or seventy-two (72) quarter hours);
- (B) The individual is deemed of good moral character;
- (C) The individual successfully completes a criminal background check as prescribed by R.C. 3319.39; and
- (D) The individual satisfies all other applicable requirements and procedures contained in the Revised Code and the Administrative Code with respect to that individual's qualifications to be a substitute teacher.

Section 2. It is hereby found and determined that all formal actions of this Board concerning and relating to the adoption of this resolution were adopted in an open meeting of the Board, and that all deliberations of this Board and any of its committees that resulted in such formal actions were in meetings open to the public, in compliance with all legal requirements, including Section 121.22 of the Ohio Revised Code and any amendments thereto.

	_seconded	the	Motion,	and	upon	roll	call,	the	vote
resulted as follows:					•				

Motion passed and adopted this day o	of . 2021.
intolion pussed and adopted ans out o	, 20211
	D 1D 11
	Board President
ATTEST:	
Treasurer	

NORDONIA HILLS BOARD OF EDUCATION * DISPOSAL OF PERSONAL PROPERTY *

Item Description	Serial No./ BOE No./Mfg. No.	Other Identification
SMART BOARDS	Refer to list	N/A
	provided by	
	- vendor	
Reason for Disposition	Method	i to be Used
obsolete devices		Board Policy 8.15
	for waste	remaral process
Location of Item: Cont	ral office	
Approval for Disposition:	the Color	-11/17/21
Maintena	l, Read Custodian, nce Supervisor, Dis	
Coo	rdinator	ا جن منگر بدارات ا
entral Office Approval:		11/12/71
	Business Manager	Date
	Superintendent	
	Attested by:	
This form to be used for personal owned by the Board of Education	property items (in	cluding textbooks)
owned by the Board of Education than private sale, public auction given away. *	nat will be discard or trade-in. This	ed by means other property cannot be

MINUTES

Nordonia Hills City School District Nordonia Board of Education Meetings October Special Board Meeting Monday, October 11, 2021, 5:00 pm - 5:32 pm 9370 Olde Eight Road Northfield, Ohio 44067

In Attendance

Chad Lahrmer; Judy Matlin; Liz McKinley; Tammy Strong; William Busse

A. PRESIDENT'S REPORT

1. Roll Call

B. EXECUTIVE SESSION

Discussion with attorney concerning disputes which are the subject of pending or imminent court action.

The Board went into Executive Session at 5:01 P.M. and returned to the public meeting at 5:18 P.M.

Resolution 2021-10-11-163

Move: Judy Matlin Second: Liz McKinley Status: Passed

Yes: Tammy Strong, Chad Lahrmer, Liz McKinley, Judy Matlin, William Busse

C. Resolution to approve agreement with MGM

Resolution 2021-10-11-164

Move: Tammy Strong Second: Judy Matlin Status: Passed

Yes: Tammy Strong, Chad Lahrmer, Liz McKinley, Judy Matlin, William Busse

D. Resolution to deposit money into PI account

Resolution 2021-10-11-165

Move: Judy Matlin Second: Tammy Strong Status: Passed

Yes: Tammy Strong, Chad Lahrmer, Liz McKinley, Judy Matlin, William Busse

E. Resolution to create a special fund and transfer money from the general fund to the special fund

Resolution 2021-10-11-166

Move: Judy Matlin Second: Liz McKinley Status: Failed

No: Tammy Strong, Chad Lahrmer, Liz McKinley, Judy Matlin, William Busse

F. ADJOURNMENT

The Board unanimously consented to adjourn the meeting at 5:32 P.M. The President declared the motion passed.

Resolution 2021-10-11-167

Move: Tammy Strong Second: Judy Matlin Status: Passed

Yes: Tammy Strong, Chad Lahrmer, Liz McKinley, Judy Matlin, William Busse

Chad M. Lahrmer, President

Matthew A. Brown, Treasurer/CFO

MINUTES

Nordonia Hills City School District
Nordonia Board of Education Meetings
October Special Board Meeting
Monday, October 25, 2021, 6:01 pm - 6:39 pm
Nordonia High School Auditorium
8006 S. Bedford Road
Macedonia, Ohio 44056

In Attendance

Chad Lahrmer; Judy Matlin; Liz McKinley; Tammy Strong; William Busse

A. PRESIDENT'S REPORT

1. Roll Call

B. EXECUTIVE SESSION

For the consideration of compensation of public employees

The Board went into Executive Session at 6:02 P.M. and returned to the public meeting at 6:10 P.M.

The roll call was as follows:

Mr. Lahrmer Mrs. McKinley Mr. Busse Ms. Matlin Mrs. Strong

Resolution 2021-10-25-168

Move: Judy Matlin Second: Liz McKinley Status: Passed

Yes: Tammy Strong, Chad Lahrmer, Liz McKinley, Judy Matlin, William Busse

C. EXECUTIVE SESSION

To consider the purchase of property for public purposes or the sale of property at competitive bidding if premature disclosure of information would give an unfair competitive or bargaining advantage to a person whose personal interest is adverse to the general public interest.

The Board went into Executive Session at 6:10 P.M. and returned to the public meeting at 6:29 P.M.

The roll call was as follows:

Mr. Lahrmer Mrs. McKinley Mr. Busse Ms. Matlin Mrs. Strong

Resolution 2021-10-25-169

Move: Liz McKinley Second: Chad Lahrmer Status: Passed

Yes: Tammy Strong, Chad Lahrmer, Liz McKinley, Judy Matlin, William Busse

D. BOARD DISCUSSION ITEMS

Quarantine and Mask Guidance

E. ADJOURNMENT

The Board unanimously consented to adjourn the meeting at 6:39 P.M. The President declared the motion passed.

Resolution 2021-10-25-170

Move: Judy Matlin Second: Liz McKinley Status: Passed

Yes: Tammy Strong, Chad Lahrmer, Liz McKinley, Judy Matlin, William Busse

Matthew A. Brown, Treasurer/CFO Chad M. Lahrmer, President

MINUTES

Nordonia Hills City School District Nordonia Board of Education Meetings October Regular Board Meeting Monday, October 25, 2021, 7:00 pm - 8:47 pm Nordonia High School Auditorium 8006 S. Bedford Road Macedonia, Ohio 44056

In Attendance

Chad Lahrmer; Judy Matlin; Liz McKinley; Tammy Strong; William Busse

A. PRESIDENT'S REPORT

- 1. Roll Call
- 2. Pledge of Allegiance
- 3. Approval of Agenda

Resolution 2021-10-25-171

Move: Judy Matlin Second: Liz McKinley Status: Passed

Yes: Tammy Strong, Chad Lahrmer, Liz McKinley, Judy Matlin, William Busse

4. Communications:

Scott Leopold: Facility Project Steering Committee Update Joe Clark: New Quarantine Guidelines

5. Open Forum

Loretta Williams

Leah Borden

Samuel Vawters

Deborah Wallace

Karen Byers

Jim Colbert

Kelly Kabelac Loomis

Michael Esposito

6. Reports from Liaisons to Board Committees, Superintendent Committees, and other organizations:

Finance Committee
OSBA Legislative Liaison
Curriculum & Instruction Liaison
Facilities Liaison
Cuyahoga Valley Career Center

Nordonia Hills Foundation Liaison Tax Incentive Review Board Technology and Information Systems Special Education Liaison NDEIC Liaison

B. Approve Contract Addendum for Superintendent

Resolution Resolution 2021-10-25-172

Move: Judy Matlin Second: Liz McKinley Status: Passed

Yes: Tammy Strong, Chad Lahrmer, Liz McKinley, Judy Matlin, William Busse

C. Approve Contract Addendum for Treasurer

Resolution 2021-10-25-173

Move: Judy Matlin Second: Liz McKinley Status: Passed

Yes: Tammy Strong, Chad Lahrmer, Liz McKinley, Judy Matlin, William Busse

D. SUPERINTENDENT'S RECOMMENDATIONS

1. Approve Consent Items:

Approve Revised Board Policies - Second Reading (Action required)

- 1.16 Public Participation at Board Meetings
- 3.02 Criminal Records Check
- 6.15 Graduation/Diploma Requirements
- 6.39 Transportation
- 7.05 Remediation-Intervention Program for Reading Skills
- 7.06 Diagnostic Assessments
- 7.27 College Credit Plus
- 7.36 Blended Learning
- 8.14 Procurement with Federal Grants/Funds

Approve New Board Policy - Second Reading (Action required)

6.56 Children in Foster Care

Approve Overnight/Out of State Field Trips:

Nordonia Youth to Youth (Y2Y) Groups to Hiram House Camp for Leadership Training weekend from 2/24/22 to 2/26/22 in Chagrin Falls, Ohio. Students will be traveling from their home. Cost is \$55.00 per high school student and \$30.00 per middle school and Lee Eaton student (day visit). Remaining balance will be paid through Y2Y account and grant from the Summit County ADM Board.

Nordonia High School Choir to Nashville, Tennessee for workshop and possible performance from 3/24/2022 to 3/26/2022. Transportation will be provided by travel coaches through Beyond Classroom Tour & Travel. Cost is approximate \$875-\$1025 depending on number of participants, paid for by the student with no cost to the district.

Approve Donations

Donation of miscellaneous speakers, stands, and storage boxes from Lydia Rae for use in the high school auditorium, total approximate value of \$1,250.

Resolution 2021-10-25-174

Move: Judy Matlin Second: Liz McKinley Status: Passed

Yes: Tammy Strong, Chad Lahrmer, Liz McKinley, Judy Matlin, William Busse

2. Approve Resolution Rescinding the Requirements regarding Face Coverings (Masks) effective upon implementation of the Ohio Department of Health new quarantine guidelines

Resolution 2021-10-25-175

Move: Judy Matlin Second: Liz McKinley Status: Passed

Yes: Tammy Strong, Chad Lahrmer, Liz McKinley, Judy Matlin, William Busse

3. Approve contract with Seven Mindsets, effective 11/1/2021 to 7/31/2024. Paid for by ARP ESSER Funds.

Resolution 2021-10-25-176

Move: Chad Lahrmer Second: Judy Matlin Status: Passed

Yes: Chad Lahrmer, Liz McKinley, Judy Matlin

No: Tammy Strong, William Busse

4. Approve Agreement with Our Lady of Guadalupe and the Diocese of Cleveland Parking Agreement Resolution 2021-10-25-177

Move: Chad Lahrmer Second: Judy Matlin Status: Passed

Yes: Tammy Strong, Chad Lahrmer, Liz McKinley, Judy Matlin, William Busse

5. Approve Limited License Agreement with the Grenig's for property improvements on South Bedford Road.

Resolution 2021-10-25-178

Move: Chad Lahrmer Second: Judy Matlin Status: Passed

Yes: Tammy Strong, Chad Lahrmer, Liz McKinley, Judy Matlin, William Busse

6. Recommendation for Gymnastics Club to be granted varsity status at Nordonia High School.

Resolution 2021-10-25-179

Move: Judy Matlin Second: Liz McKinley Status: Passed

Yes: Tammy Strong, Chad Lahrmer, Liz McKinley, Judy Matlin, William Busse

7. Approve Personnel Items:

Resolution 2021-10-25-180

Move: Chad Lahrmer Second: Judy Matlin Status: Passed

Yes: Tammy Strong, Chad Lahrmer, Liz McKinley, Judy Matlin, William Busse

- a. Administrative:
- b. Certified:
 - i. Retirement/Resignation

None

ii. New Appointment/Assignment

None

iii. Long-Term Substitute

None

iv. Educational Salary Adjustments

See attached

v. Home Instruction (Paid at the curriculum rate of \$30.25/hr., effective 8/16/21)

Doug Arbuckle Nicole Episcopo

vi. Extended Time

None

vii. Curriculum

(Paid at the curriculum rate of \$30.25/hr., unless otherwise noted)

—Planning and Presentation of high quality gifted professional development, up to 15 hours:

Alice Bender

—Participation in high quality gifted professional development on November 2, 2021:

Erin Kipp

Doug Jones

Lynn Cutright

Jodi Campbell

Kris Schroeder

Brenda Basch

Goksu Kretch

Brad Bender

Kristen Finley

—Extended Planning time:

Cynthia Spellman, not to exceed 20 hours

—Plan and provide tutoring to an EL student for the remainder of the 2021-22 school year, up to 3 hours a week, beginning October 25, 2021:

Andrea Parks

viii. Supplementals (based on BA/0-\$43,216)

(HS Athletics)

HS Asst. Athletic Director (winter), Mary Bednar, 7.50%

HS Head Boys' Basketball Coach, Dominique Sanders, 18.00%

HS Asst. Boys' Basketball Coach, Don Springer, 6.50%

HS Asst. Boys' Basketball Coach, Dave Smith, 6.50%

HS Asst. Boys' Basketball Coach (JV), DeVon Sanders, 9.50%

HS Asst. Boys' Basketball Coach (JV), Kezmei Spencer, 5.75%

HS Asst. Boys' Basketball Coach (9), Christian Macklin, 7.00%

HS Head Girls' Basketball Coach, Julie Buckler, 19.50%

HS Asst. Girls Basketball Coach, Danny Lieberth, 13.00%

HS Asst. Girls' Basketball Coach (JV), Tyler Kernen, 11.00%

```
HS Asst. Girls' Basketball Coach (9), Matt Simonetta, 10.00%
```

- HS Head Boys' Bowling Coach, Ty Lachowsky, 6.75%
- HS Head Girls' Bowling Coach, Larry Strimple, 6.75%
- HS Winter Head Cheerleading Coach, Brenda Basch, 9.50%
- HS Winter Asst. Cheerleading Coach, Deb Tyukodi, 6.00%
- HS Winter Asst. Cheerleading Coach (Fresh), Kelsey Stefanski, 4.00%
- HS Varsity Gymnastics Coach, Maggie Stillion, 6.00%
- HS Head Ice Hockey Coach, Rich Cinalli, 15.50%
- HS Asst. Ice Hockey Coach, Dominic Cinalli, 11.00%
- HS Asst. Ice Hockey Coach, Nickolas Asbury, 11.00%
- HS Winter Track Coach, Brenna Baughman, 4.00%
- HS Polar Knights, Michael Martin, 5.50%
- HS Head Swimming Coach, Glenn Yorkievitz, 16.00%
- HS Asst. Swimming Coach, Murphy Vance, 4.75%
- HS Asst. Swimming Coach, Dylan Paterniti-Ruscin, 11.50%
- HS Diving Coach, Andy Pohlmeyer, 11.75%
- HS Asst. Swimming Coach, Emma Toaz (Volunteer)
- HS Winter Weightlifting, Dominic Ramicone, 4.00%
- HS Head Wrestling Coach, Jason Walters, 15.50%
- HS Asst. Wrestling Coach, Jason Lara, 11.00%
- HS Asst. Wrestling Coach, (JV), Lou Icaboni, 8.00%
- HS Asst. Wrestling Coach, Jon Martin, 8.00%
- HS Asst. Wrestling Coach, Cody Walters, 8.00%
- HS Asst. Wrestling Coach, Marty Collins (Volunteer)
- HS Asst. Wrestling Coach, Paul Perrine (Volunteer)
- HS Asst. Wrestling Coach, Doug DelRosa (Volunteer)
- HS Asst. Wrestling Coach, Mike Kovach (Volunteer)
- HS Asst. Wrestling Coach, Ryan Predovic (Volunteer)

(MS Athletics)

- MS Head Boys' Basketball Coach, Connor Chesnut, 8.00%
- MS Asst. Boys' Basketball Coach, Spencer Genos, 7.00%
- MS Head Girls' Basketball Coach, Matthew Spellman, 8.75%
- MS Asst. Girls' Basketball Coach, Sandra Spellman, 7.00%
- MS Head Cheerleading Coach, Marissa Rizzo, 3.00%
- MS Head Wrestling Coach, Doug Jones, 8.00%
- MS Asst. Wrestling Coach, Rob Merhar, 7.00%

c. Classified:

i. Resignation/Retirement

Laura Bradic, RW Food Service Manager, retirement effective 1/3/2022

Amber Mattila, LV Paraprofessional, resignation effective 10/12/2021

ii. Leave of Absence

None

iii. New Assignment

Linda Mika, RW Food Service Worker, 3.0 hours per day, 5 days per week, effective 10/4/2021, Step 0, \$14.32/hr.

Valeria Ranallo, NF Food Service Worker, 4.75 hours per day, 5 days per week, effective 10/25/2021, Step 0, \$14.32/hr.

Bernie Reed, MS Custodian, 8.0 hours per day, 5 days per week, effective 11/1/2021, Step 0, \$18.22/hr.

Rebecca Sanchez, NF Paraprofessional, 3.75 hours per day, 5 days per week, effective 10/25/2021, Step 0, \$16.31/hr.

Keyshaun Smith, HS Buildings/Grounds Monitor, 5.5 hours per day, 5 days per week, effective 10/18/2021, Step 0, \$16.89/hr.

iv. Change of Assignment

Tamara Davis, from NF Food Service Manager, 5.75 hours per day to RW Food Service Manager, 7.0 hours per day, effective 1/4/2022, Step 7, \$20.68/hr.

Jessica Pawlowski, from NF Building Interventionist, 3.5 hours per day, to NF Paraprofessional, 6.0 hours per day, 5 days per week, effective 10/25/2021, Step 4, \$18.10/hr.

Avis Rutter, NF Food Service Worker, increase from 3.5 hours to 3.75 hours per day, 5 days per week, effective 10/25/2021, Step 0, \$14.32/hr.

v. Additional Assignment

Payroll/Time Management support and Auxiliary Grant Management:

Melissa Chase, \$3,000 Laura Molnar, \$3,000

vi. Substitute

Melissa Barger, Paraprofessional, Clerical Katherine Mitchell, Student Supervisor, Paraprofessional, Special Needs, Clerical Jaime Swansegar, Food Service Carolyn Victor, Food Service

vii. Temporary Assignment

Michael Jaskiewicz, LE Custodian, Classification V, Pay Grade II, Step 0, \$18.22/hr., effective10/11/2021

E. TREASURER'S RECOMMENDATIONS

1. Approve Consent Items:

Special Board Meeting Minutes - September 27, 2021 Regular Board Meeting Minutes - September 27, 2021 Financial Statements - September, 2021 Educational Focus - Forecast Review

Resolution 2021-10-25-181

Move: Judy Matlin Second: Liz McKinley Status: Passed

Yes: Tammy Strong, Chad Lahrmer, Liz McKinley, Judy Matlin, William Busse

2. Approve Adjustments to the Appropriations for the 2021-22 fiscal year

Resolution 2021-10-25-182

Move: Chad Lahrmer Second: Judy Matlin Status: Passed

Yes: Tammy Strong, Chad Lahrmer, Liz McKinley, Judy Matlin, William Busse

a. Fund 003 Permanent Improvement

3. Approve the Statement of Purpose & Budget for Student Activity Fund

Resolution 2021-10-25-183

Move: Chad Lahrmer Second: Judy Matlin Status: Passed

Yes: Tammy Strong, Chad Lahrmer, Liz McKinley, Judy Matlin, William Busse

a. Purpose & Budget for Lee Eaton Student Council

4. Approve Then and Now Certification

Resolution 2021-10-25-184

Move: Judy Matlin Second: Tammy Strong Status: Passed

Yes: Tammy Strong, Chad Lahrmer, Liz McKinley, Judy Matlin, William Busse

F. ADJOURNMENT

The next Regular meeting of the Board will be held on Monday, November 22, 2021, at 7 PM at Northfield Elementary School, 9374 Olde Eight Road, Northfield, Ohio 44067

The Board unanimously consented to adjourn the meeting at 8:47 P.M. The President declared the motion passed.

Resolution 2021-10-25-185

Move: Judy Matlin Second: Liz McKinley Status: Passed

Yes: Tammy Strong, Chad Lahrmer, Liz McKinley, Judy Matlin, William Busse

Chad M. Lahrmer, Board President Matthew A. Brown, Treasurer/CFO

Treasurer's Note: The meeting was video recorded.



District Financial Records for the Month of:

October 2021

Prepared by:

Matthew A. Brown

Treasurer

Contents:

- Monthly Operating Fund Summary Update
- Monthly Bank Reconciliation
- Monthly Investment Register
- Monthly Cash Position Report by Fund
- Monthly Revenue Status Report by Fund and Receipt Code
- Monthly Expenditure Status Report by Fund and Object
- Monthly Check Register



NORDONIA HILLS CITY SCHOOL DISTRICT Operating Fund Summary Update As of Month End October, 2021

GENERAL	FUND	RECEI	PTS:

GENERAL FOND RECEIFTS.	Estimated <u>Receipts</u>	<u>Y-T-D</u>	<u>Y-T-D %</u>	Prior <u>Y-T-D</u>	% <u>Change</u>	Prior Year Total Actual	Prior Year <u>Y-T-D %</u>
Property Tax (Real Estate & PUPP) Tangible Personal Property Tax Unrestricted State Grants-in-Aid Restricted State Grants-in-Aid Property Tax Allocation (H&R) All Other Revenues - Other Local Other Financing Sources	\$ 36,014,439 3,321,193 4,239,847 109,004 4,043,109 3,734,113 75,000	\$ 17,661,402 1,638,535 1,321,842 9,833 2,020,584 1,854,958 14,404	49.0% 49.3% 31.2% 9.0% 50.0% 49.7% 19.2%	\$ 17,473,790 1,550,973 1,448,433 9,833 2,175,036 1,000,114 112,398	1.1% 5.6% -8.7% 0.0% -7.1% 85.5% -87.2%	\$ 35,731,759 3,190,252 4,687,552 84,158 4,192,324 3,567,158 264,921	48.9% 48.6% 30.9% 11.7% 51.9% 28.0% 42.4%
TOTAL RECEIPTS	\$ 51,536,705	\$ 24,521,558	47.6%	\$ 23,770,577	3.2%	\$ 51,718,124	46.0%
GENERAL FUND EXPENDITURES:	<u>Appropriations</u>	<u>Y-T-D</u>	<u>Y-T-D %</u>	Prior <u>Y-T-D</u>	% <u>Change</u>	Prior Year <u>Total Actual</u>	Prior Year <u>Y-T-D %</u>
Personal Services (Salaries/Wages) Employees' Retire/Insurance Benefits Purchased Services Supplies & Materials Capital Outlay Other - Operational Other - Non-Operational	\$ 28,226,510 10,212,761 10,470,611 2,233,092 1,079,063 898,382 152,501	\$ 9,366,451 2,792,568 2,583,616 1,079,813 735,324 289,472	33.2% 27.3% 24.7% 48.4% 68.1% 32.2% 0.0%	\$ 9,032,846 2,833,728 3,401,977 1,298,518 778,371 350,683 62,528	3.7% -1.5% -24.1% -16.8% -5.5% -17.5% 0.0%	\$ 27,587,483 10,497,670 10,091,160 1,727,592 1,160,813 821,873 327,528	32.7% 27.0% 33.7% 75.2% 67.1% 42.7% 19.1%
TOTAL EXPENDITURES	\$ 53,272,920	\$ 16,847,244	31.6%	\$ 17,758,651	-5.1%	\$ 52,214,119	34.0%
NET INCOME (LOSS)	(1,736,215)	7,674,314		6,011,926		(495,995)	
MONTH END CASH FUND BALANC	E	\$ 22,273,854		\$ 21,107,459			
O/S ENCUMBRANCE	ES .	(7,201,080)		(6,840,507)			
UNENCUMBERED/UNRESERVED FUND BALANC	E	\$ 15,072,774		\$ 14,266,952			

Significant Variances:

Receipts - The Property Taxes category reflects the County's full 2nd half settlement. The 1.1% increase can be attributed to the 2020 tax appraisal (6 years update) coupled with New Construction brought on the tax rolls for tax year 2020. The decrease in the Unrestricted State Grants-in-Aid category is due to a reduction in Special Education Transportation when compared to prior year's funding level which began in January 2021 as a result of a change in the Ohio Administrative Code coupled with a change in how the Open Enrollment deduction is presented under the new School Funding model. The All Other Revenues category is showing a significant increase mainly contributed to: 1) Kindergarten tuition collected through October 2021 compared to minimal collection through October 2020 (COVID) and 2) Additional tax settlements and TIF payment (Summit Port Authority) received through October 2021 compared to prior year to date.

Expenditures - Salaries and wages are higher when compared to the same time last year due to a negotiated wage increase of 3% across all classifications of District employees for the 2021-22 contract year coupled with the impact of step adjustments and educational movements. Employee benefits were lower through October 2021 when compared to October 2020 due to the movement of certain staff to ESSER funding for this current school year. The District took two premium holidays in fiscal year 2021-22 in July and August which is the same amount taken in fiscal year 2020-21 (August and September). Purchased services are lower by 24.1% when compared to the prior year due to a couple reasons: 1)There was an additional payment in FY 2020-21 that related to May 2020 transportation services. This payment was delayed due to the impacts the District initially faced with the School closure mandates issued in the Spring of 2020. The normal transportation payment schedule has resumed for the start of this current school year; and 2) The Jon Peterson Scholarship deduction and Community School deduction are no longer presented on the District's monthly State Foundation settlement. This was a significant funding change as a result of the new School Funding model. The Supplies and Materials expenditure line item is reflecting a decrease of 16.8% when compared to prior year's amount due to substantial supplies inventory on hand carried over from the prior year. Consequently, the District has not purchased additional supplies to this point due to the inventory levels. The Other Operational expenditures line item is reflecting a decrease of 17.5% when compared to prior year's amount due to tax refunds provided in the prior year's final tax settlement.



Nordonia Hills City School District 2021-2022

	9	October-21
MONTH END BANK ACCOUNT BALANCES:		
OPERATING ACCOUNT - HUNTINGTON	\$	18,899,735.60
FEE ACCOUNT - HUNTINGTON	Y	286,643.12
PAYROLL ACCOUNT (ZBA) - HUNTINGTON		200,043.12
RED TREE INVESTMENTS - GENERAL		10,173,072.35
STAR OHIO - GENERAL		589,883.95
STAR ONIO - GENERAL		363,663.33
TOTAL BANK BALANCES	\$	29,949,335.02
DEPOSITS IN TRANSIT:		
CAFE DEPOSITS	\$	384.60
TOTAL DEPOSITS IN TRANSIT	Ś	384.60
	•	
OUTSTANDING CHECKS:		
OPERATING ACCOUNT - HUNTINGTON	\$	(692,862.24)
PAYROLL ACCOUNT - HUNTINGTON		(8,620.19)
TOTAL OUTSTANDING CHECKS	\$	(701,482.43)
NAICCELL ANECLIC ADULICTMENTS.		
MISCELLANEOUS ADJUSTMENTS:	\$	2 502 20
PRIOR MONTHS ADJ.	Þ	3,502.20
CURRENT MONTHS ADJ. (Medical Rounding) LIABILITY BALANCES:		(12.33)
OHIO TAX		(55,011.93)
SCHOOL TAX		(339.24)
OHIO DEF		(2,417.50)
ESERS		(29,058.40)
ESERS		(2,483.56)
RITA		(44,692.80)
AKRON TAXES		(607.65)
QTRLY TAXES		(826.37)
LIABILITIES FROM JUNE 2021		(13.92)
STRS SHORTAGE		(66,097.67)
	\$	(198,059.17)
TOTAL BOOK BALANCE		29,050,178.02
	\$	29,050,178.02
	\$	•

TREASURER REVIEWED:

Munh

11/10/2021



Nordonia Hills City School District

Monthly Investment Register

October-21

The Board of Education authorizes the Treasurer to make investments of available monies from the funds of the District in accordance with and compliance to provisions of Chapter 135 of the Ohio Revised Code, as amended from time to time.

The following list of investments are in accordance with Ohio Revised Code and summarized by investment type:

GENERAL INVESTMENTS							
Investment Type	Maturity <u>Range</u> (in Years)		<u>Cost Value</u>		<u>Market Value</u>		Monthly Interest <u>Earned</u>
Star Ohio	Daily	\$	589,883.95	\$	589,883.95	\$	38.26
Held at U.S. Bank:							
Money Market Mutual Fund	Daily		10,493.96		10,493.96		0.29
Commercial Paper	069 to 0.74		2,416,500.03		2,418,768.40		875.45
Negotiable CDs	1.92 to 5.00		3,224,492.05		3,246,823.14		2,419.21
U.S. Government Agency Debt Securities	1.98 to 5.00		3,922,609.75		3,902,370.75		-
U.S. Treasury Note	2.40 to 2.60		598,976.56		595,861.00		-
Total Held at U.S. Bank			10,173,072.35		10,174,317.25		3,294.95
TOTAL GENERAL INVESTMENTS		\$	10,762,956.30	\$	10,764,201.20	\$	3,333.21

 ${\it NOTE-Detail\ listing\ of\ the\ District\ investments\ will\ be\ provided\ upon\ request.}$

EFINANCEPLUS DATE:11/05/2021 TIME:08:31:28 SELECTION CRITERIA : ALL NORDONIA CSD OH Cash Position Report

ACCOUNTING PERIOD : 4/22

FUND	scc	DESCRIPTION BEGIN BALANCE	MTD RECEIPTS	FYTD RECEIPTS	MTD EXPENDITURES	FYTD EXPENDITURES	CURRENT FUND BALANCE	CURRENT ENCUMBRANCE	UNENCUMBERED FUND BALANCE
001		14,599,540.07	2,580,304.57	24,521,557.91	3,913,437.19	16,847,243.88	22,273,854.10	7,201,079.82	15,072,774.28
002		1,529,949.18	188,504.37	1,593,567.23	0.00	17,135.23	3,106,381.18	2,757,538.00	348,843.18
003		15,221.41	3,465,600.00	3,465,686.64	0.00	0.00	3,480,908.05	0.00	3,480,908.05
004		42,949.40	0.00	850.00	445.00	25,777.00	18,022.40	10,975.00	7,047.40
006		150,460.79	258,846.85	321,241.12	131,332.06	344,597.23	127,104.68	114,124.12	12,980.56
018		126,704.52	6,578.65	28,008.35	4,319.43	6,539.76	148,173.11	36,003.67	112,169.44
019		64,667.43	0.00	0.00	0.00	17,689.35	46,978.08	907.05	46,071.03
020		7,469.06	397.00	626.25	803.87	803.87	7,291.44	600.00	6,691.44
022		22,057.42	949.95	386.45	468.86	678.86	21,765.01	9,200.00	12,565.01
200		101,743.11	43,975.24	73,517.66	9,804.59	40,938.41	134,322.36	13,232.05	121,090.31
300		219,200.43	55,824.20	180,091.59	76,738.87	180,715.77	218,576.25	69,597.55	148,978.70
401		26,537.29	0.00	0.00	2,232.49	26,295.10	242.19	0.00	242.19
467		132,615.25	0.00	0.00	27,295.00	40,942.50	91,672.75	91,672.75	0.00
499		0.00	4,953.25	4,953.25	2,450.00	4,953.25	0.00	19,600.00	-19,600.00

EFINANCEPLUS DATE: 11/05/2021 TIME: 08:31:28 SELECTION CRITERIA : ALL

ACCOUNTING PERIOD : 4/22

FUND S	scc	DESCRIPTION BEGIN BALANCE	MTD RECEIPTS	FYTD RECEIPTS	MTD EXPENDITURES	FYTD EXPENDITURES	CURRENT FUND BALANCE	CURRENT ENCUMBRANCE	UNENCUMBERED FUND BALANCE
507		-501.16	177,475.47	372,569.92	540,347.72	912,416.48	-540,347.72	825,796.87	-1,366,144.59
516		-42,203.81	82,116.71	124,799.96	72,727.79	152,434.21	-69,838.06	675,083.77	-744,921.83
551		8,182.72	0.00	0.00	0.00	0.00	8,182.72	0.00	8,182.72
572		-3,980.19	718.00	4,919.34	22,863.96	23,589.76	-22,650.61	263,069.16	-285,719.77
590		4,443.79	26,974.93	26,974.93	6,546.53	31,878.63	-459.91	650.00	-1,109.91
599		0.00	0.00	1,916.00	0.00	1,916.00	0.00	0.00	0.00
GRAND	TOTAL	s: 17,005,056.71	6,893,219.19	30,721,666.60	4,811,813.36	18,676,545.29	29,050,178.02	12,089,129.81	16,961,048.21

NORDONIA CSD OH Cash Position Report

POWERSCHOOL DATE: 11/11/2021 TIME: 08:44:33 PAGE NUMBER: 1 NORDONIA CITY SCHOOLS REVSTA11 REVENUE STATUS REPORT

SELECTION CRITERIA: ALL ACCOUNTING PERIOD: 4/22

SORTED BY: FUND/SCC,ACCOUNT TOTALED ON: FUND/SCC PAGE BREAKS ON:

FUND/SCC-0010000 GENERAL FUND

ACCOUNT TITLE	BUDGET	PERIOD RECEIPTS	RECEIVABLES	YEAR TO DATE RECEIPTS	AVAILABLE BALANCE	YTD/ BUD
R1111 GENERAL PROPERTY TAX R1122 PUBLIC UTILITY PROP TAX R1190 OTHER LOCAL TAXES R1211 REGULAR DAY SCHOOL R1212 SUMMER SCHOOL R1219 MISC TUITION FROM PATRON R1221 REGULAR DAY SCHOOL R1223 SPECIAL EDUCATION R1410 INTEREST ON INVESTMENTS R1631 ACADEMIC ORIENTED ACTIV' R1634 MUSIC ORIENTED ACTIV' R1635 SPORT ORIENTED ACTIV'ITY R1635 SPORT ORIENTED ACTIV'ITY R1636 RENTALS R1800 CONTRIBUT-PRIVATE SOURCE R1830 CUSTOMER SERVICES R1810 FINES R1820 CONTRIBUT-PRIVATE SOURCE R1833 CUSTOMER SERVICES R1890 OTHER MISC RECEIPTS R1891 SALE OF FIXED ASSETS R1931 SALE OF FIXED ASSETS R1932 COMP. FOR LOSS OF ASSETS R1931 SCHOOL FNDTN BASIC ALLOW R3131 10% & 25% ROLLBACK R3132 HOMESTEAD EXEMPTION R3211 POVERTY BASED ASSISTANCE R3219 OTHR RSTRD GRANT AID -OH R5300 REFUND-PRIOR YR EXPENDIT	36,014,439.00 3,321,193.00 2,485,513.00 298,600.00 300,000.00 300,000.00 250,000.00 250,000.00 4,500.00 245,000.00 245,000.00 2,000.00 1,500.00 15,000.00 16,500.00 4,239,847.00 4,043,109.00 109,004.00 75,000.00 51,536,705.00	.00 .00 .00 .00 .00 .00 .00 .00 .00 .05 .00 .05 .00 .00	.00 .00 .00 .00 .00 .00 .00 .00 .00 .00	17,661,401.90 1,638,535.01 1,275,664.10 250.00 91,076.52 159,844.21 38,581.98 22,300.55 163.00 18,394.59 110,536.00 2,202.00 2,202.00 362.89 3,583.17 00 362.89 3,583.17 00 564.55 1,321,842.44 1,648,409.13 372,174.56 4,900.16 4,932.56 14,403.85 24,521,557.91	18,353,037.10 1,682,657.99 1,209,848.90 -250.00 298,600.00 -91,076.52 140,155.79 -38,581.98 42,699.45 249,837.00 -18,394.59 -110,536.00 4,500.00 113,990.26 49,575.00 -202.00 1,500.00 1,500.00 137.11 11,416.83 16,500.00 -564.55 2,918,004.56 2,394,699.87 -372,174.56 104,103.84 -4,932.56 60,596.15 27,015,147.09	49.04 49.34 51.32 .00 .00 .53.28 .00 34.31 .07 .00 .00 .53.47 .85 110.10 .00 72.58 23.89 .00 .00 31.18 40.77 .00 4.50 .00 19.21 47.58
FUND/SCC-0020000 BOND RETIREMENT R1111 GENERAL PROPERTY TAX R1122 PUBLIC UTILITY PROP TAX R1190 OTHER LOCAL TAXES R3131 10% & 25% ROLLBACK R3132 HOMESTEAD EXEMPTION TOTAL BOND RETIREMENT FUND/SCC-0029118 ATHLETIC BONDS - NOV R1111 GENERAL PROPERTY TAX R1122 PUBLIC UTILITY PROP TAX R1190 OTHER LOCAL TAXES R3131 10% & 25% ROLLBACK R3132 HOMESTEAD EXEMPTION TOTAL ATHLETIC BONDS - NOV 08	2,791,916.00 .00 .00 .00 .00 2,791,916.00 .00 .00 .00 .00 .444.425.00	.00 .00 .00 .00 137,086.92 25,531.27 162,618.19 .00 .00 .00 .00 21,822.02 4,064.16 25,886.18	.00 .00 .00 .00 .00 .00	1,156,106.70 55,539.73 440.48 137,086.92 25,558.46 1,374,732.29 184,033.30 8,841.01 70.12 21,822.02 4,068.49 218,834.94	1,635,809.30 -55,539.73 -440.48 -137,086.92 -25,558.46 1,417,183.71 260,391.70 -8,841.01 -70.12 -21,822.02 -4,068.49 225,590.06	41.41 .00 .00 .00 .00 49.24 41.41 .00 .00 .00

REVENUE STATUS REPORT

PAGE NUMBER:

REVSTA11

2

POWERSCHOOL DATE: 11/11/2021 TIME: 08:44:33 NORDONIA CITY SCHOOLS

SELECTION CRITERIA: ALL ACCOUNTING PERIOD: 4/22

SORTED BY: FUND/SCC, ACCOUNT TOTALED ON: FUND/SCC PAGE BREAKS ON:

FUND/SCC-0029119 REPAYMENT OF DEBT - HB264

ACCOUNT TITLE	BUDGET	PERIOD RECEIPTS	RECEIVABLES	YEAR TO DATE RECEIPTS	AVAILABLE BALANCE	
FUND/SCC-0029119 REPAYMENT OF DEBT - R5100 TRANSFERS-IN TOTAL REPAYMENT OF DEBT - HB2	НВ264 62,501.44 62,501.44	.00	.00	.00	62,501.44 62,501.44	.00
FUND/SCC-0030000 PERMENENT IMPROVEMEN R1190 OTHER LOCAL TAXES R1890 OTHER MISC RECEIPTS TOTAL PERMENENT IMPROVEMENT	.00 500.00 500.00	3,465,575.00 25.00 3,465,600.00	.00 .00 .00	3,465,575.00 111.64 3,465,686.64	-3,465,575.00 388.36 -3,465,186.64	22.33
FUND/SCC-0049118 OUTSIDE ATH. FAC. PR R1820 CONTRIBUT-PRIVATE SOURCE TOTAL OUTSIDE ATH. FAC. PROJE	5,000.00 5,000.00	.00	.00	850.00 850.00	4,150.00 4,150.00	
FUND/SCC-0060000 FOOD SERVICE R1512 SALES-STUD TYPE A LUNCH R1522 SALES-ADULT TYPE A LUNCH R1590 FOOD SERVICE-OTHR RECEIP R1851 VENDING MACHINES R4120 UNRSTRD GRANT AID-FED GO TOTAL FOOD SERVICE	54,037.63 6,450.00 1,500.00 25,894.90 1,132,117.47 1,220,000.00	26,056.90 1,149.35 440.00 .00 231,200.60 258,846.85	.00 .00 .00 .00 .00	63,823.49 2,458.95 440.00 .00 254,518.68 321,241.12	-9,785.86 3,991.05 1,060.00 25,894.90 877,598.79 898,758.88	38.12 29.33 .00 22.48
FUND/SCC-0189001 PSSF - LEDGEVIEW R1620 SALES R1690 OTHER EXTRACURR STUD ACT R1820 CONTRIBUT-PRIVATE SOURCE R1850 COMMISSIONS TOTAL PSSF - LEDGEVIEW	6,000.00 200.00 200.00 5,000.00 11,400.00	500.00 .00 .00 .00 .00 500.00	.00 .00 .00 .00	500.00 .00 .00 .37.45 537.45	5,500.00 200.00 200.00 4,962.55 10,862.55	.00 .00 .75
FUND/SCC-0189002 PSSF - LEE EATON R1620 SALES R1690 OTHER EXTRACURR STUD ACT R1850 COMMISSIONS TOTAL PSSF - LEE EATON	60,000.00 .00 10,000.00 70,000.00	.00 .00 11.40 11.40	.00 .00 .00	14,037.00 44.94 39.60 14,121.54	45,963.00 -44.94 9,960.40 55,878.46	.00 .40
FUND/SCC-0189004 PSSF-NORTHFIELD R1620 SALES R1850 COMMISSIONS TOTAL PSSF-NORTHFIELD	6,000.00 10,000.00 16,000.00	.00 .00 .00	.00 .00 .00	.00 .00 .00	6,000.00 10,000.00 16,000.00	.00
FUND/SCC-0189005 PSSF-RUSHWOOD R1620 SALES R1690 OTHER EXTRACURR STUD ACT R1820 CONTRIBUT-PRIVATE SOURCE R1850 COMMISSIONS TOTAL PSSF-RUSHWOOD	5,000.00 1,000.00 500.00 5,000.00 11,500.00	.00 .00 .00 10.28 10.28	.00 .00 .00 .00	.00 .00 .00 20.75 20.75	5,000.00 1,000.00 500.00 4,979.25 11,479.25	.00

POWERSCHOOL DATE: 11/11/2021 TIME: 08:44:33 NORDONIA CITY SCHOOLS REVENUE STATUS REPORT

PAGE NUMBER:

REVSTA11

3

SELECTION CRITERIA: ALL ACCOUNTING PERIOD: 4/22

SORTED BY: FUND/SCC,ACCOUNT TOTALED ON: FUND/SCC PAGE BREAKS ON:

FUND/SCC-0189005 PSSF-RUSHWOOD

ACCOUNT TITLE	BUDGET	PERIOD RECEIPTS	RECEIVABLES	YEAR TO DATE RECEIPTS	AVAILABLE BALANCE	YTD/ BUD
FUND/SCC-0189006 PSSF-MIDDLE SCHOOL R1620 SALES R1690 OTHER EXTRACURR STUD ACT R1850 COMMISSIONS TOTAL PSSF-MIDDLE SCHOOL	20,000.00 .00 3,000.00 23,000.00	.00 4,293.00 .00 4,293.00	.00 .00 .00	.00 5,701.00 81.70 5,782.70	20,000.00 -5,701.00 2,918.30 17,217.30	.00 .00 2.72 25.14
FUND/SCC-0189009 TRIP GIFT CARD ACTIVITY R1690 OTHER EXTRACURR STUD ACT TOTAL TRIP GIFT CARD ACTIVITY	.00	.00	.00	-1,934.48 -1,934.48	1,934.48 1,934.48	.00
FUND/SCC-0189605 MS Y2Y R1820 CONTRIBUT-PRIVATE SOURCE TOTAL MS Y2Y	200.00 200.00	.00	.00	.00	200.00 200.00	.00
FUND/SCC-0189707 PSSF - HIGH SCHOOL R1620 SALES R1690 OTHER EXTRACURR STUD ACT R1820 CONTRIBUT-PRIVATE SOURCE R1850 COMMISSIONS TOTAL PSSF - HIGH SCHOOL	4,000.00 4,000.00 10,000.00 1,000.00 19,000.00	269.00 1,140.00 .00 274.97 1,683.97	.00 .00 .00 .00	269.00 8,760.00 .00 371.39 9,400.39	3,731.00 -4,760.00 10,000.00 628.61 9,599.61	6.73 219.00 .00 37.14 49.48
FUND/SCC-0189720 HS OLYMPIAD R1690 OTHER EXTRACURR STUD ACT TOTAL HS OLYMPIAD	525.00 525.00	80.00 80.00	.00	80.00 80.00	445.00 445.00	15.24 15.24
FUND/SCC-0199200 FOUND & BD MATCHING GRAN R1820 CONTRIBUT-PRIVATE SOURCE TOTAL FOUND & BD MATCHING GRA	75,000.00 75,000.00	.00	.00	.00	75,000.00 75,000.00	.00
FUND/SCC-0209601 MS BOOKSTORE SALES R1790 OTHR CLASSRM MATERIAL/FE TOTAL MS BOOKSTORE SALES	200.00 200.00	.00	.00	.00	200.00 200.00	.00
FUND/SCC-0209701 HS BOOKSTORE SALES R1720 SALE OF WORKBOOKS TOTAL HS BOOKSTORE SALES	3,050.00 3,050.00	397.00 397.00	.00	626.25 626.25	2,423.75 2,423.75	20.53 20.53
FUND/SCC-0229020 UNCLAIMED CHECKS FY20 R1890 OTHER MISC RECEIPTS TOTAL UNCLAIMED CHECKS FY20	.00	140.00 140.00	.00	140.00 140.00	-140.00 -140.00	.00
FUND/SCC-0229021 UNCLAIMED CHECKS FY21 R1890 OTHER MISC RECEIPTS TOTAL UNCLAIMED CHECKS FY21	.00	.00	.00	-563.50 -563.50	563.50 563.50	.00

POWERSCHOOL DATE: 11/11/2021 TIME: 08:44:33

REVENUE STATUS REPORT

NORDONIA CITY SCHOOLS

PAGE NUMBER:

REVSTA11

SELECTION CRITERIA: ALL ACCOUNTING PERIOD: 4/22

SORTED BY: FUND/SCC,ACCOUNT TOTALED ON: FUND/SCC PAGE BREAKS ON:

FUND/SCC-0229021 UNCLAIMED CHECKS FY21

ACCOUNT TITLE	BUDGET	PERIOD RECEIPTS	RECEIVABLES	YEAR TO DATE RECEIPTS	AVAILABLE BALANCE	YTD/ BUD
FUND/SCC-0229723 HS ATH TOURNAMENT ACCOUN R1615 SPORT ORIENTED ACTIVITIE TOTAL HS ATH TOURNAMENT ACCOU	T 30,000.00 30,000.00	809.95 809.95	.00	809.95 809.95	29,190.05 29,190.05	2.70 2.70
FUND/SCC-2009002 LE STUDENT COUNCIL R1616 PUBLIC SERVICE ACTIVITY TOTAL LE STUDENT COUNCIL	12,000.00 12,000.00	.00	.00	.00	12,000.00 12,000.00	.00
FUND/SCC-2009005 RW STUDENT COUNCIL R1890 OTHER MISC RECEIPTS TOTAL RW STUDENT COUNCIL	.00	17.84 17.84	.00	17.84 17.84	-17.84 -17.84	.00
FUND/SCC-2009006 MS STUDENT COUNCIL R1616 PUBLIC SERVICE ACTIVITY TOTAL MS STUDENT COUNCIL	4,000.00 4,000.00	.00	.00	.00	4,000.00 4,000.00	.00
FUND/SCC-2009009 HS ART CLUB/ARTSPACE R1690 OTHER EXTRACURR STUD ACT TOTAL HS ART CLUB/ARTSPACE	2,865.00 2,865.00	.00	.00	.00	2,865.00 2,865.00	.00
FUND/SCC-2009010 VARSITY CLUB R1690 OTHER EXTRACURR STUD ACT TOTAL VARSITY CLUB	600.00 600.00	200.00 200.00	.00	200.00 200.00	400.00 400.00	33.33 33.33
FUND/SCC-2009012 HS STUDENT COUNCIL R1626 PUBLIC SERVICE ACTIVITY R1820 CONTRIBUT-PRIVATE SOURCE TOTAL HS STUDENT COUNCIL	20,000.00 1,700.00 21,700.00	16,928.00 .00 16,928.00	.00 .00 .00	16,928.00 .00 16,928.00	3,072.00 1,700.00 4,772.00	84.64 .00 78.01
FUND/SCC-2009013 NATIONAL HONOR SOCIETY R1626 PUBLIC SERVICE ACTIVITY R1630 DUES AND FEES TOTAL NATIONAL HONOR SOCIETY	3,000.00 1,500.00 4,500.00	-200.00 .00 -200.00	.00 .00 .00	-200.00 .00 -200.00	3,200.00 1,500.00 4,700.00	-6.67 .00 -4.44
FUND/SCC-2009014 WORK STUDY CLUB R1623 OCCUPATION ORIENTED ACTI TOTAL WORK STUDY CLUB	2,850.00 2,850.00	276.00 276.00	.00	525.00 525.00	2,325.00 2,325.00	18.42 18.42
FUND/SCC-2009016 MS MEDIA R1626 PUBLIC SERVICE ACTIVITY TOTAL MS MEDIA	300.00 300.00	.00	.00	.00	300.00 300.00	.00
FUND/SCC-2009017 MS YEARBOOK R1626 PUBLIC SERVICE ACTIVITY	1,000.00	.00	.00	.00	1,000.00	.00

POWERSCHOOL DATE: 11/11/2021 TIME: 08:44:33

NORDONIA CITY SCHOOLS

REVENUE STATUS REPORT

PAGE NUMBER:

REVSTA11

5

SELECTION CRITERIA: ALL ACCOUNTING PERIOD: 4/22

SORTED BY: FUND/SCC,ACCOUNT TOTALED ON: FUND/SCC PAGE BREAKS ON:

FUND/SCC-2009017 MS YEARBOOK

ACCOUNT TITLE	BUDGET	PERIOD RECEIPTS	RECEIVABLES	YEAR TO DATE RECEIPTS	AVAILABLE BALANCE	YTD/ BUD
TOTAL MS YEARBOOK	1,000.00	.00	.00	.00	1,000.00	.00
FUND/SCC-2009025 DRAMATICS R1610 ADMISSIONS R1620 SALES TOTAL DRAMATICS	23,000.00 27,250.00 50,250.00	.00 90.00 90.00	.00 .00 .00	.00 5,640.00 5,640.00	23,000.00 21,610.00 44,610.00	.00 20.70 11.22
FUND/SCC-2009026 MS DRAMA/PLAY R1620 SALES TOTAL MS DRAMA/PLAY	5,800.00 5,800.00	.00	.00	.00	5,800.00 5,800.00	.00
FUND/SCC-2009121 CLASS OF 2020 R5300 REFUND-PRIOR YR EXPENDIT TOTAL CLASS OF 2020	-70,453.42 -70,453.42	.00	.00	.00	-70,453.42 -70,453.42	.00
FUND/SCC-2009122 CLASS OF 2021 R1630 DUES AND FEES TOTAL CLASS OF 2021	5,700.00 5,700.00	.00	.00	.00	5,700.00 5,700.00	.00
FUND/SCC-2009123 CLASS OF 2022 R1620 SALES R1630 DUES AND FEES R1820 CONTRIBUT-PRIVATE SOURCE R5100 TRANSFERS-IN TOTAL CLASS OF 2022	63,000.00 .00 12,000.00 11,688.42 86,688.42	2,764.00 .00 .00 .00 .00 2,764.00	.00 .00 .00 .00	5,744.00 45.00 .00 11,688.42 17,477.42	57,256.00 -45.00 12,000.00 .00 69,211.00	9.12 .00 .00 100.00 20.16
FUND/SCC-2009124 CLASS OF 2023 R1620 SALES TOTAL CLASS OF 2023	7,600.00 7,600.00	.00	.00	520.00 520.00	7,080.00 7,080.00	6.84 6.84
FUND/SCC-2009125 CLASS OF 2024 R1620 SALES R1820 CONTRIBUT-PRIVATE SOURCE TOTAL CLASS OF 2024	6,000.00 500.00 6,500.00	70.00 .00 70.00	.00 .00 .00	810.00 .00 810.00	5,190.00 500.00 5,690.00	13.50 .00 12.46
FUND/SCC-2009126 CLASS OF 2025 R1620 SALES TOTAL CLASS OF 2025	2,200.00 2,200.00	.00	.00	1,730.00 1,730.00	470.00 470.00	78.64 78.64
FUND/SCC-2009616 SPECIAL TRUST-MS TEACHER R1620 SALES TOTAL SPECIAL TRUST-MS TEACHE	300.00 300.00	.00	.00	.00	300.00 300.00	.00
FUND/SCC-2009712 HS INDEPEND. LIVING CLAS R1620 SALES	s .00	176.00	.00	176.00	-176.00	.00

REVENUE STATUS REPORT

PAGE NUMBER:

REVSTA11

6

POWERSCHOOL DATE: 11/11/2021 TIME: 08:44:33 NORDONIA CITY SCHOOLS

SELECTION CRITERIA: ALL ACCOUNTING PERIOD: 4/22

SORTED BY: FUND/SCC,ACCOUNT TOTALED ON: FUND/SCC PAGE BREAKS ON:

FUND/SCC-2009712 HS INDEPEND. LIVING CLASS

ACCOUNT TITLE	BUDGET	PERIOD RECEIPTS	RECEIVABLES	YEAR TO DATE RECEIPTS	AVAILABLE BALANCE	YTD/ BUD
R1820 CONTRIBUT-PRIVATE SOURCE TOTAL HS INDEPEND. LIVING CLA	1,700.00 1,700.00	.00 176.00	.00	.00 176.00	1,700.00 1,524.00	.00 10.35
FUND/SCC-2009719 GIRLS WHO CODE-COMP. R1820 CONTRIBUT-PRIVATE SOURCE TOTAL GIRLS WHO CODE-COMP. CL	CLUB 225.00 225.00	.00	.00	.00	225.00 225.00	.00
FUND/SCC-2009746 HS MEDIA PRODUCTION R1626 PUBLIC SERVICE ACTIVITY TOTAL HS MEDIA PRODUCTION	800.00 800.00	.00	.00	.00	800.00 800.00	.00
FUND/SCC-2009749 ENTREPRENEURIAL CLASS R1626 PUBLIC SERVICE ACTIVITY TOTAL ENTREPRENEURIAL CLASS/H	5/HSA 14,500.00 14,500.00	70.00 70.00	.00	70.00 70.00	14,430.00 14,430.00	. 48 . 48
FUND/SCC-2009750 MOCK TRIAL/HS R1631 ACADEMIC ORIENTED ACTIV TOTAL MOCK TRIAL/HS	400.00 400.00	1,160.00 1,160.00	.00	1,240.00 1,240.00	-840.00 -840.00	310.00 310.00
FUND/SCC-2009751 7TH GRADE FIELD TRIP R1620 SALES TOTAL 7TH GRADE FIELD TRIP	20,000.00	.00	.00	.00	20,000.00	.00
FUND/SCC-2009752 8TH GRADE FIELD TRIP R1620 SALES TOTAL 8TH GRADE FIELD TRIP	142,000.00 142,000.00	22,423.40 22,423.40	.00	28,383.40 28,383.40	113,616.60 113,616.60	19.99 19.99
FUND/SCC-3009003 MS BAND FUNDRAISER R1620 SALES TOTAL MS BAND FUNDRAISER	2,000.00 2,000.00	.00	.00	1,054.50 1,054.50	945.50 945.50	52.73 52.73
FUND/SCC-3009006 MS ATHLETICS R1690 OTHER EXTRACURR STUD ACT TOTAL MS ATHLETICS	50,000.00 50,000.00	.00	.00	2,980.00 2,980.00	47,020.00 47,020.00	5.96 5.96
FUND/SCC-3009007 HS ATHLETICS R1690 OTHER EXTRACURR STUD ACT R5100 TRANSFERS-IN R5300 REFUND-PRIOR YR EXPENDIT TOTAL HS ATHLETICS	197,000.00 .00 -175,000.00 22,000.00	29,183.00 .00 .00 29,183.00	.00 .00 .00	84,650.48 42.45 .00 84,692.93	112,349.52 -42.45 -175,000.00 -62,692.93	42.97 .00 .00 384.97
FUND/SCC-3009602 MS ATHLETIC FUNDRAISE R1690 OTHER EXTRACURR STUD ACT TOTAL MS ATHLETIC FUNDRAISERS	4,500.00 4,500.00	.00	.00	.00	4,500.00 4,500.00	.00

PAGE NUMBER: 7 NORDONIA CITY SCHOOLS REVSTA11

SELECTION CRITERIA: ALL ACCOUNTING PERIOD: 4/22

SORTED BY: FUND/SCC, ACCOUNT TOTALED ON: FUND/SCC

PAGE BREAKS ON:

FUND/SCC-3009604 MS CROSS-COUNTRY

ACCOUNT TITLE	BUDGET	PERIOD RECEIPTS	RECEIVABLES	YEAR TO DATE RECEIPTS	AVAILABLE BALANCE	YTD/ BUD
FUND/SCC-3009604 MS CROSS-COUNTRY R1690 OTHER EXTRACURR STUD ACT TOTAL MS CROSS-COUNTRY	12,000.00 12,000.00	.00	.00	8,864.29 8,864.29	3,135.71 3,135.71	73.87 73.87
FUND/SCC-3009605 MS TRACK R1690 OTHER EXTRACURR STUD ACT TOTAL MS TRACK	5,000.00 5,000.00	.00	.00	.00	5,000.00 5,000.00	.00
FUND/SCC-3009610 MS CHEERLEADERS - ADDTL R1690 OTHER EXTRACURR STUD ACT TOTAL MS CHEERLEADERS - ADDTL	.00	.00	.00	4,634.30 4,634.30	-4,634.30 -4,634.30	.00
FUND/SCC-3009701 HS BASEBALL-ADD'L R1690 OTHER EXTRACURR STUD ACT TOTAL HS BASEBALL-ADD'L	25,000.00 25,000.00	.00	.00	5,455.00 5,455.00	19,545.00 19,545.00	21.82 21.82
FUND/SCC-3009702 HS BOYS BBALL-ADD'L R1690 OTHER EXTRACURR STUD ACT TOTAL HS BOYS BBALL-ADD'L	14,000.00 14,000.00	.00	.00	.00	14,000.00 14,000.00	.00
FUND/SCC-3009703 HS GIRLS SOCCER-ADD'L R1690 OTHER EXTRACURR STUD ACT TOTAL HS GIRLS SOCCER-ADD'L	10,000.00 10,000.00	.00	.00	3,604.35 3,604.35	6,395.65 6,395.65	36.04 36.04
FUND/SCC-3009704 HS BOYS SOCCER-ADD'L R1690 OTHER EXTRACURR STUD ACT TOTAL HS BOYS SOCCER-ADD'L	10,000.00 10,000.00	870.00 870.00	.00	4,738.02 4,738.02	5,261.98 5,261.98	47.38 47.38
FUND/SCC-3009705 HS FOOTBALL-ADD'L R1690 OTHER EXTRACURR STUD ACT TOTAL HS FOOTBALL-ADD'L	25,000.00 25,000.00	.00	.00	2,840.00 2,840.00	22,160.00 22,160.00	11.36 11.36
FUND/SCC-3009706 HS CROSS COUNTRY-ADD'L R1690 OTHER EXTRACURR STUD ACT TOTAL HS CROSS COUNTRY-ADD'L	7,000.00 7,000.00	910.00 910.00	.00	8,776.00 8,776.00	-1,776.00 -1,776.00	125.37 125.37
FUND/SCC-3009708 HS BOYS TENNIS-ADD'L R1690 OTHER EXTRACURR STUD ACT TOTAL HS BOYS TENNIS-ADD'L	2,000.00 2,000.00	.00	.00	.00	2,000.00 2,000.00	.00
FUND/SCC-3009709 HS BOYS TRACK-ADD'L R1690 OTHER EXTRACURR STUD ACT TOTAL HS BOYS TRACK-ADD'L	30,000.00 30,000.00	30.00 30.00	.00	100.00 100.00	29,900.00 29,900.00	.33
FUND/SCC-3009710 HS WRESTLING-ADD'L						

POWERSCHOOL DATE: 11/11/2021 TIME: 08:44:33

NORDONIA CITY SCHOOLS REVENUE STATUS REPORT

PAGE NUMBER:

REVSTA11

8

SELECTION CRITERIA: ALL ACCOUNTING PERIOD: 4/22

SORTED BY: FUND/SCC,ACCOUNT TOTALED ON: FUND/SCC PAGE BREAKS ON:

FUND/SCC-3009710 HS WRESTLING-ADD'L

ACCOUNT TITLE	BUDGET	PERIOD RECEIPTS	RECEIVABLES	YEAR TO DATE RECEIPTS	AVAILABLE BALANCE	YTD/ BUD
R1690 OTHER EXTRACURR STUD ACT TOTAL HS WRESTLING-ADD'L	25,000.00 25,000.00	.00	.00 .00	14,695.00 14,695.00	10,305.00 10,305.00	58.78 58.78
FUND/SCC-3009711 HS GIRLS BBALL-ADD'L R1690 OTHER EXTRACURR STUD ACT TOTAL HS GIRLS BBALL-ADD'L	5,000.00 5,000.00	.00	.00	.00	5,000.00 5,000.00	.00
FUND/SCC-3009712 HS SOFTBALL-ADD'L R1690 OTHER EXTRACURR STUD ACT TOTAL HS SOFTBALL-ADD'L	15,000.00 15,000.00	.00	.00	3,040.00 3,040.00	11,960.00 11,960.00	20.27 20.27
FUND/SCC-3009713 HS VOLLEYBALL-ADD'L R1690 OTHER EXTRACURR STUD ACT TOTAL HS VOLLEYBALL-ADD'L	7,000.00 7,000.00	11,228.30 11,228.30	.00	11,728.30 11,728.30	-4,728.30 -4,728.30	167.55 167.55
FUND/SCC-3009714 HS GIRLS TENNIS-ADD'L R1690 OTHER EXTRACURR STUD ACT TOTAL HS GIRLS TENNIS-ADD'L	2,000.00 2,000.00	.00	.00	.00	2,000.00 2,000.00	.00
FUND/SCC-3009716 HS CHEERLEADERS-ADD'L R1690 OTHER EXTRACURR STUD ACT TOTAL HS CHEERLEADERS-ADD'L	15,000.00 15,000.00	9,592.90 9,592.90	.00	18,354.90 18,354.90	-3,354.90 -3,354.90	122.37 122.37
FUND/SCC-3009718 HS GOLF-ADD'L R1690 OTHER EXTRACURR STUD ACT TOTAL HS GOLF-ADD'L	3,000.00 3,000.00	.00	.00	.00	3,000.00 3,000.00	.00
FUND/SCC-3009719 SWIMMING ADD'L R1690 OTHER EXTRACURR STUD ACT TOTAL SWIMMING ADD'L	10,000.00 10,000.00	.00	.00	.00	10,000.00	.00
FUND/SCC-3009720 HS - GIRLS GOLF ADD'L R1690 OTHER EXTRACURR STUD ACT TOTAL HS - GIRLS GOLF ADD'L	4,000.00 4,000.00	.00	.00	.00	4,000.00 4,000.00	.00
FUND/SCC-3009721 BOWLING - ADDITIONAL R1690 OTHER EXTRACURR STUD ACT TOTAL BOWLING - ADDITIONAL	2,500.00 2,500.00	.00	.00	.00	2,500.00 2,500.00	.00
FUND/SCC-3009722 ICE HOCKEY - ADDITIONAL R1690 OTHER EXTRACURR STUD ACT TOTAL ICE HOCKEY - ADDITIONAL	20,000.00 20,000.00	.00	.00	.00	20,000.00 20,000.00	.00
FUND/SCC-3009745 HS YEARBOOK R1626 PUBLIC SERVICE ACTIVITY	21,201.00	4,000.00	.00	4,434.00	16,767.00	20.91

POWERSCHOOL DATE: 11/11/2021 TIME: 08:44:33

NORDONIA CITY SCHOOLS REVENUE STATUS REPORT

PAGE NUMBER:

REVSTA11

9

SELECTION CRITERIA: ALL ACCOUNTING PERIOD: 4/22

SORTED BY: FUND/SCC,ACCOUNT TOTALED ON: FUND/SCC PAGE BREAKS ON:

FUND/SCC-3009745 HS YEARBOOK

ACCOUNT TITLE	BUDGET	PERIOD RECEIPTS	RECEIVABLES	YEAR TO DATE RECEIPTS	AVAILABLE BALANCE	YTD/ BUD
TOTAL HS YEARBOOK	21,201.00	4,000.00	.00	4,434.00	16,767.00	20.91
FUND/SCC-3009751 HS Y2Y R1620 SALES R1630 DUES AND FEES R1690 OTHER EXTRACURR STUD ACT R1820 CONTRIBUT-PRIVATE SOURCE TOTAL HS Y2Y	11,800.00 8,000.00 1,000.00 5,000.00 25,800.00	.00 .00 .00 .00	.00 .00 .00 .00	.00 .00 .00 .00	11,800.00 8,000.00 1,000.00 5,000.00 25,800.00	.00 .00 .00 .00
FUND/SCC-3009752 PEP CLUB R1626 PUBLIC SERVICE ACTIVITY TOTAL PEP CLUB	500.00 500.00	.00	.00	.00	500.00 500.00	.00
FUND/SCC-3009753 HS SPANISH CLUB R1810 RENTALS TOTAL HS SPANISH CLUB	200.00 200.00	10.00 10.00	.00	100.00 100.00	100.00 100.00	50.00 50.00
FUND/SCC-3009754 G.I.R.L.S. CLUB/MS R1620 SALES TOTAL G.I.R.L.S. CLUB/MS	6,600.00 6,600.00	.00	.00	.00	6,600.00 6,600.00	.00
FUND/SCC-3009755 MS INTERACT CLUB R1820 CONTRIBUT-PRIVATE SOURCE TOTAL MS INTERACT CLUB	5,200.00 5,200.00	.00	.00	.00	5,200.00 5,200.00	.00
FUND/SCC-4019220 ST. BARNABAS FY19-20 R3220 RSTRD GRANT AID INTERM TOTAL ST. BARNABAS FY19-20	1,000.00 1,000.00	.00	.00	.00	1,000.00 1,000.00	.00
FUND/SCC-4999922 FY22 PARENT MENTOR GI R3220 RSTRD GRANT AID INTERM TOTAL FY22 PARENT MENTOR GRAN	RANT 25,000.00 25,000.00	4,953.25 4,953.25	.00	4,953.25 4,953.25	20,046.75 20,046.75	19.81 19.81
FUND/SCC-5079822 ESSER III ARP R4220 RSTRD GRANT AID-FED GOV TOTAL ESSER III ARP	2,213,077.80 2,213,077.80	167,806.98 167,806.98	.00	167,806.98 167,806.98	2,045,270.82 2,045,270.82	7.58 7.58
FUND/SCC-5079921 ESSER I CARES ACT R4220 RSTRD GRANT AID-FED GOV TOTAL ESSER I CARES ACT	71,426.85 71,426.85	.00	.00	22,160.44 22,160.44	49,266.41 49,266.41	31.03 31.03
FUND/SCC-5079922 ESSER II CARES ACT R4220 RSTRD GRANT AID-FED GOV TOTAL ESSER II CARES ACT	984,704.76 984,704.76	9,668.49 9,668.49	.00	182,602.50 182,602.50	802,102.26 802,102.26	18.54 18.54

POWERSCHOOL DATE: 11/11/2021 TIME: 08:44:33 NORDONIA CITY SCHOOLS REVENUE STATUS REPORT

SELECTION CRITERIA: ALL ACCOUNTING PERIOD: 4/22

SORTED BY: FUND/SCC,ACCOUNT TOTALED ON: FUND/SCC PAGE BREAKS ON:

FUND/SCC-5169821 FY 21 IDEA-B PARENT MNTR

ACCOUNT TITLE	BUDGET	PERIOD RECEIPTS	RECEIVABLES	YEAR TO DATE RECEIPTS	AVAILABLE BALANCE	YTD/ BUD
FUND/SCC-5169821 FY 21 IDEA-B PARENT MN R4220 RSTRD GRANT AID-FED GOV TOTAL FY 21 IDEA-B PARENT MNT	NTR 1,979.13 1,979.13	.00	.00	1,979.13 1,979.13	.00	100.00 100.00
FUND/SCC-5169822 FY 22 IDEA-B ARP R4220 RSTRD GRANT AID-FED GOV TOTAL FY 22 IDEA-B ARP	191,494.45 191,494.45	.00	.00	.00	191,494.45 191,494.45	.00
FUND/SCC-5169921 FY21 IDEA-B SPEC ED R4220 RSTRD GRANT AID-FED GOV TOTAL FY21 IDEA-B SPEC ED	69,204.65 69,204.65	28,500.53 28,500.53	.00	69,204.65 69,204.65	.00	100.00 100.00
FUND/SCC-5169922 FY22 IDEA-B SPEC ED R4220 RSTRD GRANT AID-FED GOV TOTAL FY22 IDEA-B SPEC ED	962,321.77 962,321.77	53,616.18 53,616.18	.00	53,616.18 53,616.18	908,705.59 908,705.59	5.57 5.57
FUND/SCC-5519922 FY 22 TITLE III R4220 RSTRD GRANT AID-FED GOV TOTAL FY 22 TITLE III	7,000.00 7,000.00	.00	.00	.00	7,000.00 7,000.00	.00
FUND/SCC-5729821 FY21 TITLE I-EOEC R4220 RSTRD GRANT AID-FED GOV TOTAL FY21 TITLE I-EOEC	-184.46 -184.46	.00	.00	.00	-184.46 -184.46	.00
FUND/SCC-5729921 FY21 TITLE I R4220 RSTRD GRANT AID-FED GOV TOTAL FY21 TITLE I	4,919.34 4,919.34	718.00 718.00	.00	4,919.34 4,919.34	.00	100.00 100.00
FUND/SCC-5729922 FY22 TITLE I R4220 RSTRD GRANT AID-FED GOV TOTAL FY22 TITLE I	311,994.12 311,994.12	.00	.00	.00	311,994.12 311,994.12	.00
FUND/SCC-5849922 FY22 TITLE IV R4220 RSTRD GRANT AID-FED GOV TOTAL FY22 TITLE IV	21,965.42 21,965.42	.00	.00	.00	21,965.42 21,965.42	.00
FUND/SCC-5879822 FY22 IDEA ECSE ARP R4220 RSTRD GRANT AID-FED GOV TOTAL FY22 IDEA ECSE ARP	14,176.63 14,176.63	.00	.00	.00	14,176.63 14,176.63	.00
FUND/SCC-5879922 FY22 IDEA ECSE R4220 RSTRD GRANT AID-FED GOV TOTAL FY22 IDEA ECSE	15,823.37 15,823.37	.00	.00	.00	15,823.37 15,823.37	.00
FUND/SCC-5909822 FY22 TITLE IIA DIVERSI	[FY					

PAGE NUMBER: 10

REVSTA11

FUND/SCC-5909822 FY22 TITLE IIA DIVERSIFY

POWERSCHOOL DATE: 11/11/2021 TIME: 08:44:33

REVENUE STATUS REPORT

NORDONIA CITY SCHOOLS

PAGE NUMBER: 11

REVSTA11

SELECTION CRITERIA: ALL ACCOUNTING PERIOD: 4/22

SORTED BY: FUND/SCC,ACCOUNT TOTALED ON: FUND/SCC PAGE BREAKS ON:

FUND/SCC-5909822 FY22 TITLE IIA DIVERSIFY

ACCOUNT TITLE	BUDGET	PERIOD RECEIPTS	RECEIVABLES	YEAR TO DATE RECEIPTS	AVAILABLE BALANCE	YTD/ BUD
R4220 RSTRD GRANT AID-FED GOV TOTAL FY22 TITLE IIA DIVERSIF	40,000.00 40,000.00	.00	.00 .00	.00	40,000.00 40,000.00	.00
FUND/SCC-5909921 FY21 TITLE IIA R4220 RSTRD GRANT AID-FED GOV TOTAL FY21 TITLE IIA	16,161.10 16,161.10	16,161.10 16,161.10	.00	16,161.10 16,161.10	.00	100.00 100.00
FUND/SCC-5909922 FY22 TITLE IIA R4220 RSTRD GRANT AID-FED GOV TOTAL FY22 TITLE IIA	94,638.90 94,638.90	10,813.83 10,813.83	.00	10,813.83 10,813.83	83,825.07 83,825.07	11.43 11.43
FUND/SCC-5999921 FY21 TITLE IV R4220 RSTRD GRANT AID-FED GOV TOTAL FY21 TITLE IV	1,916.00 1,916.00	.00	.00	1,916.00 1,916.00	.00	100.00 100.00
TOTAL REPORT	62,080,068.27	6,893,219.19	.00	30,721,666.60	31,358,401.67	49.49

POWERSCHOOL DATE: 11/11/2021 TIME: 08:38:36 PAGE NUMBER: 1 NORDONIA CITY SCHOOLS EXPSTA11 EXPENDITURE STATUS REPORT

SELECTION CRITERIA: ALL ACCOUNTING PERIOD: 4/22

SORTED BY: FUND/SCC,1ST SUBTOTAL TOTALED ON: FUND/SCC PAGE BREAKS ON:

1ST SUBTOTA 100 200 400 500 600 800 900	TITLE PERSONAL SERVICES EMPLOYEE RETIREMNT PURCHASED SERVICES SUPPLIES AND MATERI CAPITAL OUTLAY OTHER OBJECTS OTHER USES OF FUNDS GENERAL FUND	BUDGET 28,226,509.57 10,212,761.56 11,418,953.73 2,349,524.82 1,192,482.55 899,979.96 152,501.42 54,452,713.61	PERIOD EXPENDITURES 2,353,076.22 978,445.78 358,134.58 121,177.33 94,826.30 7,776.98 .00 3,913,437.19	ENCUMBRANCES OUTSTANDING .00 9,311.15 6,645,947.31 435,989.71 52,675.59 57,156.06 .00 7,201,079.82	YEAR TO DATE EXP 9,366,450.62 2,792,568.48 2,583,616.22 1,079,812.40 735,323.98 289,472.18 .00 16,847,243.88	AVAILABLE BALANCE 18,860,058.95 7,410,881.93 2,189,390.20 833,722.71 404,482.98 553,351.72 152,501.42 30,404,389.91	YTD/ BUD 33.18 27.44 80.83 64.52 66.08 38.52 .00 44.16
800	0000 BOND RETIREMENT OTHER OBJECTS BOND RETIREMENT	2,740,118.50 2,740,118.50	.00	2,333,360.00 2,333,360.00	14,782.15 14,782.15	391,976.35 391,976.35	85.69 85.69
800	9118 ATHLETIC BONDS - NOV OTHER OBJECTS ATHLETIC BONDS - NOV 08	V 08 432,178.00 432,178.00	.00	424,178.00 424,178.00	2,353.08 2,353.08	5,646.92 5,646.92	98.69 98.69
800	9119 REPAYMENT OF DEBT - OTHER OBJECTS REPAYMENT OF DEBT - HB2	HB264 62,501.42 62,501.42	.00	.00	.00	62,501.42 62,501.42	.00
800	0000 PERMENENT IMPROVEMEN OTHER OBJECTS PERMENENT IMPROVEMENT	NT 350,000.00 350,000.00	.00	.00	.00	350,000.00 350,000.00	.00
500 600	9118 OUTSIDE ATH. FAC. PI SUPPLIES AND MATERI CAPITAL OUTLAY OUTSIDE ATH. FAC. PROJE	1,097.40 35,004.60 36,102.00	445.00 .00 445.00	.00 10,975.00 10,975.00	825.00 24,952.00 25,777.00	272.40 -922.40 -650.00	75.18 102.64 101.80
500 ´	9120 NAMING RIGHTS/SPONSO SUPPLIES AND MATERI NAMING RIGHTS/SPONSORSH	7,697.40 7,697.40	.00	.00	.00	7,697.40 7,697.40	.00
100 200 400 500 600 800	0000 FOOD SERVICE PERSONAL SERVICES EMPLOYEE RETIREMNT PURCHASED SERVICES SUPPLIES AND MATERI CAPITAL OUTLAY OTHER OBJECTS FOOD SERVICE	469,600.00 234,635.89 41,000.00 560,000.00 51,858.73 11,000.00 1,368,094.62	42,954.94 21,181.38 580.11 48,394.44 18,221.19 .00 131,332.06	.00 .00 3,207.89 110,916.23 .00 .00 114,124.12	162,678.41 58,313.55 2,555.16 102,498.93 18,551.18 .00 344,597.23	306,921.59 176,322.34 35,236.95 346,584.84 33,307.55 11,000.00 909,373.27	34.64 24.85 14.06 38.11 35.77 .00 33.53
FUND/SCC-0189 400 500	9001 PSSF - LEDGEVIEW PURCHASED SERVICES SUPPLIES AND MATERI	3,000.00 7,000.00	.00 191.73	.00 974.24	.00 324.76	3,000.00 5,701.00	.00 18.56

EXPENDITURE STATUS REPORT

POWERSCHOOL DATE: 11/11/2021 TIME: 08:38:36 PAGE NUMBER: 2 NORDONIA CITY SCHOOLS EXPSTA11

SELECTION CRITERIA: ALL ACCOUNTING PERIOD: 4/22

SORTED BY: FUND/SCC,1ST SUBTOTAL TOTALED ON: FUND/SCC PAGE BREAKS ON:

FUND/SCC-0189001 PSSF - LEDGEVIEW

1ST SUBTOTA TITLE 600 CAPITAL OUTLAY 800 OTHER OBJECTS TOTAL PSSF - LEDGEVIEW	BUDGET 2,400.00 7,000.00 19,400.00	PERIOD EXPENDITURES .00 546.50 738.23	ENCUMBRANCES OUTSTANDING .00 157.20 1,131.44	YEAR TO DATE EXP .00 884.62 1,209.38	AVAILABLE BALANCE 2,400.00 5,958.18 17,059.18	YTD/ BUD .00 14.88 12.07
FUND/SCC-0189002 PSSF - LEE EATON 500 SUPPLIES AND MATERI 600 CAPITAL OUTLAY TOTAL PSSF - LEE EATON	40,000.00 7,341.79 47,341.79	358.64 .00 358.64	26,214.89 .00 26,214.89	617.00 .00 617.00	13,168.11 7,341.79 20,509.90	67.08 .00 56.68
FUND/SCC-0189004 PSSF-NORTHFIELD 500 SUPPLIES AND MATERI 600 CAPITAL OUTLAY TOTAL PSSF-NORTHFIELD	10,000.00 500.00 10,500.00	283.96 .00 283.96	667.92 .00 667.92	520.82 .00 520.82	8,811.26 500.00 9,311.26	11.89 .00 11.32
FUND/SCC-0189005 PSSF-RUSHWOOD 400 PURCHASED SERVICES 500 SUPPLIES AND MATERI 800 OTHER OBJECTS TOTAL PSSF-RUSHWOOD	3,500.00 350.00 3,000.00 6,850.00	.00 .00 .00	.00 .00 .00	.00 .00 497.39 497.39	3,500.00 350.00 2,502.61 6,352.61	.00 .00 16.58 7.26
FUND/SCC-0189006 PSSF-MIDDLE SCHOOL 400 PURCHASED SERVICES 500 SUPPLIES AND MATERI 800 OTHER OBJECTS TOTAL PSSF-MIDDLE SCHOOL	1,000.00 20,000.00 2,000.00 23,000.00	.00 380.40 106.50 486.90	.00 4,546.16 .00 4,546.16	.00 699.24 106.50 805.74	1,000.00 14,754.60 1,893.50 17,648.10	.00 26.23 5.33 23.27
FUND/SCC-0189010 HS TRANSCRIPTS 500 SUPPLIES AND MATERI TOTAL HS TRANSCRIPTS	8,000.00 8,000.00	.00	.00	.00	8,000.00 8,000.00	.00
FUND/SCC-0189070 HS COMMUNITY INTERV. 800 OTHER OBJECTS TOTAL HS COMMUNITY INTERV.	133.21 133.21	.00	.00	.00	133.21 133.21	.00
FUND/SCC-0189605 MS Y2Y 800 OTHER OBJECTS TOTAL MS Y2Y	750.00 750.00	.00	.00	.00	750.00 750.00	.00
FUND/SCC-0189701 OSOB PROGRAM- LEDGEVIEW 500 SUPPLIES AND MATERI TOTAL OSOB PROGRAM- LEDGEVIEW	2,500.00 2,500.00	.00	.00	.00	2,500.00 2,500.00	.00
FUND/SCC-0189704 OSOB PROGRAM- NORTHFIELD 500 SUPPLIES AND MATERI TOTAL OSOB PROGRAM- NORTHFIEL	2,500.00 2,500.00	.00	.00	.00	2,500.00 2,500.00	.00

EXPENDITURE STATUS REPORT

PAGE NUMBER:

EXPSTA11

3

POWERSCHOOL DATE: 11/11/2021 TIME: 08:38:36 NORDONIA CITY SCHOOLS

SELECTION CRITERIA: ALL ACCOUNTING PERIOD: 4/22

SORTED BY: FUND/SCC,1ST SUBTOTAL TOTALED ON: FUND/SCC PAGE BREAKS ON:

FUND/SCC-0189707 PSSF - HIGH SCHOOL

1ST SUBTOTA TITLE	- BUDGET	PERIOD EXPENDITURES	ENCUMBRANCES OUTSTANDING	YEAR TO DATE EXP	AVAILABLE BALANCE	YTD/ BUD
FUND/SCC-0189707 PSSF - HIGH SCHOOL 400 PURCHASED SERVICES 500 SUPPLIES AND MATERI 800 OTHER OBJECTS TOTAL PSSF - HIGH SCHOOL	12,500.00 9,500.00 8,370.00 30,370.00	.00 105.06 2,346.64 2,451.70	.00 1,588.90 1,854.36 3,443.26	.00 105.06 2,784.37 2,889.43	12,500.00 7,806.04 3,731.27 24,037.31	.00 17.83 55.42 20.85
FUND/SCC-0189708 ASCEND 900 OTHER USES OF FUNDS TOTAL ASCEND	-70,500.00 -70,500.00	.00	.00	.00	-70,500.00 -70,500.00	.00
FUND/SCC-0189717 HS TEACHERS TRUST FUND 500 SUPPLIES AND MATERI TOTAL HS TEACHERS TRUST FUND	2,000.00 2,000.00	.00	.00	.00	2,000.00 2,000.00	.00
FUND/SCC-0189720 HS OLYMPIAD 800 OTHER OBJECTS TOTAL HS OLYMPIAD	525.00 525.00	.00	.00	.00	525.00 525.00	.00
FUND/SCC-0189721 MS SCIENCE OLYMPIAD 500 SUPPLIES AND MATERI TOTAL MS SCIENCE OLYMPIAD	2,000.00 2,000.00	.00	.00	.00	2,000.00	.00
FUND/SCC-0199200 FOUND & BD MATCHING GRAI 500 SUPPLIES AND MATERI TOTAL FOUND & BD MATCHING GRA	N 40,893.04 40,893.04	.00	100.00 100.00	.00	40,793.04 40,793.04	. 24
FUND/SCC-0199803 LOCAL SCHOLARSHIPS 800 OTHER OBJECTS TOTAL LOCAL SCHOLARSHIPS	16,000.00 16,000.00	.00	.00	16,000.00 16,000.00	.00	100.00 100.00
FUND/SCC-0199922 LSTA CARES ACT GRANT FY 500 SUPPLIES AND MATERI TOTAL LSTA CARES ACT GRANT FY	304.60 304.60	.00	.00	304.60 304.60	.00	100.00 100.00
FUND/SCC-0199923 K-12 ADM WELLNESS & PRE' 500 SUPPLIES AND MATERI 800 OTHER OBJECTS TOTAL K-12 ADM WELLNESS & PRE	VE 11,364.13 10,667.79 22,031.92	.00 .00 .00	726.11 80.94 807.05	968.52 416.23 1,384.75	9,669.50 10,170.62 19,840.12	14.91 4.66 9.95
FUND/SCC-0199924 CO.COVID-19 PS RE-OPENING OTHER USES OF FUNDS TOTAL CO.COVID-19 PS RE-OPENI	NG 21,771.37 21,771.37	.00	.00	.00	21,771.37 21,771.37	.00
FUND/SCC-0209201 LEE EATON BOOKSTORE 500 SUPPLIES AND MATERI TOTAL LEE EATON BOOKSTORE	1,152.77 1,152.77	.00	.00	.00	1,152.77 1,152.77	.00

POWERSCHOOL DATE: 11/11/2021 TIME: 08:38:36

NORDONIA CITY SCHOOLS EXPENDITURE STATUS REPORT PAGE NUMBER:

EXPSTA11

SELECTION CRITERIA: ALL ACCOUNTING PERIOD: 4/22

SORTED BY: FUND/SCC,1ST SUBTOTAL TOTALED ON: FUND/SCC PAGE BREAKS ON:

FUND/SCC-0209201 LEE EATON BOOKSTORE

1ST SUBTOTA TITLE	- BUDGET	PERIOD EXPENDITURES	ENCUMBRANCES OUTSTANDING	YEAR TO DATE EXP	AVAILABLE BALANCE	YTD/ BUD
FUND/SCC-0209601 MS BOOKSTORE SALES 500 SUPPLIES AND MATERI TOTAL MS BOOKSTORE SALES	2,293.30 2,293.30	.00	.00	.00	2,293.30 2,293.30	.00
FUND/SCC-0209701 HS BOOKSTORE SALES 500 SUPPLIES AND MATERI TOTAL HS BOOKSTORE SALES	4,057.99 4,057.99	803.87 803.87	600.00 600.00	803.87 803.87	2,654.12 2,654.12	34.60 34.60
FUND/SCC-0229723 HS ATH TOURNAMENT ACCOUNTION 100 PERSONAL SERVICES 200 EMPLOYEE RETIREMNT 400 PURCHASED SERVICES 800 OTHER OBJECTS TOTAL HS ATH TOURNAMENT ACCOU	10,400.00 .00 4,600.00 6,493.92 21,493.92	445.00 23.86 .00 .00 468.86	.00 .00 4,400.00 4,800.00 9,200.00	445.00 25.96 .00 207.90 678.86	9,955.00 -25.96 200.00 1,486.02 11,615.06	4.28 .00 95.65 77.12 45.96
FUND/SCC-2009000 MISCELLANEOUS 900 OTHER USES OF FUNDS TOTAL MISCELLANEOUS	-242,125.00 -242,125.00	.00	.00	.00	-242,125.00 -242,125.00	.00
FUND/SCC-2009002 LE STUDENT COUNCIL 800 OTHER OBJECTS TOTAL LE STUDENT COUNCIL	5,200.00 5,200.00	.00	1,750.00 1,750.00	.00	3,450.00 3,450.00	33.65 33.65
FUND/SCC-2009006 MS STUDENT COUNCIL 800 OTHER OBJECTS TOTAL MS STUDENT COUNCIL	4,500.00 4,500.00	.00	.00	.00	4,500.00 4,500.00	.00
FUND/SCC-2009009 HS ART CLUB/ARTSPACE 800 OTHER OBJECTS TOTAL HS ART CLUB/ARTSPACE	600.00 600.00	.00	400.00 400.00	.00	200.00 200.00	66.67 66.67
FUND/SCC-2009010 VARSITY CLUB 800 OTHER OBJECTS TOTAL VARSITY CLUB	500.00 500.00	.00	.00	.00	500.00 500.00	.00
FUND/SCC-2009012 HS STUDENT COUNCIL 800 OTHER OBJECTS TOTAL HS STUDENT COUNCIL	16,392.00 16,392.00	6,768.69 6,768.69	1,246.33 1,246.33	6,768.69 6,768.69	8,376.98 8,376.98	48.90 48.90
FUND/SCC-2009013 NATIONAL HONOR SOCIETY 800 OTHER OBJECTS TOTAL NATIONAL HONOR SOCIETY	6,364.79 6,364.79	81.16 81.16	529.95 529.95	133.68 133.68	5,701.16 5,701.16	10.43 10.43
FUND/SCC-2009014 WORK STUDY CLUB 800 OTHER OBJECTS	2,700.00	.00	200.86	.00	2,499.14	7.44

NORDONIA CITY SCHOOLS

POWERSCHOOL DATE: 11/11/2021 TIME: 08:38:36 EXPENDITURE STATUS REPORT SELECTION CRITERIA: ALL ACCOUNTING PERIOD: 4/22

SORTED BY: FUND/SCC,1ST SUBTOTAL TOTALED ON: FUND/SCC PAGE BREAKS ON:

FUND/SCC-2009014 WORK STUDY CLUB

1ST SUBTOTA TITLE TOTAL WORK STUDY CLUB	- BUDGET 2,700.00	PERIOD EXPENDITURES .00	ENCUMBRANCES OUTSTANDING 200.86	YEAR TO DATE EXP .00	AVAILABLE BALANCE 2,499.14	YTD/ BUD 7.44
FUND/SCC-2009016 MS MEDIA 800 OTHER OBJECTS TOTAL MS MEDIA	1,300.00 1,300.00	.00	.00	.00	1,300.00 1,300.00	.00
FUND/SCC-2009017 MS YEARBOOK 800 OTHER OBJECTS TOTAL MS YEARBOOK	950.00 950.00	.00	.00	.00	950.00 950.00	.00
FUND/SCC-2009025 DRAMATICS 100 PERSONAL SERVICES 200 EMPLOYEE RETIREMNT 400 PURCHASED SERVICES 500 SUPPLIES AND MATERI 800 OTHER OBJECTS TOTAL DRAMATICS	.00 .00 28,450.00 13,650.00 8,350.00 50,450.00	.00 .00 .00 850.00 .00 850.00	.00 .00 300.00 500.00 129.00 929.00	750.00 120.06 1,000.00 1,152.75 4,554.11 7,576.92	-750.00 -120.06 27,150.00 11,997.25 3,666.89 41,944.08	.00 .00 4.57 12.11 56.09 16.86
FUND/SCC-2009026 MS DRAMA/PLAY 100 PERSONAL SERVICES 800 OTHER OBJECTS TOTAL MS DRAMA/PLAY	3,855.50 9,565.00 13,420.50	.00 .00 .00	.00 1,735.00 1,735.00	.00 .00 .00	3,855.50 7,830.00 11,685.50	.00 18.14 12.93
FUND/SCC-2009122 CLASS OF 2021 800 OTHER OBJECTS 900 OTHER USES OF FUNDS TOTAL CLASS OF 2021	9,447.76 .00 9,447.76	.00 .00 .00	.00 .00 .00	9,568.24 11,688.42 21,256.66	-120.48 -11,688.42 -11,808.90	101.28 .00 224.99
FUND/SCC-2009123 CLASS OF 2022 800 OTHER OBJECTS TOTAL CLASS OF 2022	63,500.00 63,500.00	551.34 551.34	5,643.28 5,643.28	1,821.06 1,821.06	56,035.66 56,035.66	11.75 11.75
FUND/SCC-2009124 CLASS OF 2023 800 OTHER OBJECTS TOTAL CLASS OF 2023	4,500.00 4,500.00	.00	.00	755.25 755.25	3,744.75 3,744.75	16.78 16.78
FUND/SCC-2009125 CLASS OF 2024 800 OTHER OBJECTS TOTAL CLASS OF 2024	4,500.00 4,500.00	.00	.00	755.25 755.25	3,744.75 3,744.75	16.78 16.78
FUND/SCC-2009126 CLASS OF 2025 800 OTHER OBJECTS TOTAL CLASS OF 2025	1,400.00 1,400.00	297.00 297.00	.00	297.00 297.00	1,103.00 1,103.00	21.21 21.21
FUND/SCC-2009616 SPECIAL TRUST-MS TEACHER 500 SUPPLIES AND MATERI	RS 500.00	.00	.00	.00	500.00	.00

PAGE NUMBER:

EXPSTA11

5

EXPENDITURE STATUS REPORT

POWERSCHOOL DATE: 11/11/2021 TIME: 08:38:36 PAGE NUMBER: 6 NORDONIA CITY SCHOOLS EXPSTA11

SELECTION CRITERIA: ALL ACCOUNTING PERIOD: 4/22

SORTED BY: FUND/SCC,1ST SUBTOTAL TOTALED ON: FUND/SCC PAGE BREAKS ON:

FUND/SCC-2009616 SPECIAL TRUST-MS TEACHERS

1ST SUBTOTA TITLE TOTAL SPECIAL TRUST-MS TEACHE	BUDGET 500.00	PERIOD EXPENDITURES .00	ENCUMBRANCES OUTSTANDING .00	YEAR TO DATE EXP .00	AVAILABLE BALANCE 500.00	YTD/ BUD .00
FUND/SCC-2009712 HS INDEPEND. LIVING C 500 SUPPLIES AND MATERI 800 OTHER OBJECTS TOTAL HS INDEPEND. LIVING CLA	650.00 1,050.00 1,700.00	.00 .00 .00	200.00 .00 200.00	.00 317.50 317.50	450.00 732.50 1,182.50	30.77 30.24 30.44
FUND/SCC-2009719 GIRLS WHO CODE-COMP. 800 OTHER OBJECTS TOTAL GIRLS WHO CODE-COMP. CL	CLUB 312.50 312.50	.00	.00	.00	312.50 312.50	.00
FUND/SCC-2009746 HS MEDIA PRODUCTION 800 OTHER OBJECTS TOTAL HS MEDIA PRODUCTION	600.00 600.00	.00	182.63 182.63	.00	417.37 417.37	30.44 30.44
FUND/SCC-2009749 ENTREPRENEURIAL CLASS 800 OTHER OBJECTS TOTAL ENTREPRENEURIAL CLASS/H	/HSA 14,500.00 14,500.00	1,256.40 1,256.40	415.00 415.00	1,256.40 1,256.40	12,828.60 12,828.60	11.53 11.53
FUND/SCC-2009750 MOCK TRIAL/HS 800 OTHER OBJECTS TOTAL MOCK TRIAL/HS	520.00 520.00	.00	.00	.00	520.00 520.00	.00
FUND/SCC-2009751 7TH GRADE FIELD TRIP 400 PURCHASED SERVICES TOTAL 7TH GRADE FIELD TRIP	22,000.00 22,000.00	.00	.00	.00	22,000.00 22,000.00	.00
FUND/SCC-2009752 8TH GRADE FIELD TRIP 400 PURCHASED SERVICES 500 SUPPLIES AND MATERI TOTAL 8TH GRADE FIELD TRIP	137,780.00 3,000.00 140,780.00	.00 .00 .00	.00 .00 .00	.00 .00 .00	137,780.00 3,000.00 140,780.00	.00 .00 .00
FUND/SCC-3009000 MISCELLANEOUS 900 OTHER USES OF FUNDS TOTAL MISCELLANEOUS	-145,000.00 -145,000.00	.00	.00	.00	-145,000.00 -145,000.00	.00
FUND/SCC-3009002 HS BAND FUNDRAISER 800 OTHER OBJECTS TOTAL HS BAND FUNDRAISER	215.00 215.00	.00	.00	.00	215.00 215.00	.00
FUND/SCC-3009003 MS BAND FUNDRAISER 800 OTHER OBJECTS TOTAL MS BAND FUNDRAISER	2,050.00 2,050.00	1,149.96 1,149.96	.00	1,149.96 1,149.96	900.04 900.04	56.10 56.10
FUND/SCC-3009006 MS ATHLETICS 100 PERSONAL SERVICES	2,160.00	550.00	.00	550.00	1,610.00	25.46

NORDONIA CITY SCHOOLS

POWERSCHOOL DATE: 11/11/2021 TIME: 08:38:36 EXPENDITURE STATUS REPORT

SELECTION CRITERIA: ALL ACCOUNTING PERIOD: 4/22

SORTED BY: FUND/SCC,1ST SUBTOTAL TOTALED ON: FUND/SCC PAGE BREAKS ON:

FUND/SCC-3009006 MS ATHLETICS

1ST SUBTOTA TITLE	BUDGET .00 9,740.00 17,350.00 4,400.00 6,000.00 39,650.00	PERIOD EXPENDITURES 92.11 701.00 9,080.37 1,420.00 118.00 11,961.48	ENCUMBRANCES OUTSTANDING .00 773.00 .00 1,000.00 450.00 2,223.00	YEAR TO DATE EXP 95.47 2,174.50 11,212.47 1,669.99 268.00 15,970.43	AVAILABLE BALANCE -95.47 6,792.50 6,137.53 1,730.01 5,282.00 21,456.57	YTD/ BUD .00 30.26 64.63 60.68 11.97 45.89
FUND/SCC-3009007 HS ATHLETICS 100 PERSONAL SERVICES 200 EMPLOYEE RETIREMNT 400 PURCHASED SERVICES 800 OTHER OBJECTS TOTAL HS ATHLETICS	.00 .00 125,417.00 78,564.00 203,981.00	2,987.32 505.23 13,158.09 15,059.82 31,710.46	.00 .00 18,222.83 1,889.82 20,112.65	6,001.28 1,059.42 39,048.99 52,961.32 99,071.01	-6,001.28 -1,059.42 68,145.18 23,712.86 84,797.34	.00 .00 45.67 69.82 58.43
FUND/SCC-3009602 MS ATHLETIC FUNDRAISERS 800 OTHER OBJECTS TOTAL MS ATHLETIC FUNDRAISERS	3,900.00 3,900.00	.00	.00	.00	3,900.00 3,900.00	.00
FUND/SCC-3009604 MS CROSS-COUNTRY 500 SUPPLIES AND MATERI TOTAL MS CROSS-COUNTRY	11,725.00 11,725.00	.00	6,946.02 6,946.02	578.00 578.00	4,200.98 4,200.98	64.17 64.17
FUND/SCC-3009605 MS TRACK 500 SUPPLIES AND MATERI TOTAL MS TRACK	4,300.00 4,300.00	.00	279.28 279.28	.00	4,020.72 4,020.72	6.49 6.49
FUND/SCC-3009610 MS CHEERLEADERS - ADDTL 500 SUPPLIES AND MATERI TOTAL MS CHEERLEADERS - ADDTL	4,300.00 4,300.00	697.50 697.50	177.00 177.00	697.50 697.50	3,425.50 3,425.50	20.34 20.34
FUND/SCC-3009701 HS BASEBALL-ADD'L 100 PERSONAL SERVICES 200 EMPLOYEE RETIREMNT 800 OTHER OBJECTS TOTAL HS BASEBALL-ADD'L	.00 .00 23,000.00 23,000.00	.00 .00 .00	.00 .00 .00	500.00 83.70 1,013.25 1,596.95	-500.00 -83.70 21,986.75 21,403.05	.00 .00 4.41 6.94
FUND/SCC-3009702 HS BOYS BBALL-ADD'L 800 OTHER OBJECTS TOTAL HS BOYS BBALL-ADD'L	14,478.80 14,478.80	1,196.35 1,196.35	1,470.00 1,470.00	2,576.35 2,576.35	10,432.45 10,432.45	27.95 27.95
FUND/SCC-3009703 HS GIRLS SOCCER-ADD'L 800 OTHER OBJECTS TOTAL HS GIRLS SOCCER-ADD'L	10,000.00 10,000.00	4,739.98 4,739.98	.00	5,327.23 5,327.23	4,672.77 4,672.77	53.27 53.27
FUND/SCC-3009704 HS BOYS SOCCER-ADD'L 800 OTHER OBJECTS	10,000.00	.00	.00	.00	10,000.00	.00

PAGE NUMBER:

EXPSTA11

7

EXPENDITURE STATUS REPORT

PAGE NUMBER:

EXPSTA11

8

POWERSCHOOL DATE: 11/11/2021 TIME: 08:38:36 NORDONIA CITY SCHOOLS

SELECTION CRITERIA: ALL ACCOUNTING PERIOD: 4/22

SORTED BY: FUND/SCC,1ST SUBTOTAL TOTALED ON: FUND/SCC PAGE BREAKS ON:

FUND/SCC-3009704 HS BOYS SOCCER-ADD'L

1ST SUBTOTA TITLE TOTAL HS BOYS SOCCER-ADD'L	- BUDGET 10,000.00	PERIOD EXPENDITURES .00	ENCUMBRANCES OUTSTANDING .00	YEAR TO DATE EXP .00	AVAILABLE BALANCE 10,000.00	YTD/ BUD .00
FUND/SCC-3009705 HS FOOTBALL-ADD'L 800 OTHER OBJECTS TOTAL HS FOOTBALL-ADD'L	18,700.00 18,700.00	2,014.00 2,014.00	.00	3,106.50 3,106.50	15,593.50 15,593.50	16.61 16.61
FUND/SCC-3009706 HS CROSS COUNTRY-ADD'L 800 OTHER OBJECTS TOTAL HS CROSS COUNTRY-ADD'L	10,981.00 10,981.00	.00	1,783.50 1,783.50	7,058.65 7,058.65	2,138.85 2,138.85	80.52 80.52
FUND/SCC-3009707 HS WEIGHTLIFTING-ADD'L 900 OTHER USES OF FUNDS TOTAL HS WEIGHTLIFTING-ADD'L	.00	.00	.00	42.45 42.45	-42.45 -42.45	.00
FUND/SCC-3009708 HS BOYS TENNIS-ADD'L 800 OTHER OBJECTS TOTAL HS BOYS TENNIS-ADD'L	2,000.00 2,000.00	.00	.00	325.00 325.00	1,675.00 1,675.00	16.25 16.25
FUND/SCC-3009709 HS BOYS TRACK-ADD'L 800 OTHER OBJECTS TOTAL HS BOYS TRACK-ADD'L	31,550.00 31,550.00	119.00 119.00	1,800.00 1,800.00	1,897.50 1,897.50	27,852.50 27,852.50	11.72 11.72
FUND/SCC-3009710 HS WRESTLING-ADD'L 800 OTHER OBJECTS TOTAL HS WRESTLING-ADD'L	25,000.00 25,000.00	.00	3,226.00 3,226.00	2,678.00 2,678.00	19,096.00 19,096.00	23.62 23.62
FUND/SCC-3009711 HS GIRLS BBALL-ADD'L 800 OTHER OBJECTS TOTAL HS GIRLS BBALL-ADD'L	5,000.00 5,000.00	371.60 371.60	996.75 996.75	781.10 781.10	3,222.15 3,222.15	35.56 35.56
FUND/SCC-3009712 HS SOFTBALL-ADD'L 800 OTHER OBJECTS TOTAL HS SOFTBALL-ADD'L	15,000.00 15,000.00	.00	4,378.10 4,378.10	2,922.79 2,922.79	7,699.11 7,699.11	48.67 48.67
FUND/SCC-3009713 HS VOLLEYBALL-ADD'L 800 OTHER OBJECTS TOTAL HS VOLLEYBALL-ADD'L	8,000.00 8,000.00	6,018.01 6,018.01	1,854.19 1,854.19	9,675.51 9,675.51	-3,529.70 -3,529.70	144.12 144.12
FUND/SCC-3009714 HS GIRLS TENNIS-ADD'L 800 OTHER OBJECTS TOTAL HS GIRLS TENNIS-ADD'L	2,000.00 2,000.00	.00	.00	.00	2,000.00 2,000.00	.00
FUND/SCC-3009716 HS CHEERLEADERS-ADD'L 800 OTHER OBJECTS TOTAL HS CHEERLEADERS-ADD'L	22,300.00 22,300.00	15,536.78 15,536.78	574.50 574.50	21,264.78 21,264.78	460.72 460.72	97.93 97.93

POWERSCHOOL DATE: 11/11/2021 TIME: 08:38:36

PAGE NUMBER: NORDONIA CITY SCHOOLS EXPSTA11 EXPENDITURE STATUS REPORT

9

SELECTION CRITERIA: ALL ACCOUNTING PERIOD: 4/22

SORTED BY: FUND/SCC,1ST SUBTOTAL TOTALED ON: FUND/SCC PAGE BREAKS ON:

FUND/SCC-3009718 HS GOLF-ADD'L

1ST SUBTOTA TITLE	BUDGET	PERIOD EXPENDITURES	ENCUMBRANCES OUTSTANDING	YEAR TO DATE EXP	AVAILABLE BALANCE	YTD/ BUD
FUND/SCC-3009718 HS GOLF-ADD'L 800 OTHER OBJECTS TOTAL HS GOLF-ADD'L	2,000.00 2,000.00	.00	500.00 500.00	369.84 369.84	1,130.16 1,130.16	43.49 43.49
FUND/SCC-3009719 SWIMMING ADD'L 800 OTHER OBJECTS TOTAL SWIMMING ADD'L	9,000.00 9,000.00	.00	600.00 600.00	.00	8,400.00 8,400.00	6.67 6.67
FUND/SCC-3009720 HS - GIRLS GOLF ADD'L 800 OTHER OBJECTS TOTAL HS - GIRLS GOLF ADD'L	2,200.00 2,200.00	445.55 445.55	21.50 21.50	1,382.92 1,382.92	795.58 795.58	63.84 63.84
FUND/SCC-3009721 BOWLING - ADDITIONAL 800 OTHER OBJECTS TOTAL BOWLING - ADDITIONAL	2,500.00 2,500.00	560.00 560.00	430.00 430.00	560.00 560.00	1,510.00 1,510.00	39.60 39.60
FUND/SCC-3009722 ICE HOCKEY - ADDITIONAL 800 OTHER OBJECTS TOTAL ICE HOCKEY - ADDITIONAL	20,000.00 20,000.00	.00	20,000.00 20,000.00	.00	.00	100.00 100.00
FUND/SCC-3009745 HS YEARBOOK 800 OTHER OBJECTS TOTAL HS YEARBOOK	8,200.00 8,200.00	5.78 5.78	1,764.50 1,764.50	822.86 822.86	5,612.64 5,612.64	31.55 31.55
FUND/SCC-3009751 HS Y2Y 400 PURCHASED SERVICES 500 SUPPLIES AND MATERI 800 OTHER OBJECTS TOTAL HS Y2Y	25,720.00 14,500.00 5,000.00 45,220.00	.00 212.42 .00 212.42	.00 350.56 .00 350.56	.00 860.44 .00 860.44	25,720.00 13,289.00 5,000.00 44,009.00	.00 8.35 .00 2.68
FUND/SCC-3009752 PEP CLUB 500 SUPPLIES AND MATERI TOTAL PEP CLUB	600.00 600.00	.00	.00	.00	600.00 600.00	.00
FUND/SCC-3009753 HS SPANISH CLUB 500 SUPPLIES AND MATERI TOTAL HS SPANISH CLUB	190.00 190.00	.00	110.00 110.00	.00	80.00 80.00	57.89 57.89
FUND/SCC-3009754 G.I.R.L.S. CLUB/MS 500 SUPPLIES AND MATERI TOTAL G.I.R.L.S. CLUB/MS	6,100.00 6,100.00	.00	.00	.00	6,100.00 6,100.00	.00
FUND/SCC-3009755 MS INTERACT CLUB 500 SUPPLIES AND MATERI TOTAL MS INTERACT CLUB	5,050.00 5,050.00	.00	.00	.00	5,050.00 5,050.00	.00

PAGE NUMBER: 10 POWERSCHOOL DATE: 11/11/2021 TIME: 08:38:36 NORDONIA CITY SCHOOLS EXPSTA11

SELECTION CRITERIA: ALL ACCOUNTING PERIOD: 4/22

SORTED BY: FUND/SCC,1ST SUBTOTAL TOTALED ON: FUND/SCC PAGE BREAKS ON:

FUND/SCC-4019220 ST. BARNABAS FY19-20

1ST SUBTOTA TITLE		PERIOD EXPENDITURES	ENCUMBRANCES OUTSTANDING	YEAR TO DATE EXP	AVAILABLE BALANCE	YTD/ BUD
FUND/SCC-4019220 ST. BARNABAS FY19-2 500 SUPPLIES AND MATERI 600 CAPITAL OUTLAY TOTAL ST. BARNABAS FY19-20	8,779.29 17,758.00 26,537.29	2,232.49 .00 2,232.49	.00 .00 .00	8,537.10 17,758.00 26,295.10	242.19 .00 242.19	97.24 100.00 99.09
FUND/SCC-4679921 FY21 STUDENT WELLNE 400 PURCHASED SERVICES TOTAL FY21 STUDENT WELLNESS	132,615.25 132,615.25	27,295.00 27,295.00	91,672.75 91,672.75	40,942.50 40,942.50	.00	100.00 100.00
FUND/SCC-4999922 FY22 PARENT MENTOR 400 PURCHASED SERVICES 500 SUPPLIES AND MATERI TOTAL FY22 PARENT MENTOR GRAN	GRANT 24,700.00 300.00 25,000.00	2,450.00 .00 2,450.00	19,600.00 .00 19,600.00	4,953.25 .00 4,953.25	146.75 300.00 446.75	99.41 .00 98.21
FUND/SCC-5079822 ESSER III ARP 100 PERSONAL SERVICES 200 EMPLOYEE RETIREMNT 400 PURCHASED SERVICES 500 SUPPLIES AND MATERI TOTAL ESSER III ARP	1,283,715.00 225,000.00 654,362.80 50,000.00 2,213,077.80	104,389.67 40,617.60 4,312.65 .00 149,319.92	.00 .00 507,027.35 .00 507,027.35	228,277.14 84,537.11 4,312.65 .00 317,126.90	1,055,437.86 140,462.89 143,022.80 50,000.00 1,388,923.55	17.78 37.57 78.14 .00 37.24
FUND/SCC-5079921 ESSER I CARES ACT 400 PURCHASED SERVICES 500 SUPPLIES AND MATERI TOTAL ESSER I CARES ACT	59,035.43 6,069.20 65,104.63	2,555.28 .00 2,555.28	34,820.87 .00 34,820.87	24,214.56 .00 24,214.56	.00 6,069.20 6,069.20	100.00 .00 90.68
FUND/SCC-5079922 ESSER II CARES ACT 100 PERSONAL SERVICES 200 EMPLOYEE RETIREMNT 400 PURCHASED SERVICES 600 CAPITAL OUTLAY TOTAL ESSER II CARES ACT	264,000.00 46,000.00 300,704.76 374,000.00 984,704.76	6,932.58 2,028.59 10,051.35 369,460.00 388,472.52	.00 .00 283,948.65 .00 283,948.65	163,510.43 28,053.24 10,051.35 369,460.00 571,075.02	100,489.57 17,946.76 6,704.76 4,540.00 129,681.09	61.94 60.99 97.77 98.79 86.83
FUND/SCC-5169819 FY19 IDEA-B FEDERAL 100 PERSONAL SERVICES TOTAL FY19 IDEA-B FEDERAL GRA	GRANT 485.00 485.00	.00	.00	.00	485.00 485.00	.00
FUND/SCC-5169821 FY 21 IDEA-B PARENT 500 SUPPLIES AND MATERI TOTAL FY 21 IDEA-B PARENT MNT	T MNTR 20.87 20.87	.00	.00	.00	20.87 20.87	.00
FUND/SCC-5169822 FY 22 IDEA-B ARP 400 PURCHASED SERVICES TOTAL FY 22 IDEA-B ARP	191,494.45 191,494.45	.00	.00	.00	191,494.45 191,494.45	.00
FUND/SCC-5169921 FY21 IDEA-B SPEC ED)					

NORDONIA CITY SCHOOLS EXPENDITURE STATUS REPORT

PAGE NUMBER: 11

EXPSTA11

POWERSCHOOL DATE: 11/11/2021 TIME: 08:38:36 SELECTION CRITERIA: ALL ACCOUNTING PERIOD: 4/22

SORTED BY: FUND/SCC,1ST SUBTOTAL TOTALED ON: FUND/SCC PAGE BREAKS ON:

FUND/SCC-5169921 FY21 IDEA-B SPEC ED

1ST SUBTOTA TITLE 100 PERSONAL SERVIC 200 EMPLOYEE RETIRE 400 PURCHASED SERVI TOTAL FY21 IDEA-B SPEC ED	ES .00 MNT .00 CES 109,749.02	PERIOD EXPENDITURES .00 .00 .00	ENCUMBRANCES OUTSTANDING .00 .00 .00	YEAR TO DATE EXP 1,500.00 258.83 28,489.41 30,248.24	AVAILABLE BALANCE -1,500.00 -258.83 81,259.61 79,500.78	YTD/ BUD .00 .00 25.96 27.56
FUND/SCC-5169922 FY22 IDEA-B SP 100 PERSONAL SERVIC 400 PURCHASED SERVI TOTAL FY22 IDEA-B SPEC ED	9,000.00 CES 9,000.00	.00 72,727.79 72,727.79	.00 675,083.77 675,083.77	.00 122,185.97 122,185.97	9,000.00 8,730.26 17,730.26	.00 98.92 97.82
FUND/SCC-5519212 TITLE III LEP 900 OTHER USES OF F TOTAL TITLE III LEP GRANT	UNDS 8,024.68	.00	.00	.00	8,024.68 8,024.68	.00
FUND/SCC-5519415 TITLE III FY15 900 OTHER USES OF F TOTAL TITLE III FY15		.00	.00	.00	158.04 158.04	.00
FUND/SCC-5519922 FY 22 TITLE II 400 PURCHASED SERVI TOTAL FY 22 TITLE III		.00	.00	.00	6,640.11 6,640.11	.00
FUND/SCC-5729821 FY21 TITLE I-E 500 SUPPLIES AND MA TOTAL FY21 TITLE I-EOEC		.00	.00	.00	2,764.54 2,764.54	.00
FUND/SCC-5729920 FY20 TITLE I 400 PURCHASED SERVI TOTAL FY20 TITLE I	28.89 28.89	.00	.00	.00	28.89 28.89	.00
FUND/SCC-5729921 FY21 TITLE I 100 PERSONAL SERVIC 200 EMPLOYEE RETIRE 400 PURCHASED SERVI TOTAL FY21 TITLE I	MNT 3,507.45	.00 .00 .00	.00 .00 .00	621.54 104.26 .00 725.80	3,378.46 3,403.19 3,028.03 9,809.68	15.54 2.97 .00 6.89
FUND/SCC-5729922 FY22 TITLE I 400 PURCHASED SERVI TOTAL FY22 TITLE I	CCES 295,611.88 295,611.88	22,863.96 22,863.96	263,069.16 263,069.16	22,863.96 22,863.96	9,678.76 9,678.76	96.73 96.73
FUND/SCC-5849922 FY22 TITLE IV 400 PURCHASED SERVI TOTAL FY22 TITLE IV	CCES 21,965.42 21,965.42	.00	.00	.00	21,965.42 21,965.42	.00
FUND/SCC-5879822 FY22 IDEA ECSE 400 PURCHASED SERVI		.00	.00	.00	14,176.63	.00

POWERSCHOOL DATE: 11/11/2021 TIME: 08:38:36 PAGE NUMBER: 12 NORDONIA CITY SCHOOLS EXPSTA11 EXPENDITURE STATUS REPORT

SELECTION CRITERIA: ALL ACCOUNTING PERIOD: 4/22

SORTED BY: FUND/SCC,1ST SUBTOTAL TOTALED ON: FUND/SCC PAGE BREAKS ON:

FUND/SCC-5879822 FY22 IDEA ECSE ARP

1ST SUBTOTA TITLE TOTAL FY22 IDEA ECSE ARP	- BUDGET 14,176.63	PERIOD EXPENDITURES .00	ENCUMBRANCES OUTSTANDING .00	YEAR TO DATE EXP .00	AVAILABLE BALANCE 14,176.63	YTD/ BUD .00
FUND/SCC-5879922 FY22 IDEA ECSE 400 PURCHASED SERVICES TOTAL FY22 IDEA ECSE	15,181.69 15,181.69	.00	.00	.00	15,181.69 15,181.69	.00
FUND/SCC-5909718 FY18 TITLE II-A FUND 900 OTHER USES OF FUNDS TOTAL FY18 TITLE II-A FUND	-10,446.03 -10,446.03	.00	.00	.00	-10,446.03 -10,446.03	.00
FUND/SCC-5909819 FY19 TITLE IIA FED. GF 200 EMPLOYEE RETIREMNT TOTAL FY19 TITLE IIA FED. GRA	RANT 13,095.12 13,095.12	.00	.00	.00	13,095.12 13,095.12	.00
FUND/SCC-5909822 FY22 TITLE IIA DIVERSI 100 PERSONAL SERVICES 200 EMPLOYEE RETIREMNT 400 PURCHASED SERVICES 500 SUPPLIES AND MATERI TOTAL FY22 TITLE IIA DIVERSIF	16,000.00 2,720.00 13,280.00 8,000.00 40,000.00	.00 .00 .00 .00	.00 .00 .00 .00	.00 .00 .00 .00	16,000.00 2,720.00 13,280.00 8,000.00 40,000.00	.00 .00 .00 .00
FUND/SCC-5909920 FY20 TITLE IIA 400 PURCHASED SERVICES TOTAL FY20 TITLE IIA	389.76 389.76	.00	.00	.00	389.76 389.76	.00
FUND/SCC-5909921 FY21 TITLE IIA 100 PERSONAL SERVICES 200 EMPLOYEE RETIREMNT 400 PURCHASED SERVICES TOTAL FY21 TITLE IIA	15,000.00 10,526.34 4,350.00 29,876.34	.00 .00 .00 .00	.00 .00 .00	11,333.53 1,899.84 4,350.00 17,583.37	3,666.47 8,626.50 .00 12,292.97	75.56 18.05 100.00 58.85
FUND/SCC-5909922 FY22 TITLE IIA 100 PERSONAL SERVICES 200 EMPLOYEE RETIREMNT 400 PURCHASED SERVICES TOTAL FY22 TITLE IIA	60,269.15 12,344.21 7,291.02 79,904.38	5,311.94 855.59 379.00 6,546.53	.00 .00 650.00 650.00	10,623.88 1,717.38 1,954.00 14,295.26	49,645.27 10,626.83 4,687.02 64,959.12	17.63 13.91 35.72 18.70
FUND/SCC-5999921 FY21 TITLE IV 400 PURCHASED SERVICES TOTAL FY21 TITLE IV	1,916.00 1,916.00	.00	.00	1,916.00 1,916.00	.00	100.00 100.00

POWERSCHOOL DATE: 11/11/2021 TIME: 08:38:36 NORDONIA CITY SCHOOLS

EXPENDITURE STATUS REPORT

SELECTION CRITERIA: ALL ACCOUNTING PERIOD: 4/22

SORTED BY: FUND/SCC,1ST SUBTOTAL TOTALED ON: FUND/SCC PAGE BREAKS ON:

FUND/SCC-5999921 FY21 TITLE IV

1ST SUBTOTA	TITLE	BUDGET	PERIOD EXPENDITURES	ENCUMBRANCES OUTSTANDING	YEAR TO DATE EXP	AVAILABLE BALANCE	YTD/ BUD
TOTAL REPORT	65,3	07,089.81	4,811,813.36	12,089,129.81	18,676,545.29	34,541,414.71	47.11

PAGE NUMBER: 13

EXPSTA11

NORDONIA CITY SCHOOLS CHECK REGISTER - DISBURSEMENT FUND

POWERSCHOOL DATE: 11/15/2021 TIME: 14:49:30

SELECTION CRITERIA: transact.yr='22' and transact.period='4' ACCOUNTING PERIOD: 5/22

FUND/SCC - 0010000 - GENERAL FUND

CASH ACCT	CHECK NO	ISSUE DT	VENDOR	NAME	BUDGET UNIT	DESCRIPTION	SALES TAX	AMOUNT
A10100 A10100 A10100 TOTAL CHEC	209640 V 209640 V	07/12/21 07/12/21 07/12/21	565	ESC OF LAKE ERIE WEST ESC OF LAKE ERIE WEST ESC OF LAKE ERIE WEST	1242100000070000	ADMINISTRATOR OTES 2.0 ADMINISTRATION OTES 2. ADMINISTRATION OTES 2.	0.00 0.00 0.00 0.00	-90.00 -90.00 -90.00 -270.00
A10100 A10100 A10100 TOTAL CHEC	210756 210756 210756 K	10/07/21 10/07/21 10/07/21	109000	FLINN SCIENTIFIC FLINN SCIENTIFIC FLINN SCIENTIFIC		CHEM SUP: ACETONE, NAR CHEM SUP: ACETONE, NAR SHIPPING	0.00 0.00 0.00 0.00	98.10 1,663.20 268.40 2,029.70
A10100	210757	10/07/21	11172	BRENDA AMATO	0189707419000700	NHS HOSPITALITY ITEMS	0.00	21.10
A10100 A10100 A10100 TOTAL CHEC	210758 210758 210758 K	10/07/21 10/07/21 10/07/21	118003	FREY SCIENTIFIC FREY SCIENTIFIC FREY SCIENTIFIC	1113000000070007	PHYSICS SUP: SPRING SE PHYSICS SUP: SPRING SE PHYSICS SUP: SPRING SE	0.00 0.00 0.00 0.00	229.68 1,978.50 178.86 2,387.04
A10100 A10100 A10100 TOTAL CHEC	210759 210759 210759 KK	10/07/21 10/07/21 10/07/21	12792	DIRECT ENERGY BUSINESS DIRECT ENERGY BUSINESS DIRECT ENERGY BUSINESS	127000000010045	NATURAL GAS COMMODITY NATURAL GAS COMMODITY NATURAL GAS COMMODITY	0.00 0.00 0.00 0.00	0.61 13.17 84.90 98.68
A10100 A10100 A10100 A10100 A10100 A10100 A10100 A10100 A10100 A10100 TOTAL CHEC	210760 210760 210760 210760 210760 210760 210760 210760 210760 210760	10/07/21 10/07/21 10/07/21 10/07/21 10/07/21 10/07/21 10/07/21 10/07/21 10/07/21 10/07/21	129335 129335 129335 129335 129335 129335 129335 129335	GORDON FOOD SERVICE INC	0060000312000041 0060000312000041 0060000312000041 0060000312000041 0060000312000041 0060000312000041 0060000312000041	FOOD AND SUPPLIES USED	0.00 0.00 0.00 0.00 0.00 0.00 0.00 0.0	14.82 40.91 211.11 234.58 693.90 732.32 1,125.56 1,273.23 1,586.79 4,734.36 10,647.58
A10100	210761	10/07/21	140021	HILTON-COLUMBUS AT EASTO	121400000000035	CONF. #3187593309 HOTE	0.00	269.00
A10100	210762	10/07/21	140022	HILTON GARDEN COLUMBUS/P	121400000000035	HOTEL FOR KEITH MESMER	0.00	292.00
A10100 A10100 A10100 TOTAL CHEC	210763 210763 210763 KK	10/07/21 10/07/21 10/07/21	142481	BARNES SEWING CENTER BARNES SEWING CENTER BARNES SEWING CENTER	1242100000070000	JANOME 740 SEWING MACH JANOME 740 SEWING MACH JANOME 740 SEWING MACH	0.00 0.00 0.00 0.00	1,797.00 47.08 1,749.92 3,594.00
A10100 A10100 TOTAL CHEC	210764 210764 :K	10/07/21 10/07/21				TRUCK RENTAL FOR BAND. TRUCK RENTALS FOR BAND	0.00 0.00 0.00	751.74 743.00 1,494.74
A10100	210765	10/07/21	158902	IMPACT GROUP (THE)	129300000000050	PRESS RELEASE	0.00	6,000.00
A10100	210766	10/07/21	159011	CYNTHIA SPELLMAN	2009012461000700	HOMECOMING FALL DECORA	0.00	498.51
A10100	210767	10/07/21	15929	HUDSON CITY SCHOOLS	1242100000060000	IDEA GROUP MEETINS FOR	0.00	50.00

PAGE NUMBER: 1 ACCTPA21

NORDONIA CITY SCHOOLS

PAGE NUMBER: 2

ACCTPA21

POWERSCHOOL DATE: 11/15/2021 TIME: 14:49:30 CHECK REGISTER - DISBURSEMENT FUND

SELECTION CRITERIA: transact.yr='22' and transact.period='4' ACCOUNTING PERIOD: 5/22

CASH ACCT	CHECK NO	ISSUE DT V	ENDOR	NAME	BUDGET UNIT	DESCRIPTION	SALES TAX	AMOUNT
A10100	210768	10/07/21 1	59905	IDENTISYS	1276000000000045	PART #Y457509 CUSTOM N	0.00	582.31
A10100	210769	10/07/21 18	8908	ATHA GROUP INC.	1270000000090045	EMERGENCY SERVICE CALL	0.00	381.00
A10100 A10100 A10100 TOTAL CHEC	210770 210770 210770 CK	10/07/21 20 10/07/21 20 10/07/21 20	0336	BATTERIES PLUS BATTERIES PLUS BATTERIES PLUS	1272000000000045	SUPPLIES AND MATERIALS SUPPLIES AND MATERIALS SUPPLIES AND MATERIALS	0.00 0.00 0.00 0.00	6.00 116.94 198.72 321.66
A10100	210771	10/07/21 20	0510	B & C COMMUNICATIONS	1270000000070045	REF PO 325973 7/1/21 -	0.00	328.20
A10100	210772	10/07/21 20	09676	KILLIAN RAY	3009745468000700	YEARBOOK SUPPLIES	0.00	5.78
A10100 A10100 TOTAL CHEC	210773 210773 CK	10/07/21 2: 10/07/21 2:		KIMPTON PRINTING INC KIMPTON PRINTING INC		WE ARE NORDONIA T-SHIR POSTERS FOR HS RE: KIN	0.00 0.00 0.00	297.00 15.00 312.00
A10100 A10100 A10100 A10100 A10100 A10100 A10100 A10100 A10100 A10100 A10100 A10100 A10100 A10100 A10100	210774 210774 210774 210774 210774 210774 210774 210774 210774 210774 210774 210774	10/07/21 2: 10/07/21 2:	131 131 131 131 131 131 131 131 131 131	ADLER TEAM SPORTS	1242100000070000 3009006453500600 3009006453500600 3009006453500600 3009006453500600 3009006453500600 3009006453500600 3009006453500600 3009006453500600 3009006452300600	VOLLEYBALLS REFEREE FLAGS SCOREBOOKS RESISTANCE BANDS	0.00 0.00 0.00 0.00 0.00 0.00 0.00 0.0	1,750.00 1,050.00 1,500.00 499.50 50.00 20.00 288.00 25.00 30.00 400.00 6,480.00 120.00 1,000.00 13,212.50
A10100	210775	10/07/21 22	228	ADVANCED TURF SOLUTIONS	1272000000090045	22-3-11 FERTILIZER 40	0.00	837.20
A10100	210776	10/07/21 22	2880	PATRICIA BELLI	1112000000060012	POSITIVE BEHAVIOR INCE	0.00	21.94
A10100	210777	10/07/21 2	34432	LORA HOFFSTETTER & COUNS	4679921214000000	CLINICAL COUNSELING FO	0.00	13,647.50
A10100 A10100 A10100 A10100 A10100 A10100 A10100 A10100 A10100 A10100 TOTAL CHEC	210778 210778 210778 210778 210778 210778 210778 210778 210778 210778 210778	10/07/21 2 10/07/21 2 10/07/21 2 10/07/21 2 10/07/21 2 10/07/21 2 10/07/21 2 10/07/21 2 10/07/21 2	50017 50017 50017 50017 50017 50017 50017 50017	MCGRAW-HILL EDUCATION	1110000000001625 1110000000001625 111000000001625 111000000001625 111000000001625 1110000000001625	EVERYDAY MATH NATIONAL EVERYDAY MATH GEOMETRY EVERYDAY MATH GEOMETRY EVERYDAY MATH ENGLISH/EVERYDAY MATHEMATICS E EVERYDAY MATH NATIONAL EVERYDAY MATH NUMBER G EVERYDAY MATH MANIPULA S & H	0.00 0.00 0.00 0.00 0.00 0.00 0.00 0.0	81.93 81.93 6.93 6.93 6.93 24.24 6.93 819.12 67.50 1,109.37
A10100	210779	10/07/21 20	61100	NASCO	0209701113000700	#9742816 PRACTICE SKET	0.00	72.92

PAGE NUMBER: 3 ACCTPA21

POWERSCHOOL DATE: 11/15/2021 TIME: 14:49:30 NORDONIA CITY SCHOOLS CHECK REGISTER - DISBURSEMENT FUND

SELECTION CRITERIA: transact.yr='22' and transact.period='4' ACCOUNTING PERIOD: 5/22

•						
CASH ACCT CHECK NO	ISSUE DT VENDOR	NAME	BUDGET UNIT	DESCRIPTION	SALES TAX	AMOUNT
A10100 210779 TOTAL CHECK	10/07/21 261100	NASCO	0209701113000700	SHIPPING	0.00 0.00	14.95 87.87
A10100 210780 A10100 210780 TOTAL CHECK	10/07/21 262241 10/07/21 262241	SUMMIT EDUCATIONAL SERVI SUMMIT EDUCATIONAL SERVI	1214000000000035 1113200000000025	CPI TRAINING 9/17/21- REGISTRATION FOR MEGAN	0.00 0.00 0.00	40.00 85.00 125.00
A10100 210781 A10100 210781 A10100 210781 A10100 210781 A10100 210781 A10100 210781 A10100 210781 TOTAL CHECK	10/07/21 263000 10/07/21 263000 10/07/21 263000 10/07/21 263000 10/07/21 263000 10/07/21 263000 10/07/21 263000	ALFRED NICKLES BAKERY	0060000312000041 0060000312000041 0060000312000041 0060000312000041 0060000312000041	BREAD DELIVERIES FOR U	0.00 0.00 0.00 0.00 0.00 0.00 0.00	24.92 43.80 56.65 57.12 83.22 92.05 120.88 478.64
A10100 210782 A10100 210782 A10100 210782 A10100 210782 A10100 210782 A10100 210782 A10100 210782 TOTAL CHECK	10/07/21 27495 10/07/21 27495 10/07/21 27495 10/07/21 27495 10/07/21 27495 10/07/21 27495 10/07/21 27495	BLICK ART MATERIALS BLICK ART MATERIALS	1111000000050025 1111000000050025 1111000000050025 1111000000050025 1111000000050025	BLICK PASTEL SETS, 144 SHARPIE FINE POINT MAR CRAYOLA CLASSIC MARKER SARGENT ART WATER COLO BLICK STUDIO DRAWING, ELMER'S GLUE-ALL GALLO DO-A-DOT ART MARKERS,	0.00 0.00 0.00 0.00 0.00 0.00 0.00	77.14 99.87 126.28 178.62 59.99 17.99 72.00 631.89
A10100 210783 A10100 210783 ATOTAL CHECK	10/07/21 278004 10/07/21 278004 10/07/21 278004 10/07/21 278004 10/07/21 278004 10/07/21 278004 10/07/21 278004 10/07/21 278004 10/07/21 278004 10/07/21 278004	STAPLES, INC.	122220000070000 111100000020045 2009013414000700	OFFICE SUPPLIES OFFICE SUPPLIES	0.00 0.00 0.00 0.00 0.00 0.00 0.00 0.0	183.96 166.53 216.79 54.19 26.97 32.49 32.49 122.46 -32.49 803.39
A10100 210784 A10100 210784 A10100 210784 A10100 210784 A10100 210784 A10100 210784 A10100 210784 TOTAL CHECK	10/07/21 285002 10/07/21 285002 10/07/21 285002 10/07/21 285002 10/07/21 285002 10/07/21 285002 10/07/21 285002	OHIO EDISON	1270000000040045 1270000000040045 1270000000040045 1270000000020045 1270000000050045	ELECTRICITY CHARGES - ELECTRICITY SERVICES - ELECTRICITY SERVICES - DISTRICT ELECTRICITY C DISTRICT ELECTRICITY C DISTRICT ELECTRICITY C DISTRICT ELECTRICITY C	0.00 0.00 0.00 0.00 0.00 0.00 0.00	240.53 3.54 21.72 142.20 1,695.55 2,848.84 6,909.52 11,861.90
A10100 210785 A10100 210785 TOTAL CHECK	10/07/21 288178 10/07/21 288178	OHIO SCHOOL COUNSELOR AS OHIO SCHOOL COUNSELOR AS			0.00 0.00 0.00	60.00 60.00 120.00
A10100 210786	10/07/21 288995	ORIENTAL TRADING CO. INC	111100000010200	13774507: TURQUOISE B	0.00	77.96
A10100 210787	10/07/21 28935	OSPA	121400000000035	OSPA FALL CONFRERNECE	0.00	235.00

POWERSCHOOL DATE: 11/15/2021 TIME: 14:49:30

NORDONIA CITY SCHOOLS CHECK REGISTER - DISBURSEMENT FUND

PAGE NUMBER:

ACCTPA21

SELECTION CRITERIA: transact.yr='22' and transact.period='4' ACCOUNTING PERIOD: 5/22

CASH ACCT CHECK NO	ISSUE DT VENDOR	NAME	BUDGET UNIT	DESCRIPTION	SALES TAX	AMOUNT
A10100 210788	10/07/21 289408	OVERDRIVE INC.	1222200000000000	OVERDRIVE SUBSRIPT. SE	0.00	1,492.43
A10100 210789 A10100 210789 TOTAL CHECK	10/07/21 301267 10/07/21 301267	PAR CODE SYMBOLOGY INC. PAR CODE SYMBOLOGY INC.		LTF2010KP090 1.0/2.0 W ESTIMATED SHIPPING/HAN	0.00 0.00 0.00	170.00 27.00 197.00
A10100 210790	10/07/21 301337	PEAK POTENTIAL THERAPY	1123900000000035	ESY FOR LACEY MINTUS	0.00	9,897.00
A10100 210791	10/07/21 305448	PEPPLE & WAGGONER LTD	12424000000000020	LEGAL SERVICES FOR THE	0.00	7,387.00
A10100 210792 A10100 210792	10/07/21 3111250 10/07/21 3111250	NORTH COAST PIZZA, INC.	0060000312000041 0060000312000041 0060000312000041 0060000312000041 0060000312000041 0060000312000041 0060000312000041 0060000312000041	PIZZA DELIVERIES FOR U	0.00 0.00 0.00 0.00 0.00 0.00 0.00 0.0	54.00 101.25 135.00 135.00 141.75 141.75 141.75 148.50 148.50 148.50 189.00
A10100 210793	10/07/21 311225	PITNEY BOWES GLOBAL FINA	1242100000060000	POSTAGE METER RENTAL F	0.00	367.02
A10100 210794	10/07/21 330901	SHEILA RAIA	4999922217000000	STIPEND FOR NORDONIA P	0.00	2,450.00
A10100 210795	10/07/21 342725	REALLY GOOD STUFF	111100000010400	168401: MONTHLY CALEND	0.00	63.96
A10100 210796 A10100 210796 TOTAL CHECK	10/07/21 349268 10/07/21 349268	RENAISSANCE LEARNING INC RENAISSANCE LEARNING INC			0.00 0.00 0.00	318.75 765.75 1,084.50
A10100 210797	10/07/21 35301	ROCK THE HOUSE	2009012461000700	BALANCE DUE FOR HOMECO	0.00	5,500.00
A10100 210798 A10100 210798 TOTAL CHECK	10/07/21 355023 10/07/21 355023	ROMEO'S PIZZA ROMEO'S PIZZA		CHEESE FULL PIZZAS PEPPERONI FULL PIZZAS	0.00 0.00 0.00	66.00 44.96 110.96
A10100 210799 A10100 210799 TOTAL CHECK	10/07/21 364462 10/07/21 364462	SCHOLASTIC MAGAZINE SCHOLASTIC MAGAZINE		SCHOOLASTIC CHOICES HE ESTIMATED SHIPPING/HAN	0.00 0.00 0.00	227.76 22.78 250.54
A10100 210800 A10100 210800 A10100 210800 A10100 210800 A10100 210800 TOTAL CHECK	10/07/21 364463 10/07/21 364463 10/07/21 364463 10/07/21 364463 10/07/21 364463	SCHOLASTIC CLASSROOM MAG SCHOLASTIC CLASSROOM MAG SCHOLASTIC CLASSROOM MAG SCHOLASTIC CLASSROOM MAG SCHOLASTIC CLASSROOM MAG	1124919000070000 1124919000070000 1124919000070000	SCHOLASTIC ACTION, ITE SCHOLASTIC NYT UPFRONT SCHOLASTIC SCOPE ITEM	0.00 0.00 0.00 0.00 0.00 0.00	84.90 94.90 99.90 99.90 37.96 417.56
A10100 210801	10/07/21 374033	SMITHFOODS INC	0060000312000041	DAIRY PRODUCTS TO BE U	0.00	1,597.81

PAGE NUMBER: 5 ACCTPA21

POWERSCHOOL DATE: 11/15/2021 TIME: 14:49:30 NORDONIA CITY SCHOOLS CHECK REGISTER - DISBURSEMENT FUND

SELECTION CRITERIA: transact.yr='22' and transact.period='4' ACCOUNTING PERIOD: 5/22

1 0110/ 300 001	10000 GENERAL FO					
CASH ACCT CHECK NO	ISSUE DT VENDOR	NAME	BUDGET UNIT	DESCRIPTION	SALES TAX	AMOUNT
A10100 210802 A10100 210802 TOTAL CHECK	10/07/21 376000 10/07/21 376000	SOHARS ALL SEASONS SOHARS ALL SEASONS		SUPPLIES AND MATERIALS SUPPLIES AND MATERIALS	0.00 0.00 0.00	7.67 303.82 311.49
A10100 210803 A10100 210803 TOTAL CHECK	10/07/21 379701 10/07/21 379701	SWEETWATER SOUND INC SWEETWATER SOUND INC	1112012000060025 1112012000060025	GALLIEN-KRUEGER NEO IV ROLAND KC-990 320W RO	0.00 0.00 0.00	899.00 1,029.99 1,928.99
A10100 210804	10/07/21 381137	TEACHER DIRECT	1111000000040400	FOURTH GRADE TEACHER D	0.00	642.22
A10100 210805 A10100 210805 A10100 210805 A10100 210805 A10100 210805 A10100 210805 TOTAL CHECK	10/07/21 381144 10/07/21 381144 10/07/21 381144 10/07/21 381144 10/07/21 381144 10/07/21 381144	TEACHER CREATED RESOURCE TEACHER CREATED RESOURCE TEACHER CREATED RESOURCE TEACHER CREATED RESOURCE TEACHER CREATED RESOURCE TEACHER CREATED RESOURCE	1111000000040300 1111000000040300 1111000000040300 1111000000040300	NAUTICAL DIE-CUT BORDE RED POLKA DOT SCALLOPE RED STRAIGHT BORDER TR PATRIOTIC CHEVRON STRA	0.00 0.00 0.00 0.00 0.00 0.00 0.00	3.99 3.99 3.99 3.99 7.98 8.99 32.93
A10100 210806 A10100 210806 TOTAL CHECK	10/07/21 381161 10/07/21 381161	TEACHER SYNERGY LLC TEACHER SYNERGY LLC		VARIOUS DOWNLOADABLE T TEACHERS PAY TEACHERS	0.00 0.00 0.00	70.50 369.68 440.18
A10100 210807 A10100 210807 TOTAL CHECK	10/07/21 401925 10/07/21 401925	UNIVERSAL OIL UNIVERSAL OIL		DIESEL FUEL - DISTRICT UNLEADED FUEL - DISTRI	0.00 0.00 0.00	17,513.40 1,049.37 18,562.77
A10100 210808 A10100 210808 TOTAL CHECK	10/07/21 41279 10/07/21 41279	CDW-G COMPUTER CENTERS I CDW-G COMPUTER CENTERS I	1110000000000013 1111000000010000	LENOVO THINKPAD E15 GE DC125: LUMENS DC125 DO	0.00 0.00 0.00	15,094.20 796.98 15,891.18
A10100 210809	10/07/21 41910	CALCOM INC.	1272000000070045	757-7A-T 15/75 CD TEMP	0.00	925.00
A10100 210810	10/07/21 421629	VASQUEZ ERIC	111100000020000	LEE EATON BAND/TEACHER	0.00	83.72
A10100 210811	10/07/21 421714	CATHERINE VEGH	0189707419000700	SUPPLIES FOR STAFF APP	0.00	83.96
A10100 210812	10/07/21 430000	VILLAGE OF NORTHFIELD	1270000000020045	WATER/SEWER LINE QUART	0.00	1,301.90
A10100 210813 A10100 210813 A10100 210813 A10100 210813 A10100 210813 A10100 210813 TOTAL CHECK	10/07/21 430019 10/07/21 430019 10/07/21 430019 10/07/21 430019 10/07/21 430019 10/07/21 430019	BADLIME PROMO & APPAREL	3009610455300600 3009610455300600 3009610455300600	MEDIUM LARGE CHEER SWEATSHIRTS - SM	0.00 0.00 0.00 0.00 0.00 0.00	19.00 133.00 171.00 55.50 87.00 232.00 697.50
A10100 210814	10/07/21 441252	DEBORAH WALLACE	1217000000000035	MILEAGE FOR DEB WALLAC	0.00	43.29
A10100 210815	10/07/21 441575	WASTE MANAGEMENT OF OHIO	1270000000000045	DISTRICT TRASH HAULING	0.00	3,563.13
A10100 210816	10/07/21 45000	CHAMPION ROOFING & SHEET	127000000070045	EMERGENCY ROOF REPAIRS	0.00	450.00

POWERSCHOOL DATE: 11/15/2021 TIME: 14:49:30 NORDONIA CITY SCHOOLS ACCTPA21 CHECK REGISTER - DISBURSEMENT FUND

PAGE NUMBER: 6

SELECTION CRITERIA: transact.yr='22' and transact.period='4' ACCOUNTING PERIOD: 5/22

CASH ACCT CHECK NO	ISSUE DT VENDOR	NAME	BUDGET UNIT	DESCRIPTION	SALES TAX	AMOUNT
A10100 210817 A10100 210817 TOTAL CHECK	10/07/21 45832 10/07/21 45832	COCA COLA COCA COLA	0060000312000041 0060000312000041	BEVERAGE ITEMS FOR USE BEVERAGE ITEMS FOR USE	0.00 0.00 0.00	350.11 911.21 1,261.32
A10100 210818	10/07/21 47001	SEDGWICK CLAIMS MANAGEME	1261000000000045	MONTHLY WORKERS COMP T	0.00	500.00
A10100 210819	10/07/21 50516	PAMELA CONTE	1113006000070000	HS SPANISH DEPT: IN TH	0.00	53.88
A10100 210820	10/07/21 50545	AMANDA COON	0189001419000100	SUPPLIES NEEDED FOR 21	0.00	84.90
A10100 210821	10/07/21 508	FORMATIVE/SMARTEST EDU,	1112000000000025	FORMATIVE - TEACHER PR	0.00	230.00
A10100 210822 A10100 210822 TOTAL CHECK	10/07/21 579 10/07/21 579	BULK BOOKSTORE BULK BOOKSTORE		LORD OF THE FLIES ISB MANS SEARCH FOR MEANIN	0.00 0.00 0.00	462.00 254.00 716.00
A10100 210823	10/07/21 581122	ZAMBACH BRIAN	5079921276000045	ESTIMATE FOR SECURITY	0.00	200.00
A10100 210824	10/07/21 609	UCP OF GREATER CLEVELAND	1123900000000035	ESY FOR JULIA RIZZO	0.00	4,500.00
A10100 210825	10/07/21 65856	ALL OHIO COUNSELORS CONF	121400000000035	REGISTRATION FOR L. ZI	0.00	350.00
A10100 210826 A10100 210826 TOTAL CHECK	10/07/21 68113 10/07/21 68113	DIETSCHE LISA LPT ATP DIETSCHE LISA LPT ATP		PT SERVICES FOR THE DI PT SERVICES FOR THE DI	0.00 0.00 0.00	3,685.00 6,315.00 10,000.00
A10100 210827	10/07/21 68438	DISCOUNT SCHOOL SUPPLY	1111000000041400	COLORATIONS CLASSIC DO	0.00	95.88
A10100 210828 A10100 210828 A10100 210828 A10100 210828 A10100 210828 A10100 210828 A10100 210828 A10100 210828 A10100 210828 TOTAL CHECK	10/07/21 69725 10/07/21 69725 10/07/21 69725 10/07/21 69725 10/07/21 69725 10/07/21 69725 10/07/21 69725 10/07/21 69725	CITY OF CLEVELAND DIV. O CITY OF CLEVELAND DIV. O	12700000000000045 127000000050045 1270000000040045 127000000000005 1270000000010045 1270000000020045	DISTRICT WATER CHARGES	0.00 0.00 0.00 0.00 0.00 0.00 0.00 0.0	9.20 252.91 557.34 797.86 832.22 997.15 1,141.46 4,549.97 9,138.11
A10100 210829	10/07/21 708	PRO-TEC REPAIR BIZ INC	1242100000070000	DEPOSIT FOR REPAIR/MAI	0.00	100.00
A10100 210830 A10100 210830 A10100 210830 TOTAL CHECK	10/07/21 715 10/07/21 715 10/07/21 715	SUPERIOR LOGO WEAR LLC SUPERIOR LOGO WEAR LLC SUPERIOR LOGO WEAR LLC	3009003413900600 3009003413900600 3009003413900600	HOODIES MEDIUM	0.00 0.00 0.00 0.00	6.00 336.00 697.00 1,039.00
A10100 210831 A10100 210831 A10100 210831 A10100 210831 A10100 210831 A10100 210831	10/07/21 735 10/07/21 735 10/07/21 735 10/07/21 735 10/07/21 735 10/07/21 735	WINSOR LEARNING, INC.	1111000000000025 1111000000000025 11110000000000	260-1600 SONDAY SYSTEM 220-7051 SONDAY SYSTEM	0.00 0.00 0.00 0.00 0.00 0.00	295.00 29.50 5,580.00 995.00 537.50 4,185.00

POWERSCHOOL DATE: 11/15/2021 TIME: 14:49:30 PAGE NUMBER: 7 NORDONIA CITY SCHOOLS ACCTPA21

SELECTION CRITERIA: transact.yr='22' and transact.period='4' ACCOUNTING PERIOD: 5/22

CASH ACCT CHECK N	ISSUE DT VENDOR	NAME	BUDGET UNIT	DESCRIPTION	SALES TAX	AMOUNT
A10100 210831 A10100 210831 TOTAL CHECK	10/07/21 735 10/07/21 735	WINSOR LEARNING, INC. WINSOR LEARNING, INC.	1111000000000025 1111000000000025	220-7051 3 SETS EACH O EST S & H 10%	0.00 0.00 0.00	995.00 428.00 13,045.00
A10100 210832 A10100 210832	10/07/21 746 10/07/21 746	SULLY'S RENT ALL INC	5079921274000045 5079921274000045 5079921274000045 5079921274000045 5079921274000045 5079921274000045 5079921274000045 5079921274000045 5079921274000045	888: AFTER HOURS CHARG 168: EXIT SIGN COUPOND: NO SMOKING SI	0.00 0.00 0.00 0.00 0.00 0.00 0.00 0.0	1,025.00 10.00 140.00 5.00 225.00 99.00 150.00 3.50 22.50 350.00 10.00 10.00 10.00 105.28 2,155.28
A10100 210833	10/07/21 772	HAMPTON INN & SUITES COL	121400000000035	CONFIRMATION #54102519	0.00	488.00
A10100 210834	10/07/21 773	JULIA SEMAN	1294900000000050	ADDITIONAL PO REF #325	0.00	25.00
A10100 210835	10/07/21 81500	DOMINION EAST OHIO	1270000000000045	NATURAL GAS DELIVERY C	0.00	46.45
A10100 210836	10/07/21 84313	ESC OF NORTHEAST OHIO	1241100000000050	MEMBERSHIP 21-22 DREAM	0.00	400.00
A10100 210837 A10100 210837 TOTAL CHECK	10/07/21 84315 10/07/21 84315	ESC OF CENTRAL OHIO ESC OF CENTRAL OHIO		REGISTRATION FOR JOE C TRAINING FOR C. WRIGHT	0.00 0.00 0.00	125.00 125.00 250.00
A10100 210838 A10100 210838 TOTAL CHECK	10/07/21 97413 10/07/21 97413	ARAMSCO, INC. ARAMSCO, INC.		PROTEAM VAC BAGS PROTEAM UPRIGHT VACUUM	0.00 0.00 0.00	109.80 255.00 364.80
A10100 210839	10/12/21 202470	PATRICK KAVAK	00100000000000000	REFUND NHEA DUES 9/30	0.00	80.40
A10100 210840	10/12/21 22417	BANKS SANDRA	00600000000000000	FS ACCOUNT REFUND	0.00	31.05
A10100 210841	10/12/21 244903	ANDREA MAURICE	00100000000000000	NHEA REFUND DUES 9/30	0.00	80.40
A10100 210842	10/12/21 654	PAYSCHOOLS	0010000000000007	PARENT REFUND OVRCHRG	0.00	45.58
A10100 210843	10/12/21 70953	KATHLEEN DOMBROSKI	00100000000000000	NHEA DUES REFUND 9/30	0.00	80.40
A10100 210844	10/12/21 775	MOENICH SHANNON	00100000000000000	REFUND TUITION MOVING	0.00	290.84
A10100 210845	10/12/21 782	GARY LUCAK	00100000000000000	NHEA DUES REFUND 9/30	0.00	80.40
A10100 210846	10/12/21 784	BRANDI LEWIS	00600000000000000	REFUND FS ACCOUNT	0.00	35.25
A10100 210847	10/12/21 85700	MATTHEW CASH	00100000000000000	REFUND NHEA DUES 9/30	0.00	80.40

NORDONIA CITY SCHOOLS

PAGE NUMBER: 8

ACCTPA21

POWERSCHOOL DATE: 11/15/2021 TIME: 14:49:30 CHECK REGISTER - DISBURSEMENT FUND

SELECTION CRITERIA: transact.yr='22' and transact.period='4' ACCOUNTING PERIOD: 5/22

T OND)	566 001	GENERAL 10	110				
CASH ACCT	CHECK NO	ISSUE DT VENDOR	NAME	BUDGET UNIT	DESCRIPTION	SALES TAX	AMOUNT
A10100	210848	10/12/21 101318	FATICA WILLIAM	3009007451600700	4 JV FOOTBALL OFFICIAL	0.00	45.00
A10100 A10100 TOTAL CHEC	210849 210849 K	10/12/21 113026 10/12/21 113026	FOSTER ADRIAN FOSTER ADRIAN		VOLLEYBALL OFFICIALS F VOLLEYBALL OFFICIALS F	0.00 0.00 0.00	50.00 50.00 100.00
A10100	210850	10/12/21 125262	LESTER GICEI	3009007453300700	COACHES MEMEBRSHIP FOR	0.00	123.00
A10100	210851	10/12/21 128103	GOLDEN JON	3009007451600700	SECURITY FOR FOOTBALL	0.00	120.00
A10100	210852	10/12/21 129906	GRAMLICH PAUL	3009007451600700	SECURITY FOR FOOTBALL	0.00	120.00
A10100	210853	10/12/21 132	FOWLER ROBERT	3009007451600700	4 JV FOOTBALL OFFICIAL	0.00	45.00
A10100	210854	10/12/21 14255	HARRIS GREG	3009720454400700	FOOD, DRINK, & SUPPLIE	0.00	209.14
A10100	210855	10/12/21 205796	KELLER GENE	3009007451600700	FOOTBALL - 5 VARSITY O	0.00	70.00
A10100	210856	10/12/21 210094	KIPP JOHN	3009007451300700	3 VARSITY BOYS SOCCER	0.00	60.00
A10100 A10100 A10100 TOTAL CHEC	210857 210857 210857 K	10/12/21 221730 10/12/21 221730 10/12/21 221730	SELEGA EDWARD M SELEGA EDWARD M SELEGA EDWARD M	3009006451600600	OFFICIALS FOR FOOTBALL OFFICIALS FOR FOOTBALL OFFICIALS FOR FOOTBALL	0.00 0.00 0.00 0.00	37.00 37.00 37.00 111.00
A10100 A10100 TOTAL CHEC	210858 210858 K	10/12/21 22478 10/12/21 22478	ELEANOR BARWIDI ELEANOR BARWIDI		MISC. EXPENSES FOR VOL	0.00 0.00 0.00	51.99 169.97 221.96
A10100	210859	10/12/21 24030	BINNS LYLE	3009007453300700	GIRLS' SOCCER OFFICIAL	0.00	60.00
A10100	210860	10/12/21 242905	MACER RICHARD	3009006451600600	OFFICIALS FOR FOOTBALL	0.00	37.00
A10100	210861	10/12/21 250211	MEDCO SUPPLY COMPANY	1459000000070000	TRAINING SUPPLIES FOR	0.00	97.53
A10100	210862	10/12/21 252250	NESTA JOHN	3009007451300700	3 VARSITY BOYS SOCCER	0.00	60.00
A10100	210863	10/12/21 257991	MORTENSEN WILLIAM	3009007451600700	4 FRESHMAN FOOTBALL OF	0.00	40.00
A10100 A10100 TOTAL CHEC	210864 210864 K	10/12/21 27600 10/12/21 27600	BARKER ALEC BARKER ALEC		OFFICIALS FOR FOOTBALL OFFICIALS FOR FOOTBALL	0.00 0.00 0.00	37.00 37.00 74.00
A10100	210865	10/12/21 285505	OHSFSCA-NE	3009007453400700	SOFTBALL COACHES MEMBE	0.00	35.00
A10100 A10100 TOTAL CHEC	210866 210866 K	10/12/21 306061 10/12/21 306061	PETAL PLACE FLORIST PETAL PLACE FLORIST	3009007453300700 3009007453300700	GIRLS SOCCER SENIOR NI BOUQUETS	0.00 0.00 0.00	42.00 88.00 130.00
A10100 A10100	210867 210867	10/12/21 325990 10/12/21 325990	RDP SPORTS PLUS, INC RDP SPORTS PLUS, INC		BOYS BASKETBALL - PENN PENNENT SHOR SLEEVE HO	0.00 0.00	280.00 60.00

PAGE NUMBER: ACCTPA21

9

POWERSCHOOL DATE: 11/15/2021 TIME: 14:49:30 NORDONIA CITY SCHOOLS CHECK REGISTER - DISBURSEMENT FUND

SELECTION CRITERIA: transact.yr='22' and transact.period='4' ACCOUNTING PERIOD: 5/22

1 0115/ 500	10000 GENERAL TO					
CASH ACCT CHECK NO	ISSUE DT VENDOR	NAME	BUDGET UNIT	DESCRIPTION	SALES TAX	AMOUNT
TOTAL CHECK					0.00	340.00
A10100 210868	10/12/21 364775	SCHOENFELT DENIS	3009007451300700	2 JV BOYS SOCCER OFFIC	0.00	40.00
A10100 210869	10/12/21 370301	SHEEHY JULIE	3009007453300700	GIRLS' SOCCER OFFICIAL	0.00	80.00
A10100 210870 A10100 210870 A10100 210870 TOTAL CHECK	10/12/21 378505 10/12/21 378505 10/12/21 378505	STAYER JR DAVID J STAYER JR DAVID J STAYER JR DAVID J	3009006451600600	OFFICIALS FOR FOOTBALL OFFICIALS FOR FOOTBALL OFFICIALS FOR FOOTBALL	0.00 0.00 0.00 0.00	37.00 37.00 37.00 111.00
A10100 210871	10/12/21 379256	SUBURBAN LEAGUE	3009007459000717	ANNUAL SUBURBAN LEAGUE	0.00	3,500.00
A10100 210872	10/12/21 381400	RENKEL JARROD	3009007453300700	GIRLS' SOCCER OFFICIAL	0.00	80.00
A10100 210873 A10100 210873 TOTAL CHECK	10/12/21 388203 10/12/21 388203	TRIPLETT SHELDON TRIPLETT SHELDON		VOLLEYBALL OFFICIALS F VOLLEYBALL OFFICIALS F	0.00 0.00 0.00	50.00 50.00 100.00
A10100 210874	10/12/21 388206	TRIPLETT TONY	3009006453500600	OFFICIALS FOR VOLLEYBA	0.00	60.00
A10100 210875	10/12/21 39519	BURNS SHAWN F	3009007451600700	4 JV FOOTBALL OFFICIAL	0.00	45.00
A10100 210876	10/12/21 39570	BUSH STEVE	3009007453300700	GIRLS' SOCCER OFFICIAL	0.00	80.00
A10100 210877	10/12/21 410	SANDA MILO	3009007451300700	3 VARSITY BOYS SOCCER	0.00	100.00
A10100 210878 A10100 210878	10/12/21 421600 10/12/21 421600	VARSITY SPIRIT FASHIONS	3009716455300700 3009716455300700 3009716455300700 3009716455300700 3009716455300700 3009716455300700 3009716455300700 3009716455300700	POWERFIT SHELL TOP 4 CLR BOUBLE DECKER AR VSF MOTIONFLEX BODYLIN POWERFIT A-LINE SKIRT SHIPPING & HANDLING CHEERLEADING - POWERFI 3 COLOR LARGE LETTER - 3 COLOR DIAMOND - CFDM VSF MOTION FLEX BODYLI POWERFIT A-LINE SKIRT SHIPPING/HANDLING	0.00 0.00 0.00 0.00 0.00 0.00 0.00 0.0	2,790.00 990.00 1,385.10 216.00 374.00 2,123.10 180.00 927.00 1,475.10 1,583.10 437.00
A10100 210879	10/12/21 429	KOWALSKI CRAIG	3009007451600700	FOOTBALL - 5 VARSITY O	0.00	70.00
A10100 210880	10/12/21 430	SMITH MATTHEW	3009007451600700	FOOTBALL - 5 VARSITY O	0.00	70.00
A10100 210881	10/12/21 431	MOEHRING MATTHEW	3009007451600700	FOOTBALL - 5 VARSITY O	0.00	70.00
A10100 210882	10/12/21 432	COURTRIGHT PHILIP	3009007451600700	FOOTBALL - 5 VARSITY O	0.00	70.00
A10100 210883	10/12/21 433	APPLEGARTH KIMBERLY	3009006453500600	OFFICIALS FOR VOLLEYBA	0.00	60.00
A10100 210884	10/12/21 442	NEWRONES MATT	3009007451600700	SECURITY FOR FOOTBALL	0.00	120.00

POWERSCHOOL DATE: 11/15/2021 TIME: 14:49:30 PAGE NUMBER: 10 NORDONIA CITY SCHOOLS ACCTPA21 CHECK REGISTER - DISBURSEMENT FUND

SELECTION CRITERIA: transact.yr='22' and transact.period='4' ACCOUNTING PERIOD: 5/22

·						
CASH ACCT CHECK NO	ISSUE DT VENDOR	NAME	BUDGET UNIT	DESCRIPTION	SALES TAX	AMOUNT
A10100 210885 A10100 210885 TOTAL CHECK	10/12/21 450110 10/12/21 450110	WHITBRED ROBERT WHITBRED ROBERT	3009007451300700 3009007451300700	3 VARSITY BOYS SOCCER 2 JV BOYS SOCCER OFFIC	0.00 0.00 0.00	40.00 40.00 80.00
A10100 210886	10/12/21 450111	WHITE MICHAEL	3009006453500600	OFFICIALS FOR VOLLEYBA	0.00	60.00
A10100 210887	10/12/21 450498	WILLIAMS CHARLES	3009007451600700	4 FRESHMAN FOOTBALL OF	0.00	40.00
A10100 210888 A10100 210888 TOTAL CHECK	10/12/21 450512 10/12/21 450512			DRIVING RANGE & PRACTI DRIVING RANGE & PRACTI	0.00 0.00 0.00	800.00 800.00 1,600.00
A10100 210889	10/12/21 451	NLANDU TAMBA	3009007453300700	GIRLS' SOCCER OFFICIAL	0.00	80.00
A10100 210890	10/12/21 46	PILLAR RICH	3009007453500700	VOLLEYBALL OFFICIALS F	0.00	75.00
A10100 210891	10/12/21 49	SHAW JOSEPH	3009007453500700	VOLLEYBALL OFFICIALS F	0.00	75.00
A10100 210892 A10100 210892 TOTAL CHECK	10/12/21 501118 10/12/21 501118	ZELVINSKY MARK ZELVINSKY MARK	3009007451300700 3009007451300700	2 JV BOYS SOCCER OFFIC 3 VARSITY BOYS SOCCER	0.00 0.00 0.00	40.00 40.00 80.00
A10100 210893	10/12/21 50546	COPLEY HIGH SCHOOL	3009007455200700	VARSITY BOWLING - TOMA	0.00	150.00
A10100 210894	10/12/21 55283	CROWN TROPHY OF MEDINA	3009007459000717	CRYSTAL THANK YOU TROP	0.00	150.00
A10100 210895	10/12/21 670	PRIME TIME SPORTING GOOD	3009702451200700	BOYS BASKETBALL CAMP -	0.00	478.80
A10100 210896 A10100 210896 TOTAL CHECK	10/12/21 713 10/12/21 713	PINTER MICHAEL PINTER MICHAEL	3009007451300700 3009007451300700	3 VARSITY BOYS SOCCER 2 JV BOYS SOCCER OFFIC	0.00 0.00 0.00	40.00 40.00 80.00
A10100 210897	10/12/21 743	ELLIS ALYSSA	3009007453500700	VOLLEYBALL OFFICIALS F	0.00	50.00
A10100 210898 A10100 210898 TOTAL CHECK	10/12/21 754 10/12/21 754	CMC NEPTUNE LLC CMC NEPTUNE LLC		NEPTUNE GAMETI9ME/GT O NEPTUNE GAMETIME / GT	0.00 0.00 0.00	1,000.00 500.00 1,500.00
A10100 210899	10/12/21 758	MARTIN MARK	3009007453300700	GIRLS' SOCCER OFFICIAL	0.00	60.00
A10100 210900	10/12/21 768	LAUGHLIN HUGH	3009007453500700	VOLLEYBALL OFFICIALS F	0.00	75.00
A10100 210901 A10100 210901 A10100 210901 TOTAL CHECK	10/12/21 78089 10/12/21 78089 10/12/21 78089	DURST III JOHN DURST III JOHN DURST III JOHN	3009006451600600	OFFICIALS FOR FOOTBALL OFFICIALS FOR FOOTBALL OFFICIALS FOR FOOTBALL	0.00 0.00 0.00 0.00	37.00 37.00 37.00 111.00
A10100 210902	10/12/21 787	OHSFSCA	3009007459000717	SOFTBALL CLINIC REGIST	0.00	380.00
A10100 210903 A10100 210903 TOTAL CHECK	10/12/21 790 10/12/21 790	DYE TONY DYE TONY		4 FRESHMAN FOOTBALL OF OFFICIALS FOR FOOTBALL	0.00 0.00 0.00	40.00 37.00 77.00

POWERSCHOOL DATE: 11/15/2021 TIME: 14:49:30 PAGE NUMBER: 11 NORDONIA CITY SCHOOLS ACCTPA21

SELECTION CRITERIA: transact.yr='22' and transact.period='4' ACCOUNTING PERIOD: 5/22

CASH ACCT CHECK NO	ISSUE DT VENDOR	NAME	BUDGET UNIT	DESCRIPTION	SALES TAX	AMOUNT
A10100 210904	10/12/21 791	BURTON WILLIAM	3009006453500600	OFFICIALS FOR VOLLEYBA	0.00	40.00
A10100 210905	10/12/21 792	BUCCI GUIDO	3009007453500700	VOLLEYBALL OFFICIALS F	0.00	115.00
A10100 210906	10/12/21 793	MALONE TIMOTHY	3009007453500700	VOLLEYBALL OFFICIALS F	0.00	50.00
A10100 210907	10/12/21 794	STUCHUL WALLACE	3009007453500700	VOLLEYBALL OFFICIALS F	0.00	115.00
A10100 210908	10/12/21 795	MILLER BRIAN	3009007453500700	VOLLEYBALL OFFICIALS F	0.00	115.00
A10100 210909 A10100 210909 TOTAL CHECK	10/12/21 796 10/12/21 796	ARNETT JOSEPH ARNETT JOSEPH		2 JV BOYS SOCCER OFFIC 3 VARSITY BOYS SOCCER	0.00 0.00 0.00	40.00 40.00 80.00
A10100 210910 A10100 210910 TOTAL CHECK	10/12/21 797 10/12/21 797	SANABRIA ODIR SANABRIA ODIR	3009007451300700 3009007451300700	3 VARSITY BOYS SOCCER 2 JV BOYS SOCCER OFFIC	0.00 0.00 0.00	40.00 40.00 80.00
A10100 210911	10/12/21 798	FINK ERIC	3009007451600700	4 FRESHMAN FOOTBALL OF	0.00	40.00
A10100 210936 A10100 210936 TOTAL CHECK	10/14/21 121844 10/14/21 121844	MATTHEW STRICKLAND MATTHEW STRICKLAND	1261000000000045 1269000000000045	ANNUAL MILEAGE REIMBUR 2021/22 MONTHLY CELL P	0.00 0.00 0.00	96.82 100.00 196.82
A10100 210937 A10100 210937 TOTAL CHECK	10/14/21 129335 10/14/21 129335 10/14/21 129335 10/14/21 129335 10/14/21 129335 10/14/21 129335 10/14/21 129335 10/14/21 129335 10/14/21 129335 10/14/21 129335	GORDON FOOD SERVICE INC	0060000312000041 0060000312000041 0060000312000041 0060000312000041 0060000312000041 0060000312000041 0060000312000041	FOOD AND SUPPLIES USED	0.00 0.00 0.00 0.00 0.00 0.00 0.00 0.0	-32.39 39.71 57.20 109.64 386.34 572.30 1,160.37 1,998.32 2,546.11 4,775.48 11,613.08
A10100 210938	10/14/21 140021	HILTON-COLUMBUS AT EASTO	1113200000000025	HOTEL COST FOR OMLA CO	0.00	197.00
A10100 210939	10/14/21 140021	HILTON-COLUMBUS AT EASTO	1113200000000025	HOTEL COST FOR OMLA CO	0.00	197.00
A10100 210940	10/14/21 14556	JESSICA ARCHER	1269000000000045	2021/22 MONTHLY CELL P	0.00	79.01
A10100 210941 A10100 210941 TOTAL CHECK	10/14/21 158901 10/14/21 158901	IMPACT SOLUTIONS IMPACT SOLUTIONS		EMPLOYEE ASSISTANCE PL 219 CLASSIFIED EMPLOYE	0.00 0.00 0.00	347.60 572.00 919.60
A10100 210942 A10100 210942 TOTAL CHECK	10/14/21 159146 10/14/21 159146	CARRIE HUTCHINSON CARRIE HUTCHINSON		MILEAGE FOR CARRIE HUT 2021/22 MONTHLY CELL P	0.00 0.00 0.00	95.54 100.00 195.54
A10100 210943	10/14/21 202221	MARC KAMINICKI	1269000000000045	2021/22 MONTHLY CELL P	0.00	100.00

POWERSCHOOL DATE: 11/15/2021 TIME: 14:49:30 PAGE NUMBER: 12 NORDONIA CITY SCHOOLS ACCTPA21

SELECTION CRITERIA: transact.yr='22' and transact.period='4' ACCOUNTING PERIOD: 5/22

CASH ACCT CHECK NO	ISSUE DT VENDOR	NAME	BUDGET UNIT	DESCRIPTION	SALES TAX	AMOUNT
A10100 210943 A10100 210943 A10100 210943 TOTAL CHECK	10/14/21 202221 10/14/21 202221 10/14/21 202221	MARC KAMINICKI MARC KAMINICKI MARC KAMINICKI	0189004419000400	MILEAGE REIMBURSEMENT 2021-2022 SCHOOL YEAR 2021-2022 SCHOOL YEAR	0.00 0.00 0.00 0.00	133.28 95.22 100.00 428.50
A10100 210944 A10100 210944 A10100 210944 TOTAL CHECK	10/14/21 20512 10/14/21 20512 10/14/21 20512	B & H PHOTO VIDEO B & H PHOTO VIDEO B & H PHOTO VIDEO	111300000070025	BLACKMAGIC DESIGN ATEM RODE WIRELESS GO - COM DJI OSMO MOBILE 3 SMAR	0.00 0.00 0.00 0.00	1,485.00 192.79 158.00 1,835.79
A10100 210945 A10100 210945 TOTAL CHECK	10/14/21 2131 10/14/21 2131	ADLER TEAM SPORTS ADLER TEAM SPORTS		NORDONIA STAFF VESTS 1/4 FULL ZIP JACKS LE	0.00 0.00 0.00	1,991.00 1,280.00 3,271.00
A10100 210946 A10100 210946 A10100 210946 A10100 210946 A10100 210946 TOTAL CHECK	10/14/21 261100 10/14/21 261100 10/14/21 261100 10/14/21 261100 10/14/21 261100	NASCO NASCO NASCO NASCO NASCO	1111002000020000 1111000000020000 1111000000020000	ART SUPPLIES, SEE ATTA ART SUPPLIES, SEE ATTA PAPER DRWNG 60# 18X24, CLAY EARTHENWARE RED 5 ESTIMATED SHIPPING/HAN	0.00 0.00 0.00 0.00 0.00 0.00	66.85 1,469.34 78.32 125.60 92.12 1,832.23
A10100 210947 A10100 210947 A10100 210947 TOTAL CHECK	10/14/21 262241 10/14/21 262241 10/14/21 262241	SUMMIT EDUCATIONAL SERVI SUMMIT EDUCATIONAL SERVI SUMMIT EDUCATIONAL SERVI	1212400000000035	1:1 SIGN LANGUAGE INTE	0.00 0.00 0.00 0.00	1,859.31 2,195.41 3,074.66 7,129.38
A10100 210948	10/14/21 262397	NEWSELA, INC.	1112000000000025	NEWSELA ELA - TEACHER	0.00	1,650.00
A10100 210949	10/14/21 278004 10/14/21 278004	STAPLES, INC.	111300000070007 111200000060002 111200000060002 111200000060002 111200000060002 111200000060002 111200000060002 111200000060000 112491900070000 112491900070000 1112011000600000 11120110000600000 11120110000600000 11120110000600003 1112000000600003 1112000000600003 1112000000600003 1112000000600003 1112000000600003 1112000000600003 1112000000600003	DRY ERASE MARKERS SANDWICH BAGS CONSTRUCTION PAPER ASS MARKERS ASSORTED GALLON BAGS SPECIAL ED CLASSROOM S SPECIAL ED CLASSROOM S ADJUSTABLE DESK FOR HS CHALK ERASE MARKERS DRY ERASE MARKERS DRY ERASE MARKERS DRY ERASE MARKERS DRY ERASE CLEANER FLIP CHART DRY ERASE CLEANER LOCK & DUST BROOM STORAGE CADDYS CONSTRUCTION PAPER 12 CONTRUCTION PAPER ASSP FLIP CHART PERMANENT M	0.00 0.00 0.00 0.00 0.00 0.00 0.00 0.0	345.47 159.36 17.99 14.29 21.19 2.98 59.39 21.98 11.99 1,126.32 289.99 44.49 5.72 51.49 2.86 38.07 18.29 9.69 15.49 8.79 23.49 82.98

POWERSCHOOL DATE: 11/15/2021 TIME: 14:49:30 PAGE NUMBER: 13 NORDONIA CITY SCHOOLS ACCTPA21

SELECTION CRITERIA: transact.yr='22' and transact.period='4' ACCOUNTING PERIOD: 5/22

CASH ACCT CHECK NO ISSUE DT	VENDOR NAME	BUDGET UNITDESCRIPTION	- SALES TAX	AMOUNT
A10100 210949 10/14/21	278004 STAPLES, INC.	1111000000011400 AVERY COLOR CODING LAI 1111000000011400 OXFORD UNRULED INDEX O 1111000000011400 OXFORD UNRULED INDEX O 111100000011400 OXFORD UNRULED INDEX O 111100000011400 OXFORD UNRULED INDEX O 1111000000110000 3 HOLE PUNCH 111100000010000 TAB DIVIDERS 111100000010000 SHEET PROTECTORS, CAR 111100000010000 YELLOW FILE FOLDERS 111100000010000 ASSORTED COLOR FILE FOLDERS 111100000010000 DUCK CLEAR PACKING TAI 111100000010000 SECURITY EASY CLOSE # 111100000010000 SECURITY EASY CLOSE # 111100000010000 SHARPIE FLIP CHART MAI 2009123467000700 SUPPLIES FOR SENIOR CI	0.00 0.00 0.00 0.00 0.00 0.00 0.00 0.0	6.99 12.58 9.98 8.58 4.38 18.98 24.90 45.99 20.74 18.99 38.38 41.98 30.58 17.73 31.99 6.59 43.95 11.99 12.79 12.99 14.99 14.99 14.99 25.98 39.49 418.12 3,344.41
A10100 210950 10/14/21 A10100 210950 10/14/21 TOTAL CHECK	288793 OMNI CHEER 288793 OMNI CHEER	3009006455300600 AC338 CHASE JUMBO HAII 3009006455300600 ESTIMATED SHIPPING/HAI		77.87 10.00 87.87
A10100 210951 10/14/21	301273 RACHEL WIXEY & ASSOC.	1110000000000050 SUBSTITUTE TEACHERS S	0.00	7,705.08
A10100 210952 10/14/21 A10100 210952 10/14/21 TOTAL CHECK		1269000000000045 2021/22 MONTHLY CELL 0060000312000041 MILEAGE REIMBURSEMENT		45.00 42.11 87.11
A10100 210953 10/14/21	351091 RIPCHO STUDIO INC.	0189002419000200 EXTRA YEARBOOKS FOR S	σ 0.00	270.00
A10100 210954 10/14/21	357901 BRYAN RUDOWSKY	126900000000045 2021/22 MONTHLY CELL	0.00	100.00
A10100 210955 10/14/21 A10100 210955 10/14/21 A10100 210955 10/14/21 A10100 210955 10/14/21 TOTAL CHECK	357972 ROTARY CLUB OF NORDONIA 357972 ROTARY CLUB OF NORDONIA	A 1221200000000025 2ND QTR OCT-DEC MEETI A 1241600000000035 MEALS (\$120.00 QUARTE A 1241100000000002 ROTARY LUNCH FOR JOE A 1242100000070000 QUARTERLY ROTARY INTE	0.00	120.00 120.00 120.00 120.00 480.00
A10100 210956 10/14/21 A10100 210956 10/14/21 TOTAL CHECK		1296000000000013 MILEAGE 2021-2022 1269000000000045 2021/22 MONTHLY CELL	0.00 0.00 0.00	74.93 100.00 174.93
A10100 210957 10/14/21	360002 STEPHEN T RUTHERFORD	1269000000000045 2021/22 MONTHLY CELL	0.00	100.00

POWERSCHOOL DATE: 11/15/2021 TIME: 14:49:30 PAGE NUMBER: 14 NORDONIA CITY SCHOOLS ACCTPA21 CHECK REGISTER - DISBURSEMENT FUND

SELECTION CRITERIA: transact.yr='22' and transact.period='4' ACCOUNTING PERIOD: 5/22

CASH ACCT CHECK NO	ISSUE DT VENDOR	NAME	BUDGET UNIT	DESCRIPTION	SALES TAX	AMOUNT
A10100 210957 TOTAL CHECK	10/14/21 360002	STEPHEN T RUTHERFORD	1296000000000013	MILEAGE 2021-2022	0.00 0.00	101.98 201.98
A10100 210958	10/14/21 36141	ANTHONY BUCKLER	1269000000000045	2021/22 MONTHLY CELL P	0.00	100.00
A10100 210959	10/14/21 364781	SCHNEIDER TERRY	1270000000000045	ESTIMATE FOR SECURITY	0.00	150.00
A10100 210960 A10100 210960 A10100 210960 A10100 210960 TOTAL CHECK	10/14/21 372209 10/14/21 372209 10/14/21 372209 10/14/21 372209	CAROL SIDES TONSING CAROL SIDES TONSING CAROL SIDES TONSING CAROL SIDES TONSING	1242100000020000 1269000000000045	MISC ADMIN OFFICE SUPP MISC ADMIN OFFICE SUPP 2021/22 MONTHLY CELL P ADMIN SUPPLIES, MISC O	0.00 0.00 0.00 0.00 0.00	4.33 15.00 100.00 48.24 167.57
A10100 210961	10/14/21 372599	CHRISTOPHER SIMMONS	2009025411000700	CASH ADVANCE FOR SUPPL	0.00	700.00
A10100 210962	10/14/21 372599	CHRISTOPHER SIMMONS	2009025411000700	CASH ADVANCE FOR CONCE	0.00	150.00
A10100 210963	10/14/21 374052	SHON SMITH	1269000000000045	2021/22 MONTHLY CELL P	0.00	100.00
A10100 210964	10/14/21 376922	BRYAN SEWARD	1269000000000045	2021/22 MONTHLY CELL P	0.00	100.00
A10100 210965	10/14/21 376975	SOUTHGATE LOCK AND SECUR	1270000000070045	LOCKSET ASSEMBLY FOR N	0.00	850.00
A10100 210966 A10100 210966 TOTAL CHECK	10/14/21 379168 10/14/21 379168	TODD STUART TODD STUART		2021/22 MONTHLY CELL P MILEAGE FOR JULY - DEC	0.00 0.00 0.00	100.00 60.65 160.65
A10100 210967 A10100 210967 TOTAL CHECK	10/14/21 388000 10/14/21 388000	TREASURER OF STATE OF OH TREASURER OF STATE OF OH			0.00 0.00 0.00	6,150.00 4,330.00 10,480.00
A10100 210968	10/14/21 401520	U. S. POSTMASTER	1242100000010000	ROLL OF 100 POSTAGE ST	0.00	232.00
A10100 210969 A10100 210969 A10100 210969 TOTAL CHECK	10/14/21 402031 10/14/21 402031 10/14/21 402031	UNIVERSITY HOSPITALS HEA UNIVERSITY HOSPITALS HEA UNIVERSITY HOSPITALS HEA	1213900000000050	PRE-EMPLOYMENT DRUG TE	0.00 0.00 0.00 0.00	48.00 48.00 864.00 960.00
A10100 210970 A10100 210970 TOTAL CHECK	10/14/21 450006 10/14/21 450006	WILSON LANGUAGE TRAINING WILSON LANGUAGE TRAINING			0.00 0.00 0.00	192.60 15.41 208.01
A10100 210971	10/14/21 450986	RICHARD WOLF JR	1269000000000045	2021/22 MONTHLY CELL P	0.00	100.00
A10100 210972	10/14/21 452003	CASEY WRIGHT	1269000000000045	2021/22 MONTHLY CELL P	0.00	100.00
A10100 210973	10/14/21 45570	REGINA CHRISTY	3009751460000700	FODD AND SUPPLIES FOR	0.00	212.42
A10100 210974 A10100 210974 A10100 210974 TOTAL CHECK	10/14/21 45673 10/14/21 45673 10/14/21 45673	JOSEPH P CLARK JOSEPH P CLARK JOSEPH P CLARK	1241100000000050	2021/22 MONTHLY CELL P MILEAGE FOR JOE CLARK MEETINGS & TRAVEL EXPE	0.00 0.00 0.00 0.00	100.00 388.08 9.98 498.06

POWERSCHOOL DATE: 11/15/2021 TIME: 14:49:30 PAGE NUMBER: 15 NORDONIA CITY SCHOOLS ACCTPA21 CHECK REGISTER - DISBURSEMENT FUND

SELECTION CRITERIA: transact.yr='22' and transact.period='4' ACCOUNTING PERIOD: 5/22

CASH ACCT CHE	CK NO	ISSUE DT	VENDOR	NAME	BUDGET UNIT	DESCRIPTION	SALES TAX	AMOUNT
A10100 210	.0975	10/14/21	45861	AARON COLEMAN	111300000070007	PURCHASE OF LAB SUPPLI	0.00	28.77
A10100 210 A10100 210 A10100 210 A10100 210 A10100 210	.0976 .0976 .0976 .0976 .0976	10/14/21 10/14/21 10/14/21 10/14/21 10/14/21 10/14/21 10/14/21	49949 49949 49949 49949	CONCRETE DIMENSIONS INC	127000000090045 1270000000070045 1270000000000045 1270000000000045 1270000000060045	LANDSCAPE REPAIR - SID INSTALL CONCRETE PAD I INSTALL FROST PAD OUTS INSTALL NEW CHILLER PA REMOVE 2 BOTTOM STEPS INSTALLATION OF TAKE O INSTALL NEW BLEACHER P	0.00 0.00 0.00 0.00 0.00 0.00 0.00	2,500.00 10,490.00 5,375.00 4,945.00 2,625.00 1,325.00 2,992.50 30,252.50
A10100 210	.0977	10/14/21	53003	KRISTEN COTTRELL	1269000000000045	2021/22 MONTHLY CELL P	0.00	92.92
A10100 210	.0978	10/14/21 10/14/21 10/14/21	565	ESC OF LAKE ERIE WEST ESC OF LAKE ERIE WEST ESC OF LAKE ERIE WEST	1242100000070000	ADMINISTRATOR OTES 2.0 ADMINISTRATION OTES 2. ADMINISTRATION OTES 2.	0.00 0.00 0.00 0.00	90.00 90.00 90.00 270.00
A10100 210	.0979	10/14/21	654	PAYSCHOOLS	1251000000000000	ANNUAL RENTAL OF PAYME	0.00	1,939.71
A10100 210 A10100 210	.0980 .0980	10/14/21 10/14/21 10/14/21 10/14/21	69725 69725	CITY OF CLEVELAND DIV. O CITY OF CLEVELAND DIV. O CITY OF CLEVELAND DIV. O CITY OF CLEVELAND DIV. O	1270000000020045 1270000000040045	DISTRICT WATER CHARGES DISTRICT WATER CHARGES	0.00 0.00 0.00 0.00 0.00	67.20 67.20 67.20 67.20 268.80
A10100 210	.0981	10/14/21	705	MATTHEW BROWN	1269000000000045	2021/22 MONTHLY CELL P	0.00	36.49
A10100 210	.0982	10/14/21	7052	AKRON CHILDREN'S HOSPITA	121340000000035	NURSING CONTRACT 2021-	0.00	6,131.24
A10100 210	.0983 .0983 .0983 .0983 .0983 .0983 .0983	10/14/21 10/14/21 10/14/21 10/14/21 10/14/21 10/14/21 10/14/21 10/14/21 10/14/21	735 735 735 735 735 735 735 735 735	WINSOR LEARNING, INC.	1111000000000025 1111000000000025 11110000000000	110-1600 LET'S PLAY LE 130-4200 SOUND CARD DE 120-4000 LETTER AND NU 120-2000 MANIPULATIVES EST S & H 260-1600 SONDAY SYSTEM 220-7051 3 SETS EACH 220-7001 1 SET EAC	0.00 0.00 0.00 0.00 0.00 0.00 0.00 0.0	295.00 1,095.00 45.00 195.00 199.00 182.90 5,580.00 995.00 365.00 574.00 9,525.90
A10100 210	.0984	10/14/21	748	DELTAMATH SOLUTIONS INC.	111300000000025	DELTA MATH TEACHER SUB	0.00	190.00
A10100 210	.0985	10/14/21	777	MATTHEW M. GRAMS	5079921276000045	ESTIMATE FOR SECURITY	0.00	200.00
A10100 210	.0986	10/14/21	786	JORDAN PETSCHE	1270000000000045	ESTIMATE FOR SECURITY	0.00	150.00
A10100 210	.0987	10/14/21	788	VIRGINIA SHULL	111300000011625	COLLEGE CREDIT PLUS TE	0.00	104.99
A10100 210	.0988	10/14/21	789	JENNIFER CEFARATTI	1294900000000050	ADDITIONAL PO REF #325	0.00	25.00

POWERSCHOOL DATE: 11/15/2021 TIME: 14:49:30 PAGE NUMBER: 16 NORDONIA CITY SCHOOLS ACCTPA21 CHECK REGISTER - DISBURSEMENT FUND

SELECTION CRITERIA: transact.yr='22' and transact.period='4' ACCOUNTING PERIOD: 5/22

A10100 210989 10/14/21 81707 ROBERT T ECKENRODE II 1269000000000045 2021/22 MONTHLY CELL P 0.00 7.9 101010 210990 10/14/21 82870 EDUCATION ALTERNATIVES 5169922124900001 TUITION FOR J. SNOPEL 0.00 7.9 238.4 A10100 210991 10/14/21 859091 ZANER-BLOSER INC. 1111000000010025 9781453117972 HANDWRIT 0.00 320.0 A10100 210991 10/14/21 859091 ZANER-BLOSER INC. 1111000000010025 EST S & H 0.00 77.0 A10100 210991 10/14/21 859091 ZANER-BLOSER INC. 1111000000010025 EST S & H 0.00 327.0 A10100 210992 10/19/21 121835 GAYDOS DALE 300907453500700 VOLLEYBALL OFFICIALS F 0.00 125.0 A10100 210993 10/19/21 159006 HUDSON HIGH SCHOOL 3009006452300600 REGISTRATION FOR MIDDL 0.00 118.0 A10100 210994 10/19/21 182700 JENKINS BILL 300907453500700 VOLLEYBALL OFFICIALS F 0.00 50.0 A10100 210995 10/19/21 20018 BERRY GEORGE 3009007453500700 VOLLEYBALL OFFICIALS F 0.00 75.0 A10100 210996 10/19/21 2131 ADLER TEAM SPORTS 3009702451200700 SCOREBOOKS 0.00 17.8 A10100 210996 10/19/21 2131 ADLER TEAM SPORTS 3009702451200700 SCOREBOOKS 0.00 42.0 A10100 210996 10/19/21 2131 ADLER TEAM SPORTS 300907451500700 SCOREBOOKS 0.00 42.0 A10100 210996 10/19/21 2131 ADLER TEAM SPORTS 300907451500700 SCOREBOOKS 0.00 42.0 A10100 210996 10/19/21 2131 ADLER TEAM SPORTS 300907451600700 SCOREBOOKS 0.00 42.0 A10100 210996 10/19/21 2131 ADLER TEAM SPORTS 300907451600700 SCOREBOOKS 0.00 42.0 A10100 210996 10/19/21 2131 ADLER TEAM SPORTS 300907451600700 SCOREBOOKS 0.00 42.0 A10100 210996 10/19/21 2131 ADLER TEAM SPORTS 300907451600700 SCOREBOOKS 0.00 42.0 A10100 210996 10/19/21 2131 ADLER TEAM SPORTS 300907451600700 SCOREBOOKS 0.00 42.0 A10100 210996 10/19/21 2131 ADLER TEAM SPORTS 300907451600700 SCOREBOOKS 0.00 42.0 A10100 210996 10/19/21 2131 ADLER TEAM SPORTS 300907451600700 SCOREBOOKS 0.00 42.0 A10100 210996 10/19/21 2131 ADLER TEAM SPORTS 300907451600700 SCOREBOOKS 0.00 42.0 A10100 210996 10/19/21 2131 ADLER TEAM SPORTS 30090745100700 CUSTOM HOCKEY SCOKE 25 0.00 432.0 A10100 210996 10/19/21 2131 ADLER TEAM SPORTS 30090745100700 CUSTOM HOCKEY SCOKE 25 0.00 432.0 A10100	CASH ACCT CHECK NO	ISSUE DT VENDOR	NAME	BUDGET UNIT	DESCRIPTION	SALES TAX	AMOUNT
A10100 210991 10/14/21 859091 ZANER-BLOSER INC. 111100000010025 9781453117972 HANDWRIT 0.00 27.0 27	A10100 210989 A10100 210989	10/14/21 81707	ROBERT T ECKENRODE II	1269000000000045	2021/22 MONTHLY CELL P	0.00 0.00	130.48 100.00 7.98 238.46
ADDITION 210992 10/14/21 859091 ZANER-BLOSER INC. 111100000010025 EST S & H 0.00 327.0	A10100 210990	10/14/21 82870	EDUCATION ALTERNATIVES	5169922124900000	TUITION FOR J. SNOPEL	0.00	4,158.00
A10100 210994 10/19/21 182700 JENKINS BILL 3009007453500700 VOLLEYBALL OFFICIALS F 0.00 50.0 A10100 210995 10/19/21 20018 BERRY GEORGE 3009007453500700 VOLLEYBALL OFFICIALS F 0.00 75.0 A10100 210996 10/19/21 2131 ADLER TEAM SPORTS 300907453500700 VOLLEYBALL OFFICIALS F 0.00 359.7 A10100 210996 10/19/21 2131 ADLER TEAM SPORTS 3009702451200700 BOYS BASKETBALL - 0.00 359.7 A10100 210996 10/19/21 2131 ADLER TEAM SPORTS 3009702451200700 SCOREBOOKS 0.00 17.8 A10100 210996 10/19/21 2131 ADLER TEAM SPORTS 300907451600700 FOOTBALL KNEE PADS 0.00 17.8 A10100 210996 10/19/21 2131 ADLER TEAM SPORTS 3009007451600700 SCRIMMAGE VESTS 0.00 99.0 A10100 210996 10/19/21 2131 ADLER TEAM SPORTS 3009007451600700 SCRIMMAGE VESTS 0.00 99.0 A10100 210996 10/19/21 2131 ADLER TEAM SPORTS 3009007451600700 SCRIMMAGE VESTS 0.00 99.0 A10100 210996 10/19/21 2131 ADLER TEAM SPORTS 3009007451600700 SCRIMMAGE VESTS 0.00 152.0 A10100 210996 10/19/21 2131 ADLER TEAM SPORTS 3009007452400700 BOYS GOLF - EMBROIDERY 0.00 152.0 A10100 210996 10/19/21 2131 ADLER TEAM SPORTS 3009007452400700 BOYS GOLF - EMBROIDERY 0.00 152.0 A10100 210996 10/19/21 2131 ADLER TEAM SPORTS 3009007452400700 BORBROIDERY 0.00 FEED OF STAN SPORTS 3009007452400700 BOYS GOLF - EMBROIDERY 0.00 152.0 A10100 210996 10/19/21 2131 ADLER TEAM SPORTS 3009007452400700 BORBROIDERY 0.00 152.0 A10100 210996 10/19/21 2131 ADLER TEAM SPORTS 3009007451700700 CUSTOM HOCKEY JERSEY 2 0.00 3.750.0 A10100 210996 10/19/21 2131 ADLER TEAM SPORTS 3009007451700700 CUSTOM HOCKEY JERSEY 2 0.00 3.750.0 A10100 210996 10/19/21 2131 ADLER TEAM SPORTS 3009007451700700 CUSTOM HOCKEY JERSEY 2 0.00 850.0 A10100 210996 10/19/21 2131 ADLER TEAM SPORTS 3009007451300700 SCORE ROWS 50CKS CR - GAME S 0.00 13.0 A10100 210996 10/19/21 2131 ADLER TEAM SPORTS 3009007451300700 SCORE ROWS SOCKER - GAME S 0.00 13.0 A10100 210996 10/19/21 2131 ADLER TEAM SPORTS 3009007451300700 SCORE ROWS SOCKER - GAME S 0.00 13.0 A10100 210996 10/19/21 2131 ADLER TEAM SPORTS 3009007451300700 SCORE ROWS SOCKER - GAME S 0.0	A10100 210991					0.00	300.00 27.00 327.00
A10100 210995 10/19/21 2131 ADLER TEAM SPORTS 3009007453500700 VOLLEYBALL OFFICIALS F 0.00 75.00 A10100 210996 10/19/21 2131 ADLER TEAM SPORTS 3009007453500700 VOLLEYBALL OFFICIALS F 0.00 359.7 A10100 210996 10/19/21 2131 ADLER TEAM SPORTS 3009702451200700 SOCREBOOKS 0.00 17.8 A10100 210996 10/19/21 2131 ADLER TEAM SPORTS 3009702451200700 SCOREBOOKS 0.00 17.8 A10100 210996 10/19/21 2131 ADLER TEAM SPORTS 3009007451600700 FOOTBALL KNEE PADS 0.00 42.0 A10100 210996 10/19/21 2131 ADLER TEAM SPORTS 3009007451600700 SCRIMMAGE VESTS 0.00 99.0 A10100 210996 10/19/21 2131 ADLER TEAM SPORTS 3009007451600700 SCRIMMAGE VESTS 0.00 44.0 A10100 210996 10/19/21 2131 ADLER TEAM SPORTS 3009007451600700 BOYS GOLF - EMBROIDERY 0.00 152.0 A10100 210996 10/19/21 2131 ADLER TEAM SPORTS 3009007452400700 BOYS GOLF - EMBROIDERY 0.00 152.0 A10100 210996 10/19/21 2131 ADLER TEAM SPORTS 3009007452400700 EMBROIDERY NO GREEN/BL 0.00 152.0 A10100 210996 10/19/21 2131 ADLER TEAM SPORTS 3009007452400700 CBMBROIDERY NO GREEN 0.00 152.0 A10100 210996 10/19/21 2131 ADLER TEAM SPORTS 3009007452400700 CBMBROIDERY NO GREEN 0.00 152.0 A10100 210996 10/19/21 2131 ADLER TEAM SPORTS 3009007451700700 CUSTOM HOCKEY SOCKS 25 0.00 3,750.0 A10100 210996 10/19/21 2131 ADLER TEAM SPORTS 3009007451700700 CUSTOM HOCKEY SOCKS 25 0.00 3,750.0 A10100 210996 10/19/21 2131 ADLER TEAM SPORTS 3009007451700700 CUSTOM HOCKEY SOCKS 25 0.00 3,750.0 A10100 210996 10/19/21 2131 ADLER TEAM SPORTS 3009007451700700 SOCKE MOCKEY SOCKS 25 0.00 3,750.0 A10100 210996 10/19/21 2131 ADLER TEAM SPORTS 3009007451700700 SOCKE MOCKEY SOCKS 25 0.00 3,750.0 A10100 210996 10/19/21 2131 ADLER TEAM SPORTS 300900745100700 SOCKE MOCKEY SOCKS 25 0.00 423.0 A10100 210996 10/19/21 2131 ADLER TEAM SPORTS 300900745100700 SOCKE MESTS 1 PAIR 0.00 423.0 A10100 210996 10/19/21 2131 ADLER TEAM SPORTS 300900745100700 SOCKE MESTS 1 PAIR 0.00 423.0 A10100 210996 10/19/21 2131 ADLER TEAM SPORTS 300900745100700 SOCKER MESTS 1 DAIR 0.00 423.0 A10100 210996 10/19/21 2131 ADLER TEAM SPORTS 300900745100700 SOCKER	A10100 210992	10/19/21 121835	GAYDOS DALE	3009007453500700	VOLLEYBALL OFFICIALS F	0.00	115.00
A10100 210996 10/19/21 2131 ADLER TEAM SPORTS 300907451200700 SCOREBOOKS 0.00 17.8 A10100 210996 10/19/21 2131 ADLER TEAM SPORTS 300907451600700 FOOTBALL KNEE PADS 0.00 42.0 A10100 210996 10/19/21 2131 ADLER TEAM SPORTS 300907451600700 SCOREBOOKS 0.00 42.0 A10100 210996 10/19/21 2131 ADLER TEAM SPORTS 300907451600700 SCOREBOOKS 0.00 42.0 A10100 210996 10/19/21 2131 ADLER TEAM SPORTS 3009007451600700 SCOREBOOKS 0.00 42.0 A10100 210996 10/19/21 2131 ADLER TEAM SPORTS 3009007451600700 SCOREBOOKS 0.00 42.0 A10100 210996 10/19/21 2131 ADLER TEAM SPORTS 3009007451600700 SCOREBOOKS 0.00 44.0 A10100 210996 10/19/21 2131 ADLER TEAM SPORTS 3009007452400700 BOVS GOLF - EMBROIDERY 0.00 152.0 A10100 210996 10/19/21 2131 ADLER TEAM SPORTS 3009007452400700 BOVS GOLF - EMBROIDERY 0.00 152.0 A10100 210996 10/19/21 2131 ADLER TEAM SPORTS 3009007452400700 BOVS GOLF - EMBROIDERY 0.00 152.0 A10100 210996 10/19/21 2131 ADLER TEAM SPORTS 3009007452400700 BONS GOLF - EMBROIDERY 0.00 152.0 A10100 210996 10/19/21 2131 ADLER TEAM SPORTS 3009007452400700 EMBROIDERY 0N GREEN/BL 0.00 152.0 A10100 210996 10/19/21 2131 ADLER TEAM SPORTS 3009007451700700 CUSTOM HOCKEY JERSEY 2 0.00 3,750.0 A10100 210996 10/19/21 2131 ADLER TEAM SPORTS 3009007451700700 CUSTOM HOCKEY SOCKS 25 0.00 3,750.0 A10100 210996 10/19/21 2131 ADLER TEAM SPORTS 3009007453000700 SCOKEROOKS 0.00 423.0 A10100 210996 10/19/21 2131 ADLER TEAM SPORTS 3009007453000700 SCOKEROOKS 0.00 423.0 A10100 210996 10/19/21 2131 ADLER TEAM SPORTS 3009007453000700 SOCKER (M) 40 FOREST/ 4 0.00 920.0 A10100 210996 10/19/21 2131 ADLER TEAM SPORTS 3009007453000700 SOCKER NETS 1 PAIR 0.00 120.0 A10100 210996 10/19/21 2131 ADLER TEAM SPORTS 3009007453000700 SOCKER NETS 1 PAIR 0.00 120.0 A10100 210996 10/19/21 2131 ADLER TEAM SPORTS 3009007453000700 SOCKER NETS 1 PAIR 0.00 120.0 A10100 210996 10/19/21 2131 ADLER TEAM SPORTS 3009007453000700 SOCKER NETS 0.00 120.0 A10100 210996 10/19/21 2131 ADLER TEAM SPORTS 3009007453000700 SOCKER NETS 0.00 120.0 A10100 210996 10/19/21 2131 ADLER TEAM SPORTS 300900	A10100 210993	10/19/21 159006	HUDSON HIGH SCHOOL	3009006452300600	REGISTRATION FOR MIDDL	0.00	118.00
A10100 210996 10/19/21 2131 ADLER TEAM SPORTS 3009702451200700 BOYS BASKETBALL - 0.00 359.7 A10100 210996 10/19/21 2131 ADLER TEAM SPORTS 3009702451200700 SCOREBOOKS 0.00 17.8 A10100 210996 10/19/21 2131 ADLER TEAM SPORTS 300907451600700 FOOTBALL KNEE PADS 0.00 42.0 A10100 210996 10/19/21 2131 ADLER TEAM SPORTS 3009007451600700 FOOTBALL KNEE PADS 0.00 42.0 A10100 210996 10/19/21 2131 ADLER TEAM SPORTS 3009007451600700 FOOTBALL KNEE PADS 0.00 44.0 A10100 210996 10/19/21 2131 ADLER TEAM SPORTS 3009007451600700 KNEE PADS 0.00 44.0 A10100 210996 10/19/21 2131 ADLER TEAM SPORTS 3009007452400700 BOYS GOLF - EMBROIDERY 0.00 152.0 A10100 210996 10/19/21 2131 ADLER TEAM SPORTS 3009007452400700 BOYS GOLF - EMBROIDERY 0.00 152.0 A10100 210996 10/19/21 2131 ADLER TEAM SPORTS 3009007452400700 BOYS GOLF - EMBROIDERY 0.00 152.0 A10100 210996 10/19/21 2131 ADLER TEAM SPORTS 3009007452400700 BOYS GOLF - EMBROIDERY 0.00 152.0 A10100 210996 10/19/21 2131 ADLER TEAM SPORTS 3009007452400700 EMBROIDERY ON GREEN 0.00 152.0 A10100 210996 10/19/21 2131 ADLER TEAM SPORTS 3009007453700700 CUSTOM HOCKEY JERSEY 2 0.00 3,750.0 A10100 210996 10/19/21 2131 ADLER TEAM SPORTS 3009007453700700 CUSTOM HOCKEY SOCKS 25 0.00 850.0 A10100 210996 10/19/21 2131 ADLER TEAM SPORTS 3009007453300700 SCOREBOOKS 0.00 13.0 A10100 210996 10/19/21 2131 ADLER TEAM SPORTS 3009007453300700 SCOKES (M) 40 FOREST 4 0.00 120.0 A10100 210996 10/19/21 2131 ADLER TEAM SPORTS 3009007453300700 SOCKS (M) 40 FOREST 4 0.00 120.0 A10100 210996 10/19/21 2131 ADLER TEAM SPORTS 3009007453300700 SOCKS (M) 40 FOREST 4 0.00 120.0 A10100 210996 10/19/21 2131 ADLER TEAM SPORTS 3009007453300700 SOCKS (M) 40 FOREST 4 0.00 120.0 A10100 210996 10/19/21 2131 ADLER TEAM SPORTS 3009007453300700 SOCKS (M) 40 FOREST 4 0.00 120.0 A10100 210996 10/19/21 2131 ADLER TEAM SPORTS 300900745300700 SOCKS (M) 40 FOREST 4 0.00 120.0 A10100 210996 10/19/21 2131 ADLER TEAM SPORTS 3009007451300700 SOCKS (M) 40 FOREST 4 0.00 120.0 A10100 210996 10/19/21 2131 ADLER TEAM SPORTS 3009007451600700 CUSTOM HELMET D	A10100 210994	10/19/21 182700	JENKINS BILL	3009007453500700	VOLLEYBALL OFFICIALS F	0.00	50.00
A10100 210996 10/19/21 2131 ADLER TEAM SPORTS 300907451200700 SCOREBOOKS 0.00 12.8 A10100 210996 10/19/21 2131 ADLER TEAM SPORTS 300907451600700 FOOTBALL KNEE PADS 0.00 42.0 A10100 210996 10/19/21 2131 ADLER TEAM SPORTS 3009007451600700 SCRIMMAGE VESTS 0.00 99.0 A10100 210996 10/19/21 2131 ADLER TEAM SPORTS 3009007451600700 SCRIMMAGE VESTS 0.00 44.0 A10100 210996 10/19/21 2131 ADLER TEAM SPORTS 3009007451600700 BOYS GOLF - EMBROIDERY 0.00 152.0 A10100 210996 10/19/21 2131 ADLER TEAM SPORTS 3009007452400700 BOYS GOLF - EMBROIDERY 0.00 152.0 A10100 210996 10/19/21 2131 ADLER TEAM SPORTS 3009007452400700 EMBROIDERY ON GREEN/BL 0.00 152.0 A10100 210996 10/19/21 2131 ADLER TEAM SPORTS 3009007452400700 EMBROIDERY ON GREEN 0.00 152.0 A10100 210996 10/19/21 2131 ADLER TEAM SPORTS 3009007451700700 CUSTOM HOCKEY JERSEY 2 0.00 3,750.0 A10100 210996 10/19/21 2131 ADLER TEAM SPORTS 3009007451700700 CUSTOM HOCKEY JERSEY 2 0.00 850.0 A10100 210996 10/19/21 2131 ADLER TEAM SPORTS 3009007453300700 GIRLS SOCCER - GAME S 0.00 423.0 A10100 210996 10/19/21 2131 ADLER TEAM SPORTS 3009007453300700 SOCKS (M) 40 FOREST/ 4 0.00 920.0 A10100 210996 10/19/21 2131 ADLER TEAM SPORTS 3009007453300700 SOCKS (M) 40 FOREST/ 4 0.00 920.0 A10100 210996 10/19/21 2131 ADLER TEAM SPORTS 3009007453300700 SOCKE ROSTS 1 PAIR 0.00 120.0 A10100 210996 10/19/21 2131 ADLER TEAM SPORTS 3009007453300700 SOCKER NETS 1 PAIR 0.00 120.0 A10100 210996 10/19/21 2131 ADLER TEAM SPORTS 3009007453300700 SOCKER NETS 1 PAIR 0.00 120.0 A10100 210996 10/19/21 2131 ADLER TEAM SPORTS 3009007453300700 SOCKER NETS 1 PAIR 0.00 120.0 A10100 210996 10/19/21 2131 ADLER TEAM SPORTS 3009007453300700 SOCKER NETS 1 PAIR 0.00 120.0 A10100 210996 10/19/21 2131 ADLER TEAM SPORTS 300900745300700 SOCKER NETS 1 PAIR 0.00 120.0 A10100 210996 10/19/21 2131 ADLER TEAM SPORTS 300900745300700 SOCKER NETS 0.00 13.0 A10100 210996 10/19/21 2131 ADLER TEAM SPORTS 3009007451300700 SOCKER NETS 0.00 120.0 A10100 210996 10/19/21 2131 ADLER TEAM SPORTS 3009007451600700 FOOTBALL - STAMPED GAM 0.00 1.439	A10100 210995	10/19/21 20018	BERRY GEORGE	3009007453500700	VOLLEYBALL OFFICIALS F	0.00	75.00
A10100 210996 10/19/21 2131 ADLER TEAM SPORTS 3009007451600700 HEX GIRDLES 0.00 599.2	A10100 210996	10/19/21 2131 10/19/21 2131	ADLER TEAM SPORTS	3009702451200700 3009007451600700 3009007451600700 3009007451600700 3009007452400700 3009007452400700 3009007451700700 3009007453300700 3009007453300700 3009007453300700 3009007453300700 3009007453300700 3009007453300700 3009007453300700 3009007451300700 3009007451600700 3009007451600700 3009007451600700 3009007451600700 3009007451600700 3009007451600700 3009007451600700 3009007451600700 3009007451600700 3009007451600700 3009007451600700 3009007451600700	SCOREBOOKS FOOTBALL KNEE PADS SCRIMMAGE VESTS KNEE PADS BOYS GOLF - EMBROIDERY EMBROIDERY ON GREEN/BL EMBROIDERY ON GREEN/BL EMBROIDERY ON GREEN/BL EMBROIDERY ON GREEN/BL EMBROIDERY ON GREEN CUSTOM HOCKEY JERSEY 2 CUSTOM HOCKEY SOCKS 25 GIRLS SOCCER - GAME S SCOREBOOKS SOCKS (M) 40 FOREST/ 4 SOCCER NETS 1 PAIR BOYS SOCCER - GAME SOC SCOREBOOKS GAME SOCKS (L) 40 WHIT SOCCER NETS FOOTBALL - STAMPED GAM CUSTOM HELMET DECALS HELMET #'S 4WHT/ 2FORE CUSTOM HELMET DECALS HELMET #'S 4WHT/ 2FORE CUSTOM HELMET DECALS HORDEST MOC TABLE CARDS FOOTBALL - GUARDS - PR SCRIMMAGE VESTS WHISTLES	0.00 0.00 0.00 0.00 0.00 0.00 0.00 0.0	359.70 17.85 42.00 99.00 44.00 152.00 152.00 3,750.00 850.00 423.00 13.00 920.00 120.00 120.00 1,439.10 475.00 160.00 356.25 150.00 700.00 108.00 18.00 260.00 82.50 599.25

POWERSCHOOL DATE: 11/15/2021 TIME: 14:49:30

NORDONIA CITY SCHOOLS CHECK REGISTER - DISBURSEMENT FUND

PAGE NUMBER: 17

ACCTPA21

SELECTION CRITERIA: transact.yr='22' and transact.period='4' ACCOUNTING PERIOD: 5/22

CASH ACC	T CHECK NO	ISSUE DT VENDOR	NAME	BUDGET UNIT	DESCRIPTION	SALES TAX	AMOUNT
A10100 A10100 A10100 A10100 A10100 A10100 A10100 A10100 TOTAL CH	210996 210996 210996 210996 210996 210996 210996 210996	10/19/21 2131 10/19/21 2131 10/19/21 2131 10/19/21 2131 10/19/21 2131 10/19/21 2131 10/19/21 2131 10/19/21 2131	ADLER TEAM SPORTS	3009705451600700 3009705451600700 3009716455300700 3009713453500700 3009713453500700 3009713453500700		0.00 0.00 0.00 0.00 0.00 0.00 0.00	676.00 207.00 126.00 2,615.00 1,305.00 405.00 269.85 103.50 20,002.60
A10100	210997	10/19/21 221730	SELEGA EDWARD M	3009007451600700	4 FRESHMAN FOOTBALL OF	0.00	40.00
A10100 A10100 A10100 TOTAL CH	210998 210998 210998 IECK	10/19/21 239837 10/19/21 239837 10/19/21 239837	LYNX SYSTEM DEVELOPERS I LYNX SYSTEM DEVELOPERS I LYNX SYSTEM DEVELOPERS I	3009709452700700	3L300R - NORMALLY OPEN	0.00 0.00 0.00 0.00	30.00 75.00 14.00 119.00
A10100	210999	10/19/21 250677	METZGER ERIC	3009007451600700	4 FRESHMAN FOOTBALL OF	0.00	40.00
A10100	211000	10/19/21 262241	SUMMIT EDUCATIONAL SERVI	5909922326000000	CPI NONVIOLENT CRISIS	0.00	80.00
A10100	211001	10/19/21 288301	OHIO STATE UNIVERSITY (T	3009007459000717	WRESTLING COACHES CLIN	0.00	875.00
A10100 A10100 A10100 TOTAL CH	211002 211002 211002 IECK	10/19/21 288793 10/19/21 288793 10/19/21 288793	OMNI CHEER OMNI CHEER OMNI CHEER		CHEERLEADING -CHASE GL CHASSE GLITTER PERFORM SHIPPING	0.00 0.00 0.00 0.00	136.29 51.92 13.17 201.38
A10100 A10100 A10100 A10100 A10100 A10100 A10100 A10100 TOTAL CH	211003 211003 211003 211003 211003 211003 211003 211003	10/19/21 342901 10/19/21 342901 10/19/21 342901 10/19/21 342901 10/19/21 342901 10/19/21 342901 10/19/21 342901 10/19/21 342901	REDDI'S PIZZA	3009007459000717 3009007459000717 3009007453500700 3009007453500700 3009007453500700	DELIVERY FEE VOLLEYBALL SENIOR NIGH CHEESE PIZZA DELIVERY GIRLS SOCCER SENIOR NI	0.00 0.00 0.00 0.00 0.00 0.00 0.00	16.90 14.50 3.00 33.80 29.00 3.00 29.00 36.80 166.00
A10100 A10100 A10100 TOTAL CH	211004 211004 211004 IECK	10/19/21 35007 10/19/21 35007 10/19/21 35007	BOWLIFI BOWLIFI BOWLIFI	3009007455200700 3009007455200700 3009007455200700		0.00 0.00 0.00 0.00	1,683.50 4.00 52.32 1,739.82
A10100	211005	10/19/21 361623	ST. BARNABAS CHURCH	5909922326000000	INSTRUCTIONAL COACHING	0.00	299.00
A10100	211006	10/19/21 378505	STAYER JR DAVID J	3009007451600700	4 FRESHMAN FOOTBALL OF	0.00	40.00
A10100	211007	10/19/21 39519	BURNS SHAWN F	3009007451600700	4 JV FOOTBALL OFFICIAL	0.00	45.00
A10100	211008	10/19/21 403	STARCHER TYLER	3009007451600700	4 JV FOOTBALL OFFICIAL	0.00	45.00
A10100	211009	10/19/21 441	WEST DALE	3009007453500700	VOLLEYBALL OFFICIALS F	0.00	50.00

CHECK REGISTER - DISBURSEMENT FUND

POWERSCHOOL DATE: 11/15/2021 TIME: 14:49:30 PAGE NUMBER: 18 NORDONIA CITY SCHOOLS ACCTPA21

SELECTION CRITERIA: transact.yr='22' and transact.period='4' ACCOUNTING PERIOD: 5/22

CASH ACCT CHECK NO	ISSUE DT VENDOR	NAME	BUDGET UNIT	DESCRIPTION	SALES TAX	AMOUNT
A10100 211010	10/19/21 461	JOSEPH MIKE	3009007453500700	VOLLEYBALL OFFICIALS F	0.00	50.00
A10100 211011	10/19/21 58	PRICE WAYNE	3009007451600700	4 JV FOOTBALL OFFICIAL	0.00	45.00
A10100 211012 A10100 211012 TOTAL CHECK	10/19/21 690 10/19/21 690	NET WORLD SPORTS NET WORLD SPORTS		PAIR - 24 X 8 ALU 110 SHIPPING CHARGES	0.00 0.00 0.00	4,139.99 599.99 4,739.98
A10100 211013	10/19/21 760	BELL ROBERT	3009007453500700	VOLLEYBALL OFFICIALS F	0.00	75.00
A10100 211014	10/19/21 769	BERNAZZOLI CHUCK	3009007453500700	VOLLEYBALL OFFICIALS F	0.00	50.00
A10100 211015	10/19/21 78089	DURST III JOHN	3009007451600700	4 FRESHMAN FOOTBALL OF	0.00	40.00
A10100 211016	10/19/21 805	SWINT MITCH	3009007451600700	4 JV FOOTBALL OFFICIAL	0.00	45.00
A10100 211017	10/19/21 806	BANBURY ADAM	3009007453500700	VOLLEYBALL OFFICIALS F	0.00	75.00
A10100 211018	10/21/21 119438	FRONT BURNER MARKETING L	1293000003010050	NORDONIA HILLS CITY SC	0.00	410.00
A10100 211019 A10100 211019 A10100 211019 TOTAL CHECK	10/21/21 12792 10/21/21 12792 10/21/21 12792	DIRECT ENERGY BUSINESS DIRECT ENERGY BUSINESS DIRECT ENERGY BUSINESS	1270000000000045	NATURAL GAS COMMODITY NATURAL GAS COMMODITY NATURAL GAS COMMODITY	0.00 0.00 0.00 0.00	0.61 6.75 234.77 242.13
A10100 211020	10/21/21 128103	GOLDEN JON	2009012461000700	POLICE FOR HOMECOMING	0.00	120.00
A10100 211021	10/21/21 129335 10/21/21 129335	GORDON FOOD SERVICE INC	0060000312000041 0060000312000041 0060000312000041 0060000312000041 0060000312000041 0060000312000041 0060000312000041 0060000312000041 0060000312000041 0060000312000041	FOOD AND SUPPLIES USED	0.00 0.00 0.00 0.00 0.00 0.00 0.00 0.0	-97.50 -19.24 21.90 41.39 102.18 140.15 176.10 296.29 656.45 1,081.23 1,110.21 1,289.75 1,724.17 5,441.18 11,964.26
A10100 211022	10/21/21 132000	GRAPHIC ENTERPRISES	1296000000000013	TONER FOR NORDONIA HIL	0.00	2,491.66
A10100 211023 A10100 211023 A10100 211023 A10100 211023 A10100 211023 TOTAL CHECK	10/21/21 145561 10/21/21 145561 10/21/21 145561 10/21/21 145561 10/21/21 145561	HERSHEY'S ICE CREAM HERSHEY'S ICE CREAM HERSHEY'S ICE CREAM HERSHEY'S ICE CREAM HERSHEY'S ICE CREAM	0060000312000041 0060000312000041 0060000312000041	ICE CREAM PRODUCTS FOR	0.00 0.00 0.00 0.00 0.00 0.00	166.59 209.39 237.85 145.15 230.82 989.80

CHECK REGISTER - DISBURSEMENT FUND

POWERSCHOOL DATE: 11/15/2021 TIME: 14:49:30 PAGE NUMBER: 19 NORDONIA CITY SCHOOLS ACCTPA21

SELECTION CRITERIA: transact.yr='22' and transact.period='4' ACCOUNTING PERIOD: 5/22

CASH ACC	T CHECK NO	ISSUE DT VENDOR	NAME	BUDGET UNIT	DESCRIPTION	SALES TAX	AMOUNT
A10100	211024	10/21/21 150021	HOGAN TRUCK LEASING INC	1413412050070000	TRUCK RENTAL FOR BAND.	0.00	793.54
A10100	211025	10/21/21 159011	CYNTHIA SPELLMAN	2009012461000700	HOMECOMING FALL DECORA	0.00	164.47
A10100	211026	10/21/21 1651	ACCESS	12510000000000020	ADDITIONAL PO NEED (OR	0.00	63.48
A10100 A10100 TOTAL CH	211027 211027 ECK	10/21/21 205855 10/21/21 205855	TRIMARK/S.S. KEMP & CO. TRIMARK/S.S. KEMP & CO.		DISHWASHER HOBART PER INSTALLATION - REMOVE	0.00 0.00 0.00	14,721.19 3,500.00 18,221.19
A10100 A10100 A10100 A10100 A10100 A10100 A10100 TOTAL CH	211028 211028 211028 211028 211028 211028 211028 211028	10/21/21 210000 10/21/21 210000 10/21/21 210000 10/21/21 210000 10/21/21 210000 10/21/21 210000 10/21/21 210000 10/21/21 210000	KIMPTON PRINTING INC	0189707419000700 0189707419000700 1113000000070000 1113000000070000 1113000000070000		0.00 0.00 0.00 0.00 0.00 0.00 0.00	1,392.00 142.80 42.00 487.00 155.00 48.00 48.00 2,314.80
A10100	211029	10/21/21 22880	PATRICIA BELLI	1112000000060012	POSITIVE BEHAVIOR INCE	0.00	92.69
A10100	211030	10/21/21 234432	LORA HOFFSTETTER & COUNS	4679921214000000	CLINICAL COUNSELING FO	0.00	13,647.50
A10100	211031	10/21/21 243179	QUADIENT LEASING USA, IN	1242400000000050	QUARTERLY PAYMENT FOR	0.00	474.42
A10100 A10100 A10100 A10100 TOTAL CH	211032 211032 211032 211032 ECK	10/21/21 245027 10/21/21 245027 10/21/21 245027 10/21/21 245027	TNT EXTERMINATING CO. TNT EXTERMINATING CO. TNT EXTERMINATING CO. TNT EXTERMINATING CO.	1242100000070000 1242100000070000	PEST CONTROL FOR BEGIN YELLOW JACKET NESTS EXTERIOR TREATMENT FOR EXTERMINATION OF BEES	0.00 0.00 0.00 0.00 0.00	500.00 200.00 950.00 85.00 1,735.00
A10100 A10100 A10100 TOTAL CH	211033 211033 211033 ECK	10/21/21 250010 10/21/21 250010 10/21/21 250010	MC GRAW HILL PUBLISHING MC GRAW HILL PUBLISHING MC GRAW HILL PUBLISHING		EM MATH HOME LINKS GR EM MATH - COMPREHENSIV EST S & H	0.00 0.00 0.00 0.00	122.25 389.25 40.82 552.32
A10100 A10100 A10100 A10100 A10100 TOTAL CH	211034 211034 211034 211034 211034 ECK	10/21/21 250017 10/21/21 250017 10/21/21 250017 10/21/21 250017 10/21/21 250017	MCGRAW-HILL EDUCATION MCGRAW-HILL EDUCATION MCGRAW-HILL EDUCATION MCGRAW-HILL EDUCATION MCGRAW-HILL EDUCATION	1110000000001625 1110000000001625	ED MATH CLASSROOM RESO EVERYDAY MATHEMATICS 4 EM4 CLASSROOM GAMES KI EVERYDAY MATHEMATICS 4 EST S & H	0.00 0.00 0.00 0.00 0.00 0.00	358.41 819.12 285.60 38.97 60.06 1,562.16
A10100	211035	10/21/21 253700	DISTILLATA COMPANY (THE)	1270000000000045	BOTTLED WATER FOR 2021	0.00	73.05
A10100	211036	10/21/21 255027	SENDERO THERAPIES, INC.	121810000000035	OCCUPATION THERAPY SER	0.00	40,476.50
A10100 A10100 A10100 A10100	211037 211037 211037 211037	10/21/21 258099 10/21/21 258099 10/21/21 258099 10/21/21 258099	MUSIC IS ELEMENTARY, INC MUSIC IS ELEMENTARY, INC MUSIC IS ELEMENTARY, INC MUSIC IS ELEMENTARY, INC	1111000000010025 1111000000010025	MIE205RD: RENAISSANCE MIE205GR: RENAISSANCE	0.00 0.00 0.00 0.00	114.00 137.75 99.75 137.75

NORDONIA CITY SCHOOLS CHECK REGISTER - DISBURSEMENT FUND

POWERSCHOOL DATE: 11/15/2021 TIME: 14:49:30 PAGE NUMBER: 20 ACCTPA21

SELECTION CRITERIA: transact.yr='22' and transact.period='4' ACCOUNTING PERIOD: 5/22

CASH ACCT CHECK NO	ISSUE DT VENDOR	NAME	BUDGET UNIT	DESCRIPTION	SALES TAX	AMOUNT
A10100 211037 A10100 211037 A10100 211037 A10100 211037 A10100 211037 A10100 211037 TOTAL CHECK	10/21/21 258099 10/21/21 258099 10/21/21 258099 10/21/21 258099 10/21/21 258099 10/21/21 258099	MUSIC IS ELEMENTARY, INC MUSIC IS ELEMENTARY, INC	1111000000040025 1111000000040025 1111000000040025 1111000000040025	RENAISSANCE SPORANO RE RENAISSANCE SPORANO RE RENAISSANCE SPORANO RE RENAISSANCE SPORANO RE	0.00 0.00 0.00 0.00 0.00 0.00 0.00	39.14 85.50 123.50 152.00 66.50 42.75 998.64
A10100 211038	10/21/21 261008	MUSIC IN MOTION	1111012000040000	COLOR MY ORCHESTRA	0.00	8.95
A10100 211039 A10100 211039 A10100 211039 A10100 211039 A10100 211039 TOTAL CHECK	10/21/21 262241 10/21/21 262241 10/21/21 262241 10/21/21 262241 10/21/21 262241	SUMMIT EDUCATIONAL SERVI SUMMIT EDUCATIONAL SERVI SUMMIT EDUCATIONAL SERVI SUMMIT EDUCATIONAL SERVI SUMMIT EDUCATIONAL SERVI	5729922111000000 5169922214000000 5169922214000000	TUTORS FOR THE 21-22 S LITERACY INTERVENTIONI INTEGRATED STUDENT SUP	0.00 0.00 0.00 0.00 0.00 0.00	4,312.65 21,696.89 2,552.14 7,268.05 10,051.35 45,881.08
A10100 211040	10/21/21 265074	NORDONIA HILLS ATHLETIC	2009012461000700	FOOTBALL TICKETS FOR F	0.00	268.00
A10100 211041 A10100 211041 A10100 211041 A10100 211041 A10100 211041 A10100 211041 TOTAL CHECK	10/21/21 271000 10/21/21 271000 10/21/21 271000 10/21/21 271000 10/21/21 271000 10/21/21 271000 10/21/21 271000	NORTHEAST OHIO REGIONAL	1270000000000045 1270000000010045 1270000000050045 1270000000070045	DISTRICT STORM WATER C DISTRICT STORM WATER C DISTRICT STORM WATER C DISTRICT STORM WATER C	0.00 0.00 0.00 0.00 0.00 0.00 0.00	20.60 232.27 283.77 284.80 1,165.45 1,976.27 3,963.16
A10100 211042 A10100 211042 TOTAL CHECK	10/21/21 275412 10/21/21 275412	CENTER FOR RESPONSIVE SC CENTER FOR RESPONSIVE SC			0.00 0.00 0.00	198.00 198.00 396.00
A10100 211043 A10100 211043 A10100 211043 TOTAL CHECK	10/21/21 27599 10/21/21 27599 10/21/21 27599	BARNES & NOBLE COLLEGE BARNES & NOBLE COLLEGE BARNES & NOBLE COLLEGE	1113000000011625	COLLEGE CREDIT PLUS TE COLLEGE CREDIT PLUS TE COLLEGE CREDIT PLUS TE	0.00 0.00 0.00 0.00	130.80 179.97 227.88 538.65
A10100 211044	10/21/21 278004 10/21/21 278004	STAPLES, INC.	1113008000070000 1123900000050000 1123900000050000 112390000050000 112390000050000 112390000050000 112390000050000 112390000050000 112390000050000 112390000050000 112390000050000 1124210000050000	PE SUPPLIES: LABEL MAK PE SUPPLIES: LABEL MAK OFFICEMATE BOOK RINGS, JAM PAPER PLASTIC TWO- JAM PAPER STANDARD 3/4 AVERY TOUCHGUARD PROTE STAPLES STANDARD 1.5" PAPER MATE ARROWHEAD E EXPO LOW ODOR DRY ERAS SHARPIE S-GEL RETRACTA STAPLES® ELECTRIC PENC STAPLES 2 POCKET PRESE POST-IT "SIGN HERE" ME 2000 PLUS PRINTER LINE BROTHER GENUINE P-TOUC STORAGE CART	0.00 0.00 0.00 0.00 0.00 0.00 0.00 0.0	301.46 18.79 13.99 16.50 7.99 17.58 53.99 10.79 22.98 6.89 20.49 9.79 5.99 16.29 52.78 52.99

POWERSCHOOL DATE: 11/15/2021

PAGE NUMBER: 21 ACCTPA21

NORDONIA CITY SCHOOLS TIME: 14:49:30 CHECK REGISTER - DISBURSEMENT FUND

SELECTION CRITERIA: transact.yr='22' and transact.period='4' ACCOUNTING PERIOD: 5/22

· ·							
CASH ACCT	CHECK NO	ISSUE DT VENDOR	NAME	BUDGET UNIT	DESCRIPTION	SALES TAX	AMOUNT
A10100 A10100 A10100 A10100 A10100 A10100 A10100 TOTAL CHEC	211044 211044 211044 211044 211044 211044 211044	10/21/21 278004 10/21/21 278004 10/21/21 278004 10/21/21 278004 10/21/21 278004 10/21/21 278004 10/21/21 278004 10/21/21 278004	STAPLES, INC.		CLIPBOARDS STAPLERS WEAVED BINS	0.00 0.00 0.00 0.00 0.00 0.00 0.00	44.49 53.07 5.29 10.19 11.98 45.96 7.99 808.26
A10100	211045	10/21/21 280223	OAESA	1242100000040000	ATTENDANCE AT OAESA SE	0.00	270.00
A10100	211046	10/21/21 281301	OHIO CAT EXCHANGE LLC	1270000000000045	RENT 28KW DIESEL GENER	0.00	1,032.00
A10100	211047	10/21/21 282850	OHIO DEPARTMENT OF JOB A	1219000000000000	AUGUST 2021 UNEMPLOYME	0.00	45.93
A10100 A10100 A10100 TOTAL CHEC	211048 211048 211048 CK	10/21/21 285002 10/21/21 285002 10/21/21 285002	OHIO EDISON OHIO EDISON OHIO EDISON	1270000000040045	DISTRICT ELECTRICITY C DISTRICT ELECTRICITY C DISTRICT ELECTRICITY C	0.00 0.00 0.00 0.00	3,516.08 4,257.14 20,330.95 28,104.17
A10100 A10100 TOTAL CHEC	211049 211049 CK	10/21/21 312053 10/21/21 312053	PLAYHOUSE SQUARE PLAYHOUSE SQUARE		4 ONLINE REGISTRATIONS 4 ONLINE REGISTRATIONS	0.00 0.00 0.00	80.00 80.00 160.00
A10100	211050	10/21/21 341537	MARY RAVIDA	1121000000000025	TRAVEL REIMBURSEMENT T	0.00	24.08
A10100 A10100 A10100 A10100 A10100 A10100 A10100 TOTAL CHEC	211051 211051 211051 211051 211051 211051 211051 211051	10/21/21 342725 10/21/21 342725 10/21/21 342725 10/21/21 342725 10/21/21 342725 10/21/21 342725 10/21/21 342725	REALLY GOOD STUFF	1111000000011400 1111000000011400 1111000000011400 1111000000011400 1111000000011400	164646: COUNTING THE D 161991: READY TO DECOR 165023: HAPPY BIRTHDAY 704955: PAINTED PALETT 166028: CUPCKE BIRTHDA 165244: ZANER-BOSER PR 163319: GROUP COLORS F	0.00 0.00 0.00 0.00 0.00 0.00 0.00	155.96 25.98 51.96 14.97 79.92 69.98 139.98 538.75
A10100	211052	10/21/21 357972	ROTARY CLUB OF NORDONIA	1242100000060000	ROTARY - QUARTERLY DUE	0.00	120.00
A10100 A10100 TOTAL CHEC	211053 211053 CK	10/21/21 35891 10/21/21 35891	BRINDZA MCINTYRE & SEED BRINDZA MCINTYRE & SEED			0.00 0.00 0.00	5,737.85 12,768.40 18,506.25
A10100	211054	10/21/21 36104	TREASURER STATE OF OHIO	1294900000000050	NORDONIA HILLS CITY SC	0.00	1,070.50
A10100 A10100 A10100 TOTAL CHEC	211055 211055 211055 CK	10/21/21 374033 10/21/21 374033 10/21/21 374033	SMITHFOODS INC SMITHFOODS INC SMITHFOODS INC	0060000312000041	DAIRY PRODUCTS USED IN DAIRY PRODUCTS TO BE U DAIRY PRODUCTS TO BE U	0.00 0.00 0.00 0.00	2,202.31 2,003.98 2,303.19 6,509.48
A10100	211056	10/21/21 374046	KEYSHAUN SMITH	1294900000000050	ADDITIONAL PO REF #325	0.00	25.00
A10100	211057	10/21/21 378950	ANGIE STONE	1113200000000025	TRAVEL REIMBURSEMENT F	0.00	46.48

POWERSCHOOL DATE: 11/15/2021 TIME: 14:49:30

NORDONIA CITY SCHOOLS CHECK REGISTER - DISBURSEMENT FUND

PAGE NUMBER: 22

ACCTPA21

SELECTION CRITERIA: transact.yr='22' and transact.period='4' ACCOUNTING PERIOD: 5/22

CASH ACCT	CHECK NO	ISSUE DT VENDOR	NAME	BUDGET UNIT	DESCRIPTION	SALES TAX	AMOUNT
A10100 A10100 A10100 A10100 A10100 A10100 A10100 A10100 A10100 TOTAL CHE	211058 211058 211058 211058 211058 211058 211058 211058 211058 211058	10/21/21 38000 10/21/21 38000	BUILDER'S EMPORIUM	1272000000070045 12720000000040045 12720000000000045 1272000000090045 1272000000050045 1272000000010045 1272000000010045	ADDITIONAL FUNDS REQUI ADDITIONAL FUNDS REQUI SUPPLIES AND MATERIALS SUPPLIES AND MATERIALS RENTAL OF ASSORTED EQU	0.00 0.00 0.00 0.00 0.00 0.00 0.00 0.0	737.16 1,725.09 70.77 86.59 128.13 302.89 355.69 558.70 780.51 665.45 5,410.98
A10100	211059	10/21/21 381118	TOTAL EDUCATION SOLUTION	5169922124900000	TUITION FOR B. HOFMANN	0.00	8,005.44
A10100 A10100 TOTAL CHE	211060 211060 CK	10/21/21 381137 10/21/21 381137	TEACHER DIRECT TEACHER DIRECT		KINDERGARTEN ORDER, PL FIRST GRADE TEACHER DI	0.00 0.00 0.00	478.70 242.90 721.60
A10100	211061	10/21/21 41279	CDW-G COMPUTER CENTERS I	1110000000000013	DELL OPTIPLEX 3080 - M	0.00	7,640.80
A10100	211062	10/21/21 41910	CALCOM INC.	127000000050045	REF PO 325973 7/1/21 -	0.00	168.00
A10100	211063	10/21/21 421704	VERIZON WIRELESS	1261000000000045	CUSTODIAN CELL PHONES	0.00	1,688.05
A10100	211064	10/21/21 441575	WASTE MANAGEMENT OF OHIO	1270000000000045	DISTRICT TRASH HAULING	0.00	2,052.15
A10100 A10100 TOTAL CHE	211065 211065 CK	10/21/21 45000 10/21/21 45000	CHAMPION ROOFING & SHEET CHAMPION ROOFING & SHEET			0.00 0.00 0.00	250.00 250.00 500.00
A10100	211066	10/21/21 450414	ANGELA WOJTECKI	1222200000070000	TRAVEL REIMBURSEMENT F	0.00	131.04
A10100 A10100 A10100 A10100 A10100 A10100 TOTAL CHE	211067 211067 211067 211067 211067 211067 CK	10/21/21 451000 10/21/21 451000 10/21/21 451000 10/21/21 451000 10/21/21 451000 10/21/21 451000	WOLFF BROS. SUPPLY INC.	1272000000050045 1272000000000045 1272000000000045 1272000000000045	HOT WATER TEMPERING VA HOT WATER TEMPERING VA SUPPLIES AND MATERIALS SUPPLIES AND MATERIALS SUPPLIES AND MATERIALS 789ELE CLCSLED - 40SM	0.00 0.00 0.00 0.00 0.00 0.00 0.00	-1,829.76 2,013.63 6.63 26.00 145.14 1,113.00 1,474.64
A10100 A10100 A10100 A10100 A10100 A10100 A10100 A10100 A10100 A10100 A10100 A10100	211068 211068 211068 211068 211068 211068 211068 211068 211068 211068 211068 211068	10/21/21 45613 10/21/21 45613	CINTAS CORP. #012	1272000000060045 1272000000010045 1272000000050045 1272000000070045 1272000000000045 1272000000004045 1272000000060045 1272000000010045 127200000010045	UNIFORMS/MOP/MATS	0.00 0.00 0.00 0.00 0.00 0.00 0.00 0.0	36.51 42.64 50.36 51.68 70.76 90.60 590.40 143.88 174.42 201.44 228.40 283.24

NORDONIA CITY SCHOOLS CHECK REGISTER - DISBURSEMENT FUND

PAGE NUMBER: 23

ACCTPA21

POWERSCHOOL
DATE: 11/15/2021
TIME: 14:49:30

SELECTION CRITERIA: transact.yr='22' and transact.period='4'
ACCOUNTING PERIOD: 5/22

CASH ACCT	CHECK NO	ISSUE DT	VENDOR	NAME	BUDGET UNIT	DESCRIPTION	SALES TAX	AMOUNT
A10100 A10100 TOTAL CHECK	211068 211068 <	10/21/21 10/21/21		CINTAS CORP. #012 CINTAS CORP. #012		UNIFORMS/MOP/MATS UNIFORMS/MOP/MATS	0.00 0.00 0.00	362.88 435.77 2,762.98
A10100 A10100 TOTAL CHECK	211069 211069 <	10/21/21 10/21/21		COCA COLA COCA COLA		BEVERAGE ITEMS FOR USE BEVERAGE ITEMS FOR USE	0.00 0.00 0.00	295.60 822.67 1,118.27
A10100	211070	10/21/21	45875	COLORAMICS LLC	111300000070003	CERAMICS CLASS: 1000 L	0.00	568.00
A10100	211071	10/21/21	501334	ZOLGUS JOHN	2009012461000700	POLICE FOR HOMECOMING	0.00	120.00
A10100	211072	10/21/21	50545	AMANDA COON	0189001419000100	SUPPLIES NEEDED FOR 21	0.00	106.83
A10100	211073	10/21/21	547	OFF AXIS SOUND INLINE TE	111300000070000	SUPPLIES NEED TO FINIS	0.00	577.00
A10100	211074	10/21/21	580	FOOTPRINTS CENTER FOR AU	5169922124900000	TUITION FOR B. FRIED	0.00	4,776.25
A10100 A10100 TOTAL CHECK	211075 211075 <	10/21/21 10/21/21		SOL HARRIS/DAY ARCHITECT SOL HARRIS/DAY ARCHITECT			0.00 0.00 0.00	329.85 2,500.00 2,829.85
A10100	211076	10/21/21	755	KYLE COHEN	0189004419000400	REIMBURSEMENT FOR A VA	0.00	88.74
A10100	211077	10/21/21	778	TOTALVOCAL	1113012040070000	CHORAL ARRANGEMENTS FO	0.00	500.00
A10100	211078	10/21/21	785	SCRIPPS NATIONAL SPELLIN	0189006419000600	ENROLLMENT-MIDDLE SCHO	0.00	106.50
A10100	211079	10/21/21	788	VIRGINIA SHULL	111300000011625	COLLEGE CREDIT PLUS TE	0.00	59.99
A10100 A10100 A10100 A10100 TOTAL CHECK	211080 211080 211080 211080	10/21/21 10/21/21 10/21/21 10/21/21	81500 81500	DOMINION EAST OHIO DOMINION EAST OHIO DOMINION EAST OHIO DOMINION EAST OHIO	127000000050045 1270000000040045	NATURAL GAS DELIVERY C NATURAL GAS DELIVERY C NATURAL GAS DELIVERY C NATURAL GAS DELIVERY C	0.00 0.00 0.00 0.00 0.00	182.62 184.56 223.15 317.81 908.14
A10100	211115	10/28/21	128103	GOLDEN JON	3009007451600700	SECURITY FOR FOOTBALL	0.00	120.00
A10100 A10100 TOTAL CHECK	211116 211116 <	10/28/21 10/28/21		HARRIS GREG HARRIS GREG		GIRLS GOLF MISC. EXPEN GIRLS GOLF - MISC. EXP	0.00 0.00 0.00	76.91 56.00 132.91
A10100	211117	10/28/21	150029	HOLIDAY BOWL	3009007455200700	SUPERBOWL BLOWOUT HOLI	0.00	150.00
A10100 A10100 A10100 A10100 TOTAL CHECK	211118 211118 211118 211118 211118	10/28/21 10/28/21 10/28/21 10/28/21	210000 210000	KIMPTON PRINTING INC KIMPTON PRINTING INC KIMPTON PRINTING INC KIMPTON PRINTING INC	0049118000000700 0049118000000700	VOLLEYBALL 2021 3 PEAT NORDONIA KNIGHTS SOCCE RESOURCE METALS TURF D RECREATE ARTWORK	0.00 0.00 0.00 0.00 0.00	390.00 190.00 190.00 65.00 835.00
A10100 A10100	211119 211119	10/28/21 10/28/21		ADLER TEAM SPORTS ADLER TEAM SPORTS		VOLLEBALL - SENIOR KNI RED T'S - 2S, 4M, 2L,	0.00 0.00	66.75 85.00

NORDONIA CITY SCHOOLS CHECK REGISTER - DISBURSEMENT FUND

POWERSCHOOL DATE: 11/15/2021 TIME: 14:49:30 PAGE NUMBER: 24 ACCTPA21

SELECTION CRITERIA: transact.yr='22' and transact.period='4' ACCOUNTING PERIOD: 5/22

CASH ACCT CHECK NO	ISSUE DT VENDOR	NAME	BUDGET UNIT	DESCRIPTION	SALES TAX	AMOUNT
A10100 211119 A10100 211119 A10100 211119 A10100 211119 A10100 211119 A10100 211119 TOTAL CHECK	10/28/21 2131 10/28/21 2131 10/28/21 2131 10/28/21 2131 10/28/21 2131 10/28/21 2131	ADLER TEAM SPORTS	3009713453500700 3009713453500700 3009713453500700	NAVY T'S - 1S, 12M, 2L WHITE T'S - 5S, 8M VOLLEYBALL - LONG SLEE LONG SLEEVE SHIRTS - G WARMUP PANTS - BLACK 6 2 COLOR SETUP	0.00 0.00 0.00 0.00 0.00 0.00 0.00	136.00 110.50 831.25 142.50 402.00 15.00 1,789.00
A10100 211120	10/28/21 22289	BALASKO GEORGE J	3009007451300700	BOYS' SOCCER OFFICIALS	0.00	60.00
A10100 211121 A10100 211121 A10100 211121 TOTAL CHECK	10/28/21 22478 10/28/21 22478 10/28/21 22478	ELEANOR BARWIDI ELEANOR BARWIDI ELEANOR BARWIDI	3009713453500700	VOLLEYBALL -TEAM MEALS VOLLEYBALL SENIOR NIGH MISC. EXPENSES FOR VOL	0.00 0.00 0.00 0.00	312.65 412.25 158.50 883.40
A10100 211122	10/28/21 261020	MUZYCHENKO MICHAEL	3009007451600700	FOOTBALL - 5 VARSITY O	0.00	70.00
A10100 211123 A10100 211123 TOTAL CHECK	10/28/21 262241 10/28/21 262241	SUMMIT EDUCATIONAL SERVI SUMMIT EDUCATIONAL SERVI			0.00 0.00 0.00	1,167.07 37,317.67 38,484.74
A10100 211124	10/28/21 278081	NORTH OLMSTED HIGH SCHOOL	3009721455200700	BOWLING - NOHS VARSITY	0.00	200.00
A10100 211125 A10100 211125 A10100 211125 TOTAL CHECK	10/28/21 301122 10/28/21 301122 10/28/21 301122	JIMMY JOHNS MACEDONIA #		LUNCH FOR 11-2-21 INSE CATERING DEL FEE TIP	0.00 0.00 0.00 0.00	87.99 10.00 15.00 112.99
A10100 211126 A10100 211126 A10100 211126 TOTAL CHECK	10/28/21 306061 10/28/21 306061 10/28/21 306061	PETAL PLACE FLORIST PETAL PLACE FLORIST PETAL PLACE FLORIST	3009007451300700 3009007453500700 3009007453500700	BOYS SOCCER SENIOR NIG VOLLEYBALL SENIOR NIGH BOUQUETS	0.00 0.00 0.00 0.00	56.00 17.50 40.00 113.50
A10100 211127 A10100 211127 A10100 211127 A10100 211127 A10100 211127 A10100 211127 TOTAL CHECK	10/28/21 342901 10/28/21 342901 10/28/21 342901 10/28/21 342901 10/28/21 342901 10/28/21 342901	REDDI'S PIZZA	3009007451300700 3009007451300700	DELIVERY CHARGE VOLLETBALL TEAM MEAL CHEESE PIZZA	0.00 0.00 0.00 0.00 0.00 0.00 0.00	33.80 29.00 3.00 33.80 29.00 3.00 131.60
A10100 211128	10/28/21 377429	SPENNATO'S RESTAURANT	3009713453500700	VOLLEYBALL SECTIONAL M	0.00	160.00
A10100 211129	10/28/21 377594	STALNAKER RAY	3009721455200700	BOWLING - CHRISTMAS IN	0.00	360.00
A10100 211130	10/28/21 421295	VALAHOVIC JOE	3009007451300700	BOYS' SOCCER OFFICIALS	0.00	40.00
A10100 211131	10/28/21 442	NEWRONES MATT	3009007451600700	SECURITY FOR FOOTBALL	0.00	120.00
A10100 211132	10/28/21 450594	WILSON CRAIG	3009007451600700	SECURITY FOR FOOTBALL	0.00	120.00
A10100 211133	10/28/21 451184	WORLD ELITE, INC.	3009716455300700	CHEERLEADING - GYM TIM	0.00	240.00

TIME: 14:49:30 CHECK REGISTER - DISBURSEMENT FUND

POWERSCHOOL DATE: 11/15/2021 PAGE NUMBER: 25 NORDONIA CITY SCHOOLS ACCTPA21

SELECTION CRITERIA: transact.yr='22' and transact.period='4' ACCOUNTING PERIOD: 5/22

CASH ACCT CHE	ECK NO	ISSUE DT V	'ENDOR	NAME	BUDGET UNIT	DESCRIPTION	SALES TAX	AMOUNT
A10100 21	11134	10/28/21 50	01334	ZOLGUS JOHN	3009007451600700	SECURITY FOR FOOTBALL	0.00	120.00
A10100 21	11135	10/28/21 5	77299	CUSTOM SHIRTS SPORTSWEAR	3009713453500700	VOLLEYBALL - FOR THE C	0.00	528.00
A10100 21	11136 11136 11136	10/28/21 6 10/28/21 6 10/28/21 6	76	GROUNDS FOR PLAY GROUNDS FOR PLAY GROUNDS FOR PLAY	4019220326001000	46251 GFP LOOK AND LEA 49072D GFP INVESTIGATE ESTIMATED SHIPPING/HAN	0.00 0.00 0.00 0.00	1,058.00 680.00 494.49 2,232.49
A10100 21	11137	10/28/21 70	'63	KOSATKA LEN	3009007451300700	BOYS' SOCCER OFFICIALS	0.00	40.00
A10100 21	11138	10/28/21 8	310	TRIVISONNO MICHAEL	3009007451600700	FOOTBALL - 5 VARSITY O	0.00	70.00
A10100 21	11139	10/28/21 8	11	SMITH PHILLIP	3009007451600700	FOOTBALL - 5 VARSITY O	0.00	70.00
A10100 21	11140	10/28/21 8	312	MAZZOLA PAUL	3009007451600700	FOOTBALL - 5 VARSITY O	0.00	70.00
A10100 21	11141	10/28/21 83	313	ANTILA RANDY	3009007451600700	FOOTBALL - 5 VARSITY O	0.00	70.00
A10100 21	11144 11144 11144 11144 11144 11144 11144 11144 11144 11144 11144 11144 11144 11144 11144 11144	10/28/21 1: 10/28/21 1:	1174 1174 1174 1174 1174 1174 1174 1174	AMAZON.COM BILLING DEPAR AMAZON.COM BILLING DE	111200000060007 1242100000060000 111000000000013 11110000000060000 111200000060000 1111000000010000 111300000070004 1121112000000010000 1212000000010000 121200000010000 121200000010000 121200000010000 121200000010000 121200000010000 121200000010000 121200000010000 121200000010000 121200000010000 121200000010000 121200000010000 1211000000010000 1211100000000	BATTERIES BINDERS - 4 PACK CISCO IP PHONE CP-7821 EUDAX 30MMX8MM PLASTIC WHITE BOARD 4 X 8 WHITE BOARD 4 X 8 POST IT SUPER STICKY E CONSUMER SCIENCE: DESI MR. LEMONCELLO'S LIBRA NINJA LIFE HACKS EMOTI NINJA LIFE HACKS GROWT NINJA LIFE HACKS MOVE NINJA LIFE HACKS MOVE NINJA LIFE HACKS JOURN HEARING PROTECTION AND STOIC CHALLENGE PAPERB 36" ROLL OF WHITE CRA ITEMS FOR POSITIVE BEH	0.00 0.00 0.00 0.00 0.00 0.00 0.00 0.0	65.89 14.99 18.78 3,287.25 125.29 -187.64 187.64 61.83 79.95 162.72 53.99 44.04 9.99 63.96 153.44 61.03 26.30
A10100 21 A10100 21	11144 11144 11144 11144 111144 111144 111144 111144 111144 111144 111144	10/28/21 1: 10/28/21 1:	1174 1174 1174 1174 1174 1174 1174 1174	AMAZON.COM BILLING DEPAR AMAZON.COM BILLING DE	1112000000060012 1112000000060012 111200000060012 111200000060012 111200000060012 111200000060012 1112000000060003 1110000000000013 1110000000000	AIR HEADS INSPIRATIONAL RUBBER B LIP BALM STICKS CHEEZE SNACKS WATERPROOF STICKERS SUPERHERO STICKERS COOK TAPE ANKER 6FT PREMIUM NYLO ANKER 60W 10-PORT USB SCREEN CLEANER KIT - B RF IDEAS PCPROX PLUS 8 SONGMICS 59 INCH CLOSE	0.00 0.00 0.00 0.00 0.00 0.00 0.00 0.0	21.98 16.99 22.49 33.98 13.89 8.99 8.99 169.90 85.98 19.77 75.00 61.98

POWERSCHOOL DATE: 11/15/2021

TIME: 14:49:30

NORDONIA CITY SCHOOLS CHECK REGISTER - DISBURSEMENT FUND

PAGE NUMBER: 26

ACCTPA21

SELECTION CRITERIA: transact.yr='22' and transact.period='4' ACCOUNTING PERIOD: 5/22

CASH ACCT	CHECK NO	ISSUE DT VENDOR	NAME	BUDGET UNIT	DESCRIPTION	SALES TAX	AMOUNT
A10100	211144	10/28/21 11174	AMAZON.COM BILLING DEPA			0.00	19.99
A10100	211144	10/28/21 11174	AMAZON.COM BILLING DEPA			0.00	20.99
A10100	211144	10/28/21 11174	AMAZON.COM BILLING DEPA			0.00	215.96
A10100	211144	10/28/21 11174	AMAZON.COM BILLING DEPA			0.00	29.72
A10100	211144	10/28/21 11174	AMAZON.COM BILLING DEPA			0.00	25.98
A10100	211144	10/28/21 11174	AMAZON.COM BILLING DEPA			0.00	8.48
A10100 A10100	211144 211144	10/28/21 11174 10/28/21 11174	AMAZON.COM BILLING DEPA AMAZON.COM BILLING DEPA			0.00 0.00	7.10 15.02
A10100 A10100	211144	10/28/21 111/4	AMAZON.COM BILLING DEPA			0.00	51.98
A10100 A10100	211144	10/28/21 111/4	AMAZON.COM BILLING DEPA			0.00	49.98
A10100	211144	10/28/21 11174	AMAZON.COM BILLING DEPA			0.00	14.59
A10100	211144	10/28/21 11174	AMAZON.COM BILLING DEPA			0.00	64.99
A10100	211144	10/28/21 11174	AMAZON.COM BILLING DEPA			0.00	85.90
A10100	211144	10/28/21 11174	AMAZON.COM BILLING DEPA			0.00	18.99
A10100	211144	10/28/21 11174	AMAZON.COM BILLING DEPA			0.00	202.35
A10100	211144	10/28/21 11174	AMAZON.COM BILLING DEPA	R 1123900000000035	SIGNIA STREAMLINE MIC	0.00	249.00
A10100	211144	10/28/21 11174	AMAZON.COM BILLING DEPA	R 1123900000050000	WESTCOTT 8" TITANIUM B	0.00	9.88
A10100	211144	10/28/21 11174	AMAZON.COM BILLING DEPA			0.00	46.99
A10100	211144	10/28/21 11174	AMAZON.COM BILLING DEPA			0.00	15.26
A10100	211144	10/28/21 11174	AMAZON.COM BILLING DEPA			0.00	6.59
A10100	211144	10/28/21 11174	AMAZON.COM BILLING DEPA			0.00	6.55
A10100	211144	10/28/21 11174	AMAZON.COM BILLING DEPA			0.00	7.95
A10100 A10100	211144	10/28/21 11174	AMAZON.COM BILLING DEPA AMAZON.COM BILLING DEPA			0.00	27.96
A10100 A10100	211144 211144	10/28/21 11174 10/28/21 11174	AMAZON.COM BILLING DEPA			0.00 0.00	12.99 25.96
A10100 A10100	211144	10/28/21 111/4	AMAZON.COM BILLING DEPA			0.00	99.96
A10100 A10100	211144	10/28/21 11174	AMAZON.COM BILLING DEPA			0.00	81.68
A10100	211144	10/28/21 11174	AMAZON.COM BILLING DEPA			0.00	70.66
A10100	211144	10/28/21 11174	AMAZON.COM BILLING DEPA			0.00	25.49
A10100	211144	10/28/21 11174	AMAZON.COM BILLING DEPA			0.00	15.99
A10100	211144	10/28/21 11174	AMAZON.COM BILLING DEPA			0.00	15.89
A10100	211144	10/28/21 11174	AMAZON.COM BILLING DEPA	R 1241100000000050	25 PACK BLACK CERTIFIC	0.00	39.98
A10100	211144	10/28/21 11174	AMAZON.COM BILLING DEPA			0.00	479.80
A10100	211144	10/28/21 11174	AMAZON.COM BILLING DEPA			0.00	385.87
A10100	211144	10/28/21 11174	AMAZON.COM BILLING DEPA			0.00	15.76
A10100	211144	10/28/21 11174	AMAZON.COM BILLING DEPA			0.00	9.29
A10100	211144	10/28/21 11174	AMAZON.COM BILLING DEPA			0.00	16.88
A10100	211144	10/28/21 11174	AMAZON.COM BILLING DEPA			0.00	35.82
A10100 A10100	211144 211144	10/28/21 11174	AMAZON.COM BILLING DEPA			0.00 0.00	25.99
A10100 A10100	211144	10/28/21 11174 10/28/21 11174	AMAZON.COM BILLING DEPA AMAZON.COM BILLING DEPA			0.00	4.99 17.98
A10100 A10100	211144	10/28/21 11174	AMAZON.COM BILLING DEPA			0.00	11.98
A10100 A10100	211144	10/28/21 11174	AMAZON.COM BILLING DEPA			0.00	99.98
A10100	211144	10/28/21 11174	AMAZON.COM BILLING DEPA			0.00	27.89
A10100	211144	10/28/21 11174	AMAZON.COM BILLING DEPA			0.00	14.93
A10100	211144	10/28/21 11174	AMAZON.COM BILLING DEPA			0.00	72.20
A10100	211144	10/28/21 11174	AMAZON.COM BILLING DEPA			0.00	57.98
A10100	211144	10/28/21 11174	AMAZON.COM BILLING DEPA			0.00	23.98
A10100	211144	10/28/21 11174	AMAZON.COM BILLING DEPA			0.00	8.99
A10100	211144	10/28/21 11174	AMAZON.COM BILLING DEPA			0.00	32.99
A10100	211144	10/28/21 11174	AMAZON.COM BILLING DEPA			0.00	24.99
A10100	211144	10/28/21 11174	AMAZON.COM BILLING DEPA	R 1113000000070025	TANKSTORM TOOL CHEST H	0.00	379.68

POWERSCHOOL DATE: 11/15/2021

TIME: 14:49:30

NORDONIA CITY SCHOOLS CHECK REGISTER - DISBURSEMENT FUND

PAGE NUMBER: 27

ACCTPA21

SELECTION CRITERIA: transact.yr='22' and transact.period='4' ACCOUNTING PERIOD: 5/22

CASH ACCT CHECK N	O ISSUE DT VENDOR	NAME	BUDGET UNIT	DESCRIPTION	SALES TAX	AMOUNT
A10100 211144	10/28/21 11174 10/28/21 11174	AMAZON.COM BILLING DEPAI	R 111300000000025 R 111300000000025 R 1113000000000025 R 1113000000000025 R 1121112000000025 R 1121112000000025 R 1121112000000025 R 1121112000000025 R 1121112000000025 R 113000000000025 R 1113000000000025 R 1113000000000025 R 1113000000000025 R 1111000000000025 R 1113000000000025 R 1111000000000025 R 1111000000000005 R 1242100000060000 R 124210000060000 R 112390000050000 R 112390000050000 R 1111000000000005 R 1111000000000005 R 1111000000000005 R 1111000000000000000000000000000000000	BOSTITCH FINISH NAILS, BOSTITCH FINISH NAILS, BOSTITCH 18 GAUGE BRAD BOSTITCH 18 GAUGE BRAD BOSTITCH BRAD NAILS, 1 Q-BITZ MINDWARE THINKFUN - SHAPE BY SH FUNGLISH - HASBRO GAMI DIXIT BOARD GAME - STO CAT CRIMES BRAIN GAME THINKFUN RUSH HOUR TRA MINDWARE Q-BITZ EXTREM MINDWARE MARBLE CIRCUI THINKFUN - CHOCOLATE F EST S & H BOOOGP3JB6 WESTCOTT RI BOO13CDGT6 ELMER'S BO7H39FDJT ARTEZA DRY BO7CVK7ZYL PREMIUM ECO BOOBL3ESU8 SAMSILL 3 R PARLTAMENTARY PROCEDUR CELERY PARCHMENT PAPER ESTIMATED SHIPPING/HAN 24 PCS SELF-STICK FURN ERASER WHITEBOARD MAGN EDUCATIONAL INSIGHTS BO7734BPB6 SAMSILL SHE BO7Z8FVZF9 PREMIUM ECO	0.00 0.00 0.00 0.00 0.00 0.00 0.00 0.0	10.48 9.99 5.88 7.08 20.40 29.90 41.50 31.97 12.99 21.99 25.95 25.95 20.71 1.95 99.84 27.96 58.70 42.99 239.92 64.00 125.82 36.93 19.78 14.58 95.88 48.99 25.99
A10100 211144 A10100 211144 TOTAL CHECK	10/28/21 11174 10/28/21 11174	AMAZON.COM BILLING DEPAI AMAZON.COM BILLING DEPAI			0.00 0.00 0.00	57.09 12.49 9,467.99
A10100 211145	10/28/21 118056 10/28/21 118056 10/28/21 118056 10/28/21 118056 10/28/21 118056 10/28/21 118056 10/28/21 118056 10/28/21 118056 10/28/21 118056 10/28/21 118056	FRIENDSOFFICE	111100000020000 111100000020000 111100000020000 111100000020000 111100000020000 111100000020000 111100000020000	SAN25026 SHARPIE HIGHL SAN25006, SHARPIE HIGHL SAN25009 SHARPIE HIGHL SAN25010 SHARPIE HIGHL SAN1920938, SHARPIE HI SAN80004, EXPO DRY-ERA SAN80003, EXPO DRY ERA BICGSMG11PE, PURPLE RO BSN65638M BUSINESS SOUR SAN65639 BUSINESS SOUR	0.00 0.00 0.00 0.00 0.00 0.00 0.00 0.0	38.56 38.88 38.28 39.08 28.84 47.91 42.93 9.39 3.18 8.92 295.97
A10100 211146 A10100 211146 A10100 211146 A10100 211146 A10100 211146 TOTAL CHECK	10/28/21 132000 10/28/21 132000 10/28/21 132000 10/28/21 132000 10/28/21 132000	GRAPHIC ENTERPRISES GRAPHIC ENTERPRISES GRAPHIC ENTERPRISES GRAPHIC ENTERPRISES GRAPHIC ENTERPRISES	1112000000060045 1111000000010045 1111000000050045	KM958 KONICA MINOLTA C KM808 KONICA MINOLTA C KM808 KONICA MINOLTA C KM808 KONICA MINOLTA C KMC450I KONICA MINOLTA	0.00 0.00 0.00 0.00 0.00 0.00	12,276.00 8,295.00 16,590.00 16,590.00 6,231.00 59,982.00
A10100 211147 A10100 211147	10/28/21 14425 10/28/21 14425	APPLE INC. APPLE INC.		D6701Z/A VOLUME PURCHA VOLUME PURCHASE PROGRA	0.00 0.00	1,500.00 299.99

TIME: 14:49:30 CHECK REGISTER - DISBURSEMENT FUND

POWERSCHOOL DATE: 11/15/2021 PAGE NUMBER: 28 NORDONIA CITY SCHOOLS ACCTPA21

SELECTION CRITERIA: transact.yr='22' and transact.period='4' ACCOUNTING PERIOD: 5/22

CACH ACCT	CHECK NO	TCCUE DT VEND	NOD NAME			DUDGET UNIT	DECCRIPTION	CALEC TAY	AMOUNT
CASH ACCI	CHECK NO	ISSUE DT VEND	OOR NAME			BUDGET UNIT	DESCRIPTION	SALES TAX	AMOUNT
TOTAL CHEC	K							0.00	1,799.99
A10100 A10100 TOTAL CHEC	211148 211148 K	10/28/21 1449 10/28/21 1449		OOD CENTERS OOD CENTERS			PLACEMENT FOR I. YOUNG ADDITIONAL PO REF#3267	0.00 0.00 0.00	5,209.60 3,440.64 8,650.24
A10100	211149	10/28/21 1770	051 IXL LEA	ARNING		111100000000025	IXL SITE LICENSE (ELA	0.00	1,800.00
A10100 A10100 A10100 A10100 A10100 A10100 A10100 A10100 A10100 A10100 A10100 A10100 A10100 A10100 A10100	211150 211150 211150 211150 211150 211150 211150 211150 211150 211150 211150 211150	10/28/21 2100 10/28/21 2100	000 KIMPTON	N PRINTING IN	IC IC IC IC IC IC IC IC	124160000000035 1261000000000045 1242400003150050 129300000000050 0189006419000600 0189006419000600 0189006419000600 0189006419000600 0189006419000600	1000 NORDONIA FOLDERS TEAM DRACO SHIRTS - SM MEDIUM LARGE XLARGE 2XL T-SHIRT, BELLA CANVAS	0.00 0.00 0.00 0.00 0.00 0.00 0.00 0.0	43.00 129.00 43.00 242.00 69.45 1,680.00 112.00 133.00 91.00 35.00 9.40 67.20 59.50 2,713.55
A10100 A10100 TOTAL CHEC	211151 211151 K	10/28/21 2215 10/28/21 2215					SEAL OF BILITERACY ASS SEAL OF BILITERACY ASS	0.00 0.00 0.00	155.00 139.00 294.00
A10100	211152	10/28/21 2220	065 LIFE TO	OUCH NATIONAL	. SCHO	0189001419000100	YEARBOOKS PURCHASED FO	0.00	546.50
A10100 A10100 A10100 A10100 A10100 TOTAL CHEC	211153 211153 211153 211153 211153 K	10/28/21 2247 10/28/21 2247 10/28/21 2247 10/28/21 2247 10/28/21 2247	'8 ELEANOI '8 ELEANOI '8 ELEANOI	R BARWIDI R BARWIDI R BARWIDI R BARWIDI R BARWIDI		2009749131500700 2009749131500700	ENTREPRENEURSHIP CLASS BLACK HOODIE - MEDIUM BLACK HOODIE - LARGE BLACK HOODIE - XL SHIPPING	0.00 0.00 0.00 0.00 0.00 0.00	107.35 322.20 322.20 107.40 50.00 909.15
A10100	211154	10/28/21 2498	396 ELIZABI	ETH MCCABE		0189002419000200	MISC SUPPLIES, SNACKS/	0.00	22.42
A10100	211155	10/28/21 2550	004 МОВҮМА	X EDUCATION L	.LC	1123700000000035	BUILDING ACCOUNT FOR	0.00	3,495.00
A10100	211156	10/28/21 2579) AMERICA	AN FIDELITY A	DMIN	1251000000000020	ACA TRACKING FEES FY21	0.00	370.70
A10100 A10100 A10100 A10100 A10100 A10100 TOTAL CHEC	211157 211157 211157 211157 211157 211157 211157 K	10/28/21 2611 10/28/21 2611 10/28/21 2611 10/28/21 2611 10/28/21 2611 10/28/21 2611 10/28/21 2611	.00 NASCO .00 NASCO .00 NASCO .00 NASCO .00 NASCO			1111000000020000 1112002000060000 1112002000060000 1112002000060000 1112002000060000	CLAY EARTHENWARE WHITE ESTIMATED SHIPPING/HAN 9715215 PENCILS 9717702 PASTE;S CHALK KNEEDED ERASER W/CASE 9740904 TAPE MASK 2500356 YARN BRIGHT	0.00 0.00 0.00 0.00 0.00 0.00 0.00	125.60 84.48 25.04 55.20 18.68 35.84 418.08 762.92
A10100	211158	10/28/21 2622	41 SUMMIT	EDUCATIONAL	SERVI	1121000000000025	REGISTRATION FOR MARY	0.00	125.00

CHECK REGISTER - DISBURSEMENT FUND

POWERSCHOOL DATE: 11/15/2021 TIME: 14:49:30 PAGE NUMBER: 29 NORDONIA CITY SCHOOLS ACCTPA21

SELECTION CRITERIA: transact.yr='22' and transact.period='4' ACCOUNTING PERIOD: 5/22

CASH ACC	T CHECK NO	ISSUE DT VENDOR	NAME	BUDGET UNIT	DESCRIPTION	SALES TAX	AMOUNT
A10100 A10100 TOTAL CH	211158 211158 ECK	10/28/21 262241 10/28/21 262241	SUMMIT EDUCATIONAL SERVI SUMMIT EDUCATIONAL SERVI			0.00 0.00 0.00	500.00 125.00 750.00
A10100	211159	10/28/21 262397	NEWSELA, INC.	1111000000000025	SUBSCRIPTION TO NEWSEL	0.00	4,235.00
A10100 A10100 TOTAL CH	211160 211160 ECK	10/28/21 262402 10/28/21 262402	NEWS 2 YOU NEWS 2 YOU		NEWS2YOU SUBSCRIPTIONS UNIQUE LEARNING SYSTEM	0.00 0.00 0.00	878.60 3,202.30 4,080.90
A10100 A10100 A10100 A10100 A10100 A10100 A10100 A10100 TOTAL CH	211161 211161 211161 211161 211161 211161 211161 211161 211161	10/28/21 263000 10/28/21 263000 10/28/21 263000 10/28/21 263000 10/28/21 263000 10/28/21 263000 10/28/21 263000 10/28/21 263000	ALFRED NICKLES BAKERY	0060000312000041 0060000312000041 0060000312000041 0060000312000041 0060000312000041	BREAD DELIVERIES FOR U	0.00 0.00 0.00 0.00 0.00 0.00 0.00	31.11 45.88 67.72 104.33 134.94 143.40 171.96 29.86 729.20
A10100 A10100 A10100 A10100 A10100 A10100 TOTAL CH	211162 211162 211162 211162 211162 211162 ECK	10/28/21 27495 10/28/21 27495 10/28/21 27495 10/28/21 27495 10/28/21 27495 10/28/21 27495	BLICK ART MATERIALS BLICK ART MATERIALS BLICK ART MATERIALS BLICK ART MATERIALS BLICK ART MATERIALS BLICK ART MATERIALS	1112002000060000 1112002000060000 1112002000060000 1112002000060000	11209-1036 IRIDESCENT 21431-1001 MAPED SHARP 00350-1019 PRANG SETS 60959-0000 FACE FORMS 13152-1023 CRSCENT CHI ART SUPPLIES - MAX AMO	0.00 0.00 0.00 0.00 0.00 0.00 0.00	25.92 24.30 46.34 66.00 39.98 797.86 1,000.40
A10100	211163 211163	10/28/21 278004 10/28/21 278004	STAPLES, INC.	112490000060000 112490000060000 112490000060000 112490000060000 112490000060000 112490000060000 112490000060000 111300000070000 111300000070000 111200000060006 111200000060006 111200000060006 111200000060006 111200000060006 111200000060006	FINE TIP MARKERS ULTRA FINE TIP MARKERS CHALK ASSORTED DRAWINNG CHALK POST IT NOTES DRY ERASE BOARDS NOISE CANCELLING HEADS DRY ERASE MARKERS ASS HANGING FILES ROLLING CHAIRS FOR FRO PLEXIGLASS SIGN HOLDER CLINIC PRINTER TONER C HEADPHONES MAGNETIC HOODS	0.00 0.00 0.00 0.00 0.00 0.00 0.00 0.0	11.98 6.69 11.94 6.38 3.58 20.98 24.99 13.99 28.58 4.79 389.97 351.60 61.19 112.35 15.49 14.58 31.99 9.29 -65.16 65.16 189.99
A10100	211164	10/28/21 301273	RACHEL WIXEY & ASSOC.	1110000000000050	SUBSTITUTE TEACHERS SE	0.00	8,534.57

POWERSCHOOL DATE: 11/15/2021 PAGE NUMBER: 30 NORDONIA CITY SCHOOLS ACCTPA21 TIME: 14:49:30 CHECK REGISTER - DISBURSEMENT FUND

SELECTION CRITERIA: transact.yr='22' and transact.period='4' ACCOUNTING PERIOD: 5/22

CASH ACCT	CHECK NO	ISSUE DT	VENDOR	NAME	BUDGET UNIT	DESCRIPTION	SALES TAX	AMOUNT
A10100	211165	10/28/21	361697	SHAWN E. JIVIDEN	1121000000000025	GIFTED CONSULTATION WO	0.00	1,560.00
A10100 A10100 A10100 TOTAL CHE	211166 211166 211166 CK	10/28/21 10/28/21 10/28/21	364591	SCHOOL SPECIALTY, LLC SCHOOL SPECIALTY, LLC SCHOOL SPECIALTY, LLC	1111002000050000	UCREATE MIXED MEDIA PA JACK RICHESON BULK DRA MANILLA DRAWING PAPER	0.00 0.00 0.00 0.00	97.04 86.70 55.36 239.10
A10100 A10100 A10100 A10100 TOTAL CHE	211167 211167 211167 211167 CK	10/28/21 10/28/21 10/28/21 10/28/21	371972 371972	SHIRTCHAMPS.COM SHIRTCHAMPS.COM SHIRTCHAMPS.COM SHIRTCHAMPS.COM	2009749131500700 2009749131500700	ENTREPRENEURSHIP CLASS BLACK CREWNECK - MEDIU BLACK CREWNECK - LARGE BLACK CREWNECK - XL	0.00 0.00 0.00 0.00 0.00	86.30 86.30 129.45 45.20 347.25
A10100	211168	10/28/21	379226	SUBURBAN SCHOOL TRANSPOR	1282100000000035	SUBURBAN TRANSPORTATIO	0.00	35,278.00
A10100 A10100 TOTAL CHE	211169 211169 CK	10/28/21 10/28/21		TEACHER SYNERGY LLC TEACHER SYNERGY LLC		TEACHERS PAY TEACHERS VARIOUS DOWNLOADABLE T	0.00 0.00 0.00	187.07 235.15 422.22
A10100 A10100 A10100 A10100 A10100 A10100 A10100 A10100 TOTAL CHEC	211170 211170 211170 211170 211170 211170 211170 211170 211170	10/28/21 10/28/21 10/28/21 10/28/21 10/28/21 10/28/21 10/28/21 10/28/21	41279 41279 41279 41279 41279 41279	CDW-G COMPUTER CENTERS I	507992211100000 507992211100000 507992211100000 507992211100000 5079922111000000 5079922111000000	GOOGLE CHROME EDUCATIO NEWLINE TRUTOUCH 7519R NEWLINE TRUTOUCH 7519R NEWLINE TRUTOUCH 7519R NEWLINE TRUETOUCH MOBI NEWLINE TRUTOUCH 7519R	0.00 0.00 0.00 0.00 0.00 0.00 0.00 0.0	106,030.00 13,830.00 28,800.00 57,600.00 43,200.00 7,200.00 28,800.00 84,000.00 369,460.00
A10100	211171	10/28/21	421588	VARITRONICS LLC	1222300000000000	IMC SUPPLIES: PERFECTA	0.00	329.99
A10100 A10100 TOTAL CHE	211172 211172 CK	10/28/21 10/28/21		CAROLINA BIOLOGICAL CAROLINA BIOLOGICAL	111300000070007 1113000000070007	BIOLOGY SUPPLIES: ENZY SHIPPING.	0.00 0.00 0.00	1,450.39 143.83 1,594.22
A10100 A10100 A10100 TOTAL CHE	211173 211173 211173 CK	10/28/21 10/28/21 10/28/21	441300	WARD'S NATURAL SCIENCE WARD'S NATURAL SCIENCE WARD'S NATURAL SCIENCE		BIOLOGY SUPPLIES: ELOD BIOLOGY SUPPLIES: ELOD SHIPPING	0.00 0.00 0.00 0.00	21.90 105.00 13.67 140.57
A10100 A10100 A10100 A10100 A10100 A10100 A10100 TOTAL CHEC	211174 211174 211174 211174 211174 211174 211174 CK	10/28/21 10/28/21 10/28/21 10/28/21 10/28/21 10/28/21 10/28/21	52005 52005 52005 52005 52005	PNC BANK	111300000070004 0189707419000700 0189707419000700 0189707419000700 0189707419000700	FOOD & SUPPLIES FOR FO FOOD & SUPPLIES FOR FO SUPPLIES & MATERIALS F SUPPLIES & MATERIALS F SUPPLIES & MATERIALS F SUPPLIES & MATERIALS F BALLOONS, WATER, CUPS,	0.00 0.00 0.00 0.00 0.00 0.00 0.00	139.63 175.26 20.98 56.66 275.09 290.41 97.71 1,055.74
A10100	211175	10/28/21	52010	PNC BANK	123100000000050	REIMBURSEMENT FOR SUPE	0.00	132.81

POWERSCHOOL DATE: 11/15/2021 TIME: 14:49:30

PAGE NUMBER: 31 NORDONIA CITY SCHOOLS ACCTPA21 CHECK REGISTER - DISBURSEMENT FUND

SELECTION CRITERIA: transact.yr='22' and transact.period='4' ACCOUNTING PERIOD: 5/22

CASH ACCT	CHECK NO	ISSUE DT VENDOR	NAME	BUDGET UNIT	DESCRIPTION	SALES TAX	AMOUNT
A10100	211176	10/28/21 52015	PNC BANK	1124900000060000	COOKING IN MULTI HANDI	0.00	32.93
A10100	211177	10/28/21 52017	PNC BANK	3009007459000717	GIANT EAGLE	0.00	10.76
A10100	211178	10/28/21 52018	PNC BANK	0189002419000200	MISC EXPENSE ITEMS FOR	0.00	17.98
A10100 A10100 A10100 TOTAL CHE	211179 211179 211179 CK	10/28/21 735 10/28/21 735 10/28/21 735	WINSOR LEARNING, INC. WINSOR LEARNING, INC. WINSOR LEARNING, INC.	1111000000000025	130-3200 ALPHABET BOOK 520-4650 LETTER TACTIL EST S & H 10% - \$8 MIN	0.00 0.00 0.00 0.00	170.00 350.00 52.00 572.00
A10100 A10100 TOTAL CHEC	211180 211180 CK	10/28/21 78096 10/28/21 78096	EDVOTEK INC EDVOTEK INC	111300000070007 1113000000070007	SCIENCE DEPT SUPPLIES: SHIPPING	0.00 0.00 0.00	573.00 63.03 636.03
A10100 A10100 A10100 TOTAL CHE	211181 211181 211181 CK	10/28/21 859091 10/28/21 859091 10/28/21 859091	ZANER-BLOSER INC. ZANER-BLOSER INC. ZANER-BLOSER INC.		9781453117286 SPELLING 9781453117378 SPELLING S & H QUOTE # 00	0.00 0.00 0.00 0.00	41.98 121.49 14.71 178.18
A10100	211182	10/28/21 97050	ELECTRICAL APPLIANCE REP	0060000312000041	REF PO 326323 CLOSED I	0.00	538.00
A10100 A10100 A10100 TOTAL CHE	211183 211183 211183 CK	10/28/21 97413 10/28/21 97413 10/28/21 97413	ARAMSCO, INC. ARAMSCO, INC. ARAMSCO, INC.	1272000000000045	SIMPLY SOFT FOAMING HA MELON URINAL BUDDIES MANGO URINAL BUDDIES	0.00 0.00 0.00 0.00	3,900.00 174.72 174.72 4,249.44
A10100 A10100 A10100 A10100 A10100 A10100 A10100 A10100 A10100 A10100 A10100 A10100 AT0100 AT0100 AT0100	V211087 V211087 V211087 V211087 V211087 V211087 V211087 V211087 V211087 V211087 V211087 V211087 V211087	10/29/21 999021 10/29/21 999021	STARK COUNTY ESC BENEFIT	11100000000000000000011100000000000000	EE VISION YAGIELA EE DENTAL BENNETT EE DENTAL YAGIELA ER VISION BENNETT ER VISION YAGIELA ER DENTAL BENNETT ER DENTAL YAGIELA EE MEDICAL YAGIELA EE MEDICAL BENNETT ER MEDICAL BENNETT	0.00 0.00 0.00 0.00 0.00 0.00 0.00 0.0	2.00 2.00 38.36 38.36 48.94 48.94 201.43 201.43 333.94 333.94 1,753.23 1,753.23
TOTAL CASI	H ACCOUNT					0.00	1,189,543.37
A10102	210929	10/14/21 888007	OAPSE CHAPTER #246	0010000	DED:7001 OAPSE DUES	0.00	3,009.67
A10102	210930	10/14/21 888008	FRIENDS OF NORDONIA SCHO	0010000	DED:7051 FRNDS NRD	0.00	218.00
A10102	210931	10/14/21 888009	SUMMIT FEDERAL CREDIT UN	0010000	DED:7052 SUMMIT CU	0.00	800.00
A10102	210932	10/14/21 888010	AFSCME PEOPLE	0010000	DED:7053 AFSCME	0.00	12.51
A10102	210933	10/14/21 888011	OEA CHILDREN & PUBLIC ED	0010000	DED:7054 OEA	0.00	1.00

POWERSCHOOL DATE: 11/15/2021 TIME: 14:49:30 PAGE NUMBER: 32 NORDONIA CITY SCHOOLS ACCTPA21 CHECK REGISTER - DISBURSEMENT FUND

SELECTION CRITERIA: transact.yr='22' and transact.period='4' ACCOUNTING PERIOD: 5/22

CASH ACCT CHECK NO	ISSUE DT VENDOR	NAME	BUDGET UNIT	DESCRIPTION	SALES TAX	AMOUNT
A10102 210934	10/14/21 888012	UNITED WAY OF SUMMIT COU	0010000	DED:7055 UNTD WY	0.00	69.26
A10102 210935 A10102 210935 A10102 210935 TOTAL CHECK	10/14/21 999023 10/14/21 999023 10/14/21 999023	STARK COUNTY - ESC FLEX STARK COUNTY - ESC FLEX STARK COUNTY - ESC FLEX	0010000	DED:5000 FLEX DEP DED:5001 FLEX HLTH DED:5003 FLEX HLTH	0.00 0.00 0.00 0.00	319.26 3,186.34 1,165.94 4,671.54
A10102 211102 A10102 211102 TOTAL CHECK	10/29/21 2555 10/29/21 2555	AFLAC AFLAC	0010000 0010000	DED:6019 AFLAC DED:6019 AFLAC	0.00 0.00 0.00	79.47 79.47 158.94
A10102 211103 A10102 211103 TOTAL CHECK	10/29/21 41277 10/29/21 41277	CCA DIVISION OF TAXATION CCA DIVISION OF TAXATION		DED:16000R CLEVELAND DED:16000R CLEVELAND	0.00 0.00 0.00	77.22 77.72 154.94
A10102 211104	10/29/21 888006	NHEA	0010000	DED:7000 NHEA	0.00	18,690.01
A10102 211105	10/29/21 888007	OAPSE CHAPTER #246	0010000	DED:7001 OAPSE DUES	0.00	3,009.67
A10102 211106	10/29/21 888008	FRIENDS OF NORDONIA SCHO	0010000	DED:7051 FRNDS NRD	0.00	218.00
A10102 211107	10/29/21 888009	SUMMIT FEDERAL CREDIT UN	0010000	DED:7052 SUMMIT CU	0.00	800.00
A10102 211108	10/29/21 888010	AFSCME PEOPLE	0010000	DED:7053 AFSCME	0.00	12.51
A10102 211109	10/29/21 888011	OEA CHILDREN & PUBLIC ED	0010000	DED:7054 OEA	0.00	1.00
A10102 211110	10/29/21 888012	UNITED WAY OF SUMMIT COU	0010000	DED:7055 UNTD WY	0.00	69.26
A10102 211111 A10102 211111 A10102 211111 TOTAL CHECK	10/29/21 999023 10/29/21 999023 10/29/21 999023	STARK COUNTY - ESC FLEX STARK COUNTY - ESC FLEX STARK COUNTY - ESC FLEX	0010000	DED:5003 FLEX HLTH DED:5000 FLEX DEP DED:5001 FLEX HLTH	0.00 0.00 0.00 0.00	1,165.94 319.26 3,323.85 4,809.05
A10102 211112 A10102 211112 TOTAL CHECK	10/29/21 999126 10/29/21 999126	CITY OF BRUNSWICK CITY OF BRUNSWICK	0010000 0010000	DED:09680R BRUNSWICK DED:09680R BRUNSWICK	0.00 0.00 0.00	240.92 243.34 484.26
A10102 211113 A10102 211113 A10102 211113 A10102 211113 TOTAL CHECK	10/29/21 999135 10/29/21 999135 10/29/21 999135 10/29/21 999135	CITY OF PARMA CITY OF PARMA CITY OF PARMA CITY OF PARMA	0010000 0010000 0010000 0010000	DED:61000R PARMA DED:61000C PARMA DED:61000C PARMA DED:61000R PARMA	0.00 0.00 0.00 0.00 0.00	44.50 11.07 10.49 46.14 112.20
A10102 211114 A10102 211114 TOTAL CHECK	10/29/21 999138 10/29/21 999138	CITY OF STOW CITY OF STOW	0010000 0010000	DED:74944R STOW DED:74944R STOW	0.00 0.00 0.00	743.87 807.53 1,551.40
A10102 V210912	10/15/21 199156	C.S.E.A.	0010000	DED:1200 CHILDSUP	0.00	1,527.25
A10102 V210913	10/15/21 999002	STATE TEACHERS RETIRE	0010000	DED:0013 PU/PU STRS	0.00	1,055.51

CHECK REGISTER - DISBURSEMENT FUND

POWERSCHOOL DATE: 11/15/2021 TIME: 14:49:30 PAGE NUMBER: 33 NORDONIA CITY SCHOOLS ACCTPA21

SELECTION CRITERIA: transact.yr='22' and transact.period='4' ACCOUNTING PERIOD: 5/22

CASH ACCT	CHECK NO	ISSUE DT VI	ENDOR	NAME	BUDGET UNIT	DESCRIPTION	SALES TAX	AMOUNT
A10102 A10102 A10102 TOTAL CHE	V210913 V210913 V210913 CK	10/15/21 99 10/15/21 99 10/15/21 99	99002	STATE TEACHERS RETIRE STATE TEACHERS RETIRE STATE TEACHERS RETIRE	0010000 0010000 0010000	DED:0017 PU STRS DED:0012 PU STRS DED:0010 STRS	0.00 0.00 0.00 0.00	2,126.12 5,569.28 122,015.27 130,766.18
A10102 A10102 A10102 TOTAL CHE	V210914 V210914 V210914 CK	10/15/21 99 10/15/21 99 10/15/21 99	99003	SCHOOL EMPLOYEES RETIRE SCHOOL EMPLOYEES RETIRE SCHOOL EMPLOYEES RETIRE	0010000 0010000 0010000	DED:0020 SERS DED:0024 PU SERS DED:0025 PU PU SERS	0.00 0.00 0.00 0.00	24,975.35 1,287.73 595.83 26,858.91
A10102 A10102 A10102 A10102 TOTAL CHE	V210915 V210915 V210915 V210915 CK	10/15/21 99 10/15/21 99 10/15/21 99 10/15/21 99	99006 99006	FIRST NATIONAL BANK FIRST NATIONAL BANK FIRST NATIONAL BANK FIRST NATIONAL BANK	0010000 0010000 0010000 0010000	DED:4000 LIFE 50K DED:*FI FICA DED:*FM MEDICARE DED:*FT FED TAX	0.00 0.00 0.00 0.00 0.00	163.07 77.50 33,396.78 101,179.12 134,816.47
A10102	V210916	10/15/21 99	99141	VOYA RETIRE INSURANCE &	0010000	DED:6001 VOYA	0.00	90.00
A10102	V210917	10/15/21 99	99142	METROPOLITAN LIFE INS CO	0010000	DED:6002 MTRP LIFE	0.00	25.00
A10102	V210918	10/15/21 99	99143	RELIASTAR LIFE INSURANCE	0010000	DED:6003 RELISTAR	0.00	150.00
A10102	V210919	10/15/21 99	99144	GALIC	0010000	DED:6004 GALIC	0.00	1,343.13
A10102 A10102 TOTAL CHE	V210920 V210920 CK	10/15/21 99 10/15/21 99		SECURITY BENEFIT GROUP SECURITY BENEFIT GROUP	0010000 0010000	DED:6005 SECURITY DED:6020 SECURITY B	0.00 0.00 0.00	2,463.39 876.00 3,339.39
A10102	V210921	10/15/21 99	99148	NYLIAC	0010000	DED:6008 NYLIAC	0.00	75.00
A10102	V210922	10/15/21 99	99149	OASBO 457	0010000	DED:6015 OASBO	0.00	1,105.00
A10102	V210923	10/15/21 99	99150	OPPENHEIMER	0010000	DED:6009 OPPENHM	0.00	100.00
A10102	V210924	10/15/21 99	99151	VALIC	0010000	DED:6010 VALIC	0.00	85.00
A10102 A10102 TOTAL CHE	V210925 V210925 CK	10/15/21 99 10/15/21 99		THE LEGEND GROUP	0010000 0010000	DED:6016 LEGEND GRP DED:6011 LEGEND GRP	0.00 0.00 0.00	2,042.00 3,756.00 5,798.00
A10102	V210926	10/15/21 99	99153	FORESTERS FINANCIAL	0010000	DED:6012 FORSTRS	0.00	200.00
A10102	V210927	10/15/21 99	99154	AXA EQUITABLE LIFE INS C	0010000	DED:6013 AXA	0.00	9,351.50
A10102	V210928	10/15/21 99	99156	OHIO BUSINESS GATEWAY	0010000	DED:6017 OH DEF CMP	0.00	2,417.50
A10102	V211081	10/29/21 19	99156	C.S.E.A.	0010000	DED:1200 CHILDSUP	0.00	1,527.25
A10102 A10102 A10102 A10102	V211082 V211082 V211082 V211082	10/29/21 3 10/29/21 3 10/29/21 3 10/29/21 3	51558 51558	R.I.T.A. R.I.T.A. R.I.T.A. R.I.T.A.	0010000 0010000 0010000 0010000	DED:56448W NORTHFIELD DED:36651R HUDSON DED:19778R CUY FALLS DED:78050R TWINSBURG	0.00 0.00 0.00 0.00	2,869.82 437.85 445.18 541.70

POWERSCHOOL DATE: 11/15/2021 NORDONIA CITY SCHOOLS TIME: 14:49:30 CHECK REGISTER - DISBURSEMENT FUND

SELECTION CRITERIA: transact.yr='22' and transact.period='4' ACCOUNTING PERIOD: 5/22

FUND/SCC - 0010000 - GENERAL FUND

ANDIOLO VILIORS 10/29/13 51558 R.I.T.A. 0010000 DED:56459768 MACEDONIA 0.00 633.45 A10102 VILIORS 10/29/21 51558 R.I.T.A. 0010000 DED:639768 MACEDONIA 0.00 974.67 A10102 VILIORS 10/29/21 51558 R.I.T.A. 0010000 DED:077908 BSTN HTS 0.00 374.18 A10102 VILIORS 10/29/21 51558 R.I.T.A. 0010000 DED:077908 BSTN HTS 0.00 374.18 A10102 VILIORS 10/29/21 51558 R.I.T.A. 0010000 DED:077908 BSTN HTS 0.00 374.18 A10102 VILIORS 10/29/21 51558 R.I.T.A. 0010000 DED:077908 BSTN HTS 0.00 374.18 A10102 VILIORS 10/29/21 51558 R.I.T.A. 0010000 DED:077908 BSTN HTS 0.00 374.18 A10102 VILIORS 10/29/21 51558 R.I.T.A. 0010000 DED:077908 BSTN HTS 0.00 374.18 A10102 VILIORS 10/29/21 51558 R.I.T.A. 0010000 DED:077908 BSTN HTS 0.00 176.55 A10102 VILIORS 10/29/21 51558 R.I.T.A. 0010000 DED:077508 BECKSYSTLL 0.00 176.55 A10102 VILIORS 10/29/21 51558 R.I.T.A. 0010000 DED:377508 CMPTOR 0.00 176.55 A10102 VILIORS 10/29/21 51558 R.I.T.A. 0010000 DED:377508 CMPTOR 0.00 79.25 A10102 VILIORS 10/29/21 51558 R.I.T.A. 0010000 DED:377508 CMPTOR 0.00 79.25 A10102 VILIORS 10/29/21 51558 R.I.T.A. 0010000 DED:377508 CMPTOR 0.00 176.55 A10102 VILIORS 10/29/21 51558 R.I.T.A. 0010000 DED:37008 RETOR 0.00 176.55 A10102 VILIORS 10/29/21 51558 R.I.T.A. 0010000 DED:37008 RETOR 0.00 176.25 A10102 VILIORS 10/29/21 51558 R.I.T.A. 0010000 DED:37008 RETOR 0.00 176.25 A10102 VILIORS 10/29/21 51558 R.I.T.A. 0010000 DED:37008 RETOR 0.00 1151.11 A10102 VILIORS 10/29/21 51558 R.I.T.A. 0010000 DED:37008 RETOR 0.00 1151.11 A10102 VILIORS 10/29/21 51558 R.I.T.A. 0010000 DED:37008 RETOR 0.00 1151.11 A10102 VILIORS 10/29/21 51558 R.I.T.A. 0010000 DED:37008 RETOR 0.00 1151.11 A10102 VILIORS 10/29/21 51558 R.I.T.A. 0010000 DED:37008 RETOR 0.00 1151.11 A10102 VILIORS 10/29/21 51558 R.I.T.A. 0010000 DED:37008 RETOR 0.00 1151.11 A10102 VILIORS 10/29/21 51558 R.I.T.A. 0010000 DED:37008 RETOR 0.00 175.25 A10102 VILIORS 10/29/21 51558 R.I.T.A. 0010000 DED:37008 RETOR 0.00 175.25 A10102 VILIORS 10/29/21 51558 R.I.T.A. 0010000 DED:37008 RETOR 0.00 175.25 A10102 VILIORS 10/29/21 51558 R.I.T.A			TCCUE DT \/5\\DOD		BUBGET 1111TT	DECCRETATION	644 E6 E444	****
ADDIQ V211082 10/29/21 315558 R.I.T.A. 0010000 DED:56448R NRFHIFELD 0.00 633.459 ADDIQ V211082 10/29/21 315558 R.I.T.A. 0010000 DED:56448R NACEDONIA 0.00 247.768 ADDIQ V211082 10/29/21 315588 R.I.T.A. 0010000 DED:030868 MACEDONIA 0.00 247.768 ADDIQ V211082 10/29/21 31558 R.I.T.A. 0010000 DED:030868 MARDRA 0.00 247.768 ADDIQ V211082 V21082 V2108	CASH ACCT	CHECK NO	ISSUE DT VENDOR	NAME	BUDGET UNIT	DESCRIPTION	SALES TAX	AMOUNT
A10102 V211082 10/29/21 351558 R.I.T.A. 0010000 DED: 459768 MARCEDNIA 0.00 974.67 A10102 V211082 10/29/21 351558 R.I.T.A. 0010000 DED: 600868 AURORA 0.00 330.38 T. A. 1. 1. 1. 1. 1. 1. 1. 1. 1. 1. 1. 1. 1.	A10102	V211082	10/29/21 351558	R.I.T.A.	0010000	DED:56448R NORTHFIELD	0.00	633.45
A10102 V211082 10/29/21 351558 R.I.T.A. 0010000 DED:03086R ANGRA 0.00 247.76 A10102 V211082 10/29/21 351558 R.I.T.A. 0010000 DED:0790R BSTN HTS 0.00 336.38 A10102 V211082 10/29/21 351558 R.I.T.A. 0010000 DED:09064R BRUW HTS 0.00 374.11 A10102 V211082 10/29/21 351558 R.I.T.A. 0010000 DED:09064R BRUW HTS 0.00 176.55 A10102 V211082 10/29/21 351558 R.I.T.A. 0010000 DED:09064R BRUW HTS 0.00 176.55 A10102 V211082 10/29/21 351558 R.I.T.A. 0010000 DED:09064R BRUW HTS 0.00 176.55 A10102 V211082 10/29/21 351558 R.I.T.A. 0010000 DED:08364R BRECKSVILL 0.00 176.55 A10102 V211082 10/29/21 351558 R.I.T.A. 0010000 DED:08364R BRECKSVILL 0.00 176.55 A10102 V211082 10/29/21 351558 R.I.T.A. 0010000 DED:08364R BRECKSVILL 0.00 79.29 A10102 V211082 10/29/21 351558 R.I.T.A. 0010000 DED:08364R BRECKSVILL 0.00 176.55 A10102 V211082 10/29/21 351558 R.I.T.A. 0010000 DED:08364R BRECKSVILL 0.00 179.29 A10102 V211082 10/29/21 351558 R.I.T.A. 0010000 DED:08364R BRECKSVILL 0.00 179.29 A10102 V211082 10/29/21 351558 R.I.T.A. 0010000 DED:08364R BRECKSVILL 0.00 179.29 A10102 V211082 10/29/21 351558 R.I.T.A. 0010000 DED:7998R SOLINATION 0.00 110.12 A10102 V211082 10/29/13 351558 R.I.T.A. 0010000 DED:7998R SOLINATION 0.00 110.12 A10102 V211082 10/29/13 351558 R.I.T.A. 0010000 DED:7998R SOLINATION 0.00 17.21 A10102 V211082 10/29/21 351558 R.I.T.A. 0010000 DED:7998R SOLINATION 0.00 17.21 A10102 V211082 10/29/21 351558 R.I.T.A. 0010000 DED:49644 MIDDLEBURG 0.00 17.22 A10102 V211082 10/29/21 351558 R.I.T.A. 0010000 DED:49644 MIDDLEBURG 0.00 17.22 A10102 V211082 10/29/21 351558 R.I.T.A. 0010000 DED:49644 MIDDLEBURG 0.00 17.22 A10102 V211082 10/29/21 351558 R.I.T.A. 0010000 DED:49644 MIDDLEBURG 0.00 54.99 A10102 V211082 10/29/21 351558 R.I.T.A. 0010000 DED:49644 MIDDLEBURG 0.00 54.99 A10102 V211082 10/29/21 351558 R.I.T.A. 0010000 DED:49644 MIDDLEBURG 0.00 54.99 A10102 V211082 10/29/21 351558 R.I.T.A. 0010000 DED:49644 MIDDLEBURG 0.00 54.99 A10102 V211082 10/29/21 351558 R.I.T.A. 0010000 DED:49644 MIDDLEBURG 0.00 54.99 A10102 V211082 10/29/21 351558 R.I.	A10102	V211082		R.I.T.A.	0010000	DED:45976R MACEDONIA	0.00	974.67
A10102 V211082 10/29/21 351558 R.I.T.A. 0010000 DED:077908 STN HTS 0.00 350.38 A10102 V211082 10/29/21 351558 R.I.T.A. 0010000 DED:37240R INDPMOCE 0.00 195.61 A10102 V211082 10/29/21 351558 R.I.T.A. 0010000 DED:37240R INDPMOCE 0.00 195.61 A10102 V211082 10/29/21 351558 R.I.T.A. 0010000 DED:37240R INDPMOCE 0.00 195.61 A10102 V211082 10/29/21 351558 R.I.T.A. 0010000 DED:3750R OWD VILL 0.00 182.53 A10102 V211082 10/29/21 351558 R.I.T.A. 0010000 DED:3750R OWD VILL 0.00 182.53 A10102 V211082 10/29/21 351558 R.I.T.A. 0010000 DED:5750R OWD VILL 0.00 182.53 A10102 V211082 10/29/21 351558 R.I.T.A. 0010000 DED:5750R OWD VILL 0.00 182.53 A10102 V211082 10/29/21 351558 R.I.T.A. 0010000 DED:5708R N ROYALDO 0.00 113.55 A10102 V211082 10/29/21 351558 R.I.T.A. 0010000 DED:5708R N ROYALDO 0.00 113.55 A10102 V211082 10/29/21 351558 R.I.T.A. 0010000 DED:5708R N ROYALDO 0.00 113.55 A10102 V211082 10/29/21 351558 R.I.T.A. 0010000 DED:7292R SOLON 0.00 167.71 A10102 V211082 10/29/21 351558 R.I.T.A. 0010000 DED:7292R SOLON 0.00 167.71 A10102 V211082 10/29/21 351558 R.I.T.A. 0010000 DED:7292R SOLON 0.00 167.71 A10102 V211082 10/29/21 351558 R.I.T.A. 0010000 DED:2498C GATES MILL 0.00 20.20 A10102 V211082 10/29/21 351558 R.I.T.A. 0010000 DED:2498C GATES MILL 0.00 20.20 A10102 V211082 10/29/21 351558 R.I.T.A. 0010000 DED:2498C GATES MILL 0.00 46.50 A10102 V211082 10/29/21 351558 R.I.T.A. 0010000 DED:7297R MACRODIA 0.00 46.50 A10102 V211082 10/29/21 351558 R.I.T.A. 0010000 DED:7297R MACRODIA 0.00 49.19 A10102 V211082 10/29/21 351558 R.I.T.A. 0010000 DED:7297R MACRODIA 0.00 50.25 A10102 V211082 10/29/21 351558 R.I.T.A. 0010000 DED:7297R MACRODIA 0.00 50.25 A10102 V211082 10/29/21 351558 R.I.T.A. 0010000 DED:7297R MACRODIA 0.00 50.25 A10102 V211082 10/29/21 351558 R.I.T.A. 0010000 DED:7297R MACRODIA 0.00 50.25 A10102 V211082 10/29/21 351558 R.I.T.A. 0010000 DED:7297R MACRODIA 0.00 50.25 A10102 V211082 10/29/21 351558 R.I.T.A. 0010000 DED:7297R MACRODIA 0.00 50.25 A10102 V211082 10/29/21 351558 R.I.T.A. 0010000 DED:72978 MACRODIA 0.00 50.25 A			10/29/21 351558	R.I.T.A.	0010000	DED:03086R AURORA	0.00	247.76
AD10102 V211082 10/29/21 351558 R.I.T.A. 0010000 DED:090648 RRDVW HTS 0.00 374.11 AD10102 V211082 10/29/21 351558 R.I.T.A. 0010000 DED:701086 RALMANGE 0.00 175.61 AD10102 V211082 10/29/21 351558 R.I.T.A. 0010000 DED:701086 RALMANGE 0.00 176.63 AD10102 V211082 10/29/21 351558 R.I.T.A. 0010000 DED:701086 RENTOR 0.00 79.29 AD10102 V211082 10/29/21 351558 R.I.T.A. 0010000 DED:701086 RENTOR 0.00 79.29 AD10102 V211082 10/29/21 351558 R.I.T.A. 0010000 DED:701086 RENTOR 0.00 131.55 AD10102 V211082 10/29/21 351558 R.I.T.A. 0010000 DED:701086 RENTOR 0.00 131.51 AD10102 V211082 10/29/21 351558 R.I.T.A. 0010000 DED:701086 RENTOR 0.00 131.51 AD10102 V211082 10/29/21 351558 R.I.T.A. 0010000 DED:701086 RENTOR 0.00 131.11 AD10102 V211082 10/29/21 351558 R.I.T.A. 0010000 DED:701086 RENTOR 0.00 131.11 AD10102 V211082 10/29/21 351558 R.I.T.A. 0010000 DED:701086 RENTOR 0.00 131.11 AD10102 V211082 10/29/21 351558 R.I.T.A. 0010000 DED:701086 RENTOR 0.00 131.11 AD10102 V211082 10/29/21 351558 R.I.T.A. 0010000 DED:40000 DED:400000 DED:4000000 DED:400000 DED:4000000 DED:400000 DED:4000000 DED:4000000 DED:400000 DED:4000000 DED:400000 DED:40		V211082	10/29/21 351558	R.I.T.A.		DED:07790R BSTN HTS	0.00	350.38
AD10102 V211082 10/29/21 351558 R.I.T.A. 0010000 DED: 37240R XNDPNDCE 0.00 195.61 AD10102 V211082 10/29/21 351558 R.I.T.A. 0010000 DED: 1083740R RECKSVILL 0.00 172.43 AD10102 V211082 10/29/21 351558 R.I.T.A. 0010000 DED: 1083648 RECKSVILL 0.00 172.43 AD10102 V211082 10/29/21 351558 R.I.T.A. 0010000 DED: 1083648 RECKSVILL 0.00 172.43 AD10102 V211082 10/29/21 351558 R.I.T.A. 0010000 DED: 1083648 RECKSVILL 0.00 179.29 AD10102 V211082 10/29/21 351558 R.I.T.A. 0010000 DED: 750148 STRTSBORD 0.00 113.55 AD10102 V211082 10/29/21 351558 R.I.T.A. 0010000 DED: 750148 STRTSBORD 0.00 113.55 AD10102 V211082 10/29/21 351558 R.I.T.A. 0010000 DED: 750148 STRTSBORD 0.00 133.11 AD10102 V211082 10/29/21 351558 R.I.T.A. 0010000 DED: 750148 STRTSBORD 0.00 160.12 AD10102 V211082 10/29/21 351558 R.I.T.A. 0010000 DED: 750148 STRTSBORD 0.00 160.12 AD10102 V211082 10/29/21 351558 R.I.T.A. 0010000 DED: 750148 STRTSBORD 0.00 160.12 AD10102 V211082 10/29/21 351558 R.I.T.A. 0010000 DED: 75048 CASTES MILL 0.00 17.5 AD10102 V211082 10/29/21 351558 R.I.T.A. 0010000 DED: 75048 CASTES MILL 0.00 17.5 AD10102 V211082 10/29/21 351558 R.I.T.A. 0010000 DED: 75048 CASTES MILL 0.00 17.5 AD10102 V211082 10/29/21 351558 R.I.T.A. 0010000 DED: 75048 CASTES MILL 0.00 46.50 AD10102 V211082 10/29/21 351558 R.I.T.A. 0010000 DED: 75048 CASTES MILL 0.00 46.50 AD10102 V211082 10/29/21 351558 R.I.T.A. 0010000 DED: 75048 CASTES MILL 0.00 50.25 AD10102 V211082 10/29/21 351558 R.I.T.A. 0010000 DED: 75048 CASTES MILL 0.00 50.25 AD10102 V211082 10/29/21 351558 R.I.T.A. 0010000 DED: 75048 CASTES MILL 0.00 50.25 AD10102 V211082 10/29/21 351558 R.I.T.A. 0010000 DED: 75048 CASTES MILL 0.00 50.25 AD10102 V211082 10/29/21 351558 R.I.T.A. 0010000 DED: 75048 CASTES MILL 0.00 50.25 AD10102 V211082 10/29/21 351558 R.I.T.A. 0010000 DED: 75048 CASTES MILL 0.00 50.25 AD10102 V211082 10/29/21 351558 R.I.T.A. 0010000 DED: 75048 CASTES MILL 0.00 50.25 AD10102 V211082 10/29/21 351558 R.I.T.A. 0010000 DED: 75048 CASTES MILL 0.00 50.25 AD10102 V211082 10/29/21 351558 R.I.T.A. 0010000 DED:			10/29/21 351558	R.I.T.A.		DED:09064R BRDVW HTS	0.00	374.11
AD10102 V211082 10/29/21 351558 R.I.T.A. 0010000 DED:77510R TALLMADGE 0.00 172.43 A101012 V211082 10/29/21 351558 R.I.T.A. 0010000 DED:77510R OWN VIR 0.00 185.23 A101012 V211082 10/29/21 351558 R.I.T.A. 0010000 DED:77510R OWN VIR 0.00 185.23 A101012 V211082 10/29/21 351558 R.I.T.A. 0010000 DED:77510R OWN VIR 0.00 185.23 A101012 V211082 10/29/21 351558 R.I.T.A. 0010000 DED:77510R NRTSTSORO 0.00 113.15 A101012 V211082 10/29/21 351558 R.I.T.A. 0010000 DED:77510R NRTSTSORO 0.00 133.11 A101012 V211082 10/29/21 351558 R.I.T.A. 0010000 DED:7750R NR NOYALTON 0.00 131.11 A101012 V211082 10/29/21 351558 R.I.T.A. 0010000 DED:7750R NR NOYALTON 0.00 131.11 A101012 V211082 10/29/21 351558 R.I.T.A. 0010000 DED:7750R NR NOYALTON 0.00 17.21 A101012 V211082 10/29/21 351558 R.I.T.A. 0010000 DED:7750R NR NOYALTON 0.00 17.21 A101012 V211082 10/29/21 351558 R.I.T.A. 0010000 DED:7750R NR NOYALTON 0.00 17.21 A101012 V211082 10/29/21 351558 R.I.T.A. 0010000 DED:7750R NR NOYALTON 0.00 17.21 A101012 V211082 10/29/21 351558 R.I.T.A. 0010000 DED:7750R NR NOYALTON 0.00 17.21 A101012 V211082 10/29/21 351558 R.I.T.A. 0010000 DED:7750R NR NOYALTON 0.00 17.21 A101012 V211082 10/29/21 351558 R.I.T.A. 0010000 DED:7750R MR NR		V211082	10/29/21 351558			DED:37240R INDPNDCE	0.00	195.61
AD10102 V211082 10/29/21 331558 R.I.T.A. O0110000 DED:083644 BRECKSVILL 0.00 176.55 A101012 V211082 10/29/21 331558 R.I.T.A. O0110000 DED:490566 MENTOR O. 0.0 73.25 A101012 V211082 10/29/21 331558 R.I.T.A. O0110000 DED:490566 MENTOR O. 0.0 73.25 A101012 V211082 10/29/21 331558 R.I.T.A. O0110000 DED:490566 MENTOR O. 0.0 131.31 11 A101012 V211082 10/29/21 331558 R.I.T.A. O0110000 DED:57058 MENTOR O. 0.0 131.31 11 A101012 V211082 10/29/21 331558 R.I.T.A. O0110000 DED:79258 SOLON 0.00 160.12 A101012 V211082 10/29/21 351558 R.I.T.A. O010000 DED:49644 MIDDLEBURG 0.00 17.52 A101012 V211082 10/29/21 351558 R.I.T.A. O010000 DED:49644 MIDDLEBURG 0.00 17.52 A101012 V211082 10/29/21 351558 R.I.T.A. O010000 DED:49644 MIDDLEBURG 0.00 17.52 A101012 V211082 10/29/21 351558 R.I.T.A. O010000 DED:49644 MIDDLEBURG 0.00 17.52 A101012 V211082 10/29/21 351558 R.I.T.A. O010000 DED:49644 MIDDLEBURG 0.00 17.52 A101012 V211082 10/29/21 351558 R.I.T.A. O010000 DED:49576 MACEDONIA 0.00 46.50 A10102 V211082 10/29/21 351558 R.I.T.A. O010000 DED:49576 MACEDONIA 0.00 46.50 A10102 V211082 10/29/21 351558 R.I.T.A. O010000 DED:49576 MACEDONIA 0.00 46.50 A10102 V211082 10/29/21 351558 R.I.T.A. O010000 DED:47366 M.M.H.H. O00 54.99 A10102 V211082 10/29/21 351558 R.I.T.A. O010000 DED:47366 M.M.H. M.E. O00 54.99 A10102 V211082 10/29/21 351558 R.I.T.A. O010000 DED:47366 M.M.H. M.E. O. 00 54.99 A10102 V211082 10/29/21 351558 R.I.T.A. O010000 DED:47366 M.M.H. M.E. O. 00 54.99 A10102 V211082 10/29/21 351558 R.I.T.A. O010000 DED:47366 M.M.H. M.E. O. 00 54.99 A10102 V211082 10/29/21 351558 R.I.T.A. O010000 DED:47566 M.M.H. M.E. O. 00 57.80 A10102 V211082 10/29/21 351558 R.I.T.A. O010000 DED:47566 M.M.H. M.E. O. 00 57.80 A10102 V211082 10/29/21 351558 R.I.T.A. O010000 DED:47566 M.M.H. M.E. O. 00 57.80 A10102 V211082 10/29/21 351558 R.I.T.A. O010000 DED:47566 M.M.H. M.E. O. 00 57.80 A10102 V211082 10/29/21 351558 R.I.T.A. O010000 DED:47566 M.M.H. M.E. O. 00 57.80 A10102 V211082 10/29/21 351558 R.I.T.A. O010000 DED:47576 M.M. M.H. M.E. O. 00 68.85 A10102 V2110		V211082	10/29/21 351558			DED:76106R TALLMADGE	0.00	
AD10102 V211082 10/29/21 331558 R.I.T.A. O0110000 DED:57750R OWD VILL 0.00 182.33 A101012 V211082 10/29/21 331558 R.I.T.A. O0110000 DED:57014R STRTSGORO 0.00 175.29 A101012 V211082 10/29/21 331558 R.I.T.A. O0110000 DED:57014R STRTSGORO 0.00 113.155 R.I.T.A. O0110000 DED:57014R STRTSGORO 0.00 17.21 A101012 V211082 10/29/21 331558 R.I.T.A. O0110000 DED:57014R STRTSGORO 0.00 17.22 A10102 V211082 10/29/21 331558 R.I.T.A. O0110000 DED:57014R GATES MILL 0.00 20.20 A101012 V211082 10/29/21 351558 R.I.T.A. O0110000 DED:57014R GATES MILL 0.00 20.20 A101012 V211082 10/29/21 351558 R.I.T.A. O0110000 DED:39498 GATES MILL 0.00 46.50 A101012 V211082 10/29/21 351558 R.I.T.A. O0110000 DED:39498 GATES MILL 0.00 46.50 A101012 V211082 10/29/21 351558 R.I.T.A. O0110000 DED:39498 GATES MILL 0.00 49.19 A101012 V211082 10/29/21 351558 R.I.T.A. O0110000 DED:39464 AVON LAKE 0.00 54.99 A101012 V211082 10/29/21 351558 R.I.T.A. O0110000 DED:39464 AVON LAKE 0.00 54.99 A101012 V211082 10/29/21 351558 R.I.T.A. O0110000 DED:39464 AVON LAKE 0.00 54.99 A101012 V211082 10/29/21 351558 R.I.T.A. O0110000 DED:39468 BAY VILEYIL 0.00 54.99 A101012 V211082 10/29/21 351558 R.I.T.A. O0110000 DED:39468 BAY VILEYIL 0.00 54.99 A101012 V211082 10/29/21 351558 R.I.T.A. O0110000 DED:39468 BAY VILEYIL 0.00 54.99 A101012 V211082 10/29/21 351558 R.I.T.A. O0110000 DED:39468 BAY VILEYIL 0.00 54.99 A101012 V211082 10/29/21 351558 R.I.T.A. O0110000 DED:39468 BAY VILEYIL 0.00 54.99 A101012 V211082 10/29/21 351558 R.I.T.A. O0110000 DED:39468 BAY VILEYIL 0.00 54.99 A101012 V211082 10/29/21 351558 R.I.T.A. O0110000 DED:39468 BAY VILEYIL 0.00 54.89 A101012 V21108			10/29/21 351558			DED:08364R BRECKSVILL	0.00	
AUDIO VILIORS 10/29/11 351558 R.I.T.A. OULOUDO DED:39058 MENTOR 0.00 13.151 AUDIO VILIORS 10/29/13 351558 R.I.T.A. OULOUDO DED:750148 STRTSBORD 0.00 13.151 AUDIO VILIORS 10/29/13 351558 R.I.T.A. OULOUDO DED:750148 STRTSBORD 0.00 13.151 AUDIO VILIORS 10/29/13 351558 R.I.T.A. OULOUDO DED:750268 N.R.OVALTON 0.00 17.21 AUDIO VILIORS 10/29/13 351558 R.I.T.A. OULOUDO DED:750268 N.R.OVALTON 0.00 17.22 AUDIO VILIORS 10/29/13 351558 R.I.T.A. OULOUDO DED:750260 CONSTON 0.00 17.22 AUDIO VILIORS 10/29/13 351558 R.I.T.A. OULOUDO DED:396644 MIDDLEBURG 0.00 17.22 AUDIO VILIORS 10/29/13 351558 R.I.T.A. OULOUDO DED:396766 MACEDONIA 0.00 46.50 AUDIO VILIORS 10/29/13 351558 R.I.T.A. OULOUDO DED:396766 MACEDONIA 0.00 46.50 AUDIO VILIORS 10/29/13 351558 R.I.T.A. OULOUDO DED:350304 WASSWORTH 0.00 49.19 AUDIO VILIORS 10/29/13 351558 R.I.T.A. OULOUDO DED:350304 WASSWORTH 0.00 50.25 AUDIO VILIORS 10/29/13 351558 R.I.T.A. OULOUDO DED:350304 WASSWORTH 0.00 50.25 AUDIO VILIORS 10/29/13 351558 R.I.T.A. OULOUDO DED:350304 WASSWORTH 0.00 50.25 AUDIO VILIORS 10/29/13 351558 R.I.T.A. OULOUDO DED:350566 NRL HTS C OULOUDO DED:350566			10/29/21 351558			DED:57750R OWD VILL	0.00	182.53
AUDIOU VILIORS 10/29/13 31558 R.I.T.A. OULDOOD DED:77008 N.ROYALTON 0.00 13.1.1 ALDIOUS VILIORS 10/29/13 31558 R.I.T.A. OULDOOD DED:77008 N.ROYALTON 0.00 13.1.1 ALDIOUS VILIORS 10/29/13 31558 R.I.T.A. OULDOOD DED:77008 N.ROYALTON 0.00 13.1.1 ALDIOUS VILIORS 10/29/13 31558 R.I.T.A. OULDOOD DED:77008 N.ROYALTON 0.00 16.7.1 ALDIOUS VILIORS 10/29/13 31558 R.I.T.A. OULDOOD DED:77008 N.ROYALTON 0.00 17.52 ALDIOUS VILIORS 10/29/13 31558 R.I.T.A. OULDOOD DED:79708 N.ROYALTON 0.00 17.52 ALDIOUS VILIORS 10/29/13 31558 R.I.T.A. OULDOOD DED:29498C GATES MILL 0.00 20.20 ALDIOUS VILIORS 10/29/13 31558 R.I.T.A. OULDOOD DED:29498C GATES MILL 0.00 46.50 ALDIOUS VILIORS 10/29/13 31558 R.I.T.A. OULDOOD DED:29498C GATES MILL 0.00 46.50 ALDIOUS VILIORS 10/29/13 31558 R.I.T.A. OULDOOD DED:39706 MACEDONIA 0.00 46.50 ALDIOUS VILIORS 10/29/13 31558 R.I.T.A. OULDOOD DED:39706 MACEDONIA 0.00 50.25 ALDIOUS VILIORS 10/29/13 31558 R.I.T.A. OULDOOD DED:39706 MACEDONIA 0.00 54.99 ALDIOUS VILIORS 10/29/13 31558 R.I.T.A. OULDOOD DED:39706 MACEDONIA 0.00 54.99 ALDIOUS VILIORS 10/29/13 31558 R.I.T.A. OULDOOD DED:39716 VERMILION 0.00 54.99 ALDIOUS VILIORS 10/29/13 31558 R.I.T.A. OULDOOD DED:39716 VERMILION 0.00 57.80 ALDIOUS VILIORS 10/29/13 31558 R.I.T.A. OULDOOD DED:39716 VERMILION 0.00 57.80 ALDIOUS VILIORS 10/29/13 31558 R.I.T.A. OULDOOD DED:39872 KENT 0.00 37.80 ALDIOUS VILIORS 10/29/13 31558 R.I.T.A. OULDOOD DED:39872 KENT 0.00 37.80 ALDIOUS VILIORS 10/29/13 31558 R.I.T.A. OULDOOD DED:39872 KENT 0.00 37.80 ALDIOUS VILIORS 10/29/13 31558 R.I.T.A. OULDOOD DED:39872 KENT 0.00 37.80 ALDIOUS VILIORS 10/29/13 31558 R.I.T.A. OULDOOD DED:39872 KENT 0.00 37.81 ALDIOUS VILIORS 10/29/13 31558 R.I.T.A. OULDOOD DED:39872 KENT 0.00 37.81 ALDIOUS VILIORS 10/29/13 31558 R.I.T.A. OULDOOD DED:39872 KENT 0.00 40.16 ALDIOUS VILIORS 10/29/13 31558 R.I.T.A. OULDOOD DED:39872 KENT 0.00 40.16 ALDIOUS VILIORS 10/29/13 31558 R.I.T.A. OULDOOD DED:39872 KENT 0.00 40.82 ALDIOUS VILIORS 10/29/13 31558 R.I.T.A. OULDOOD DED:39872 KENT 0.00 40.82 ALDIOUS VILIORS 10/29/13 31		V211082	10/29/21 351558	R.I.T.A.		DED:49056R MENTOR	0.00	79.29
AUDIO V211082 10/29/21 351588 R.I.T.A. 0010000 DED:739288 SOLDN 0.00 131.11 11 11 11 11 11 11 11 11 11 11 11 11			10/29/21 351558			DED: 75014R STRTSBORO	0.00	
AUDIOU VILIORS 10/29/X1 331538 R.I.T.A. OULOWO DED: 37760C NORTON 0.00 100.32 ADDITION 0.00 17.52 ADDITION	A10102	V211082	10/29/21 351558			DED: 57008R N ROYALION	0.00	
ADDITION	A10102	V211082	10/29/21 331338			DED: 72928K SOLON	0.00	100.12
ADDITION VILLOWS 107/39/11 351558 R.I.T.A. VILLOW VILL						DED: 40644 MIDDLEBURG	0.00	
A010102	A10102 A10102	V211002 V211082	10/29/21 331336			DED: 20/08C CATES MILL	0.00	
ADDITION VILOR V	A10102 A10102	V211082 V211082	10/29/21 331336			DED: 45076N MACEDONIA	0.00	46.50
A01002 V211082 10/29/21 351558 R.I.T.A. 0010000 DED:47306R MPL.HTS 0.00 35.25 A01012 V211082 10/29/21 351558 R.I.T.A. 0010000 DED:39716 VERMILION 0.00 \$4.99 A10102 V211082 10/29/21 351558 R.I.T.A. 0010000 DED:79716 VERMILION 0.00 \$4.99 A10102 V211082 10/29/21 351558 R.I.T.A. 0010000 DED:59966 N.RIDGEVIL 0.00 21.82 A10102 V211082 10/29/21 351558 R.I.T.A. 0010000 DED:59966 N.RIDGEVIL 0.00 21.82 A10102 V211082 10/29/21 351558 R.I.T.A. 0010000 DED:59966 N.RIDGEVIL 0.00 21.82 A10102 V211082 10/29/21 351558 R.I.T.A. 0010000 DED:59966 N.RIDGEVIL 0.00 32.51 A10102 V211082 10/29/21 351558 R.I.T.A. 0010000 DED:61686 PEPPER PIK 0.00 32.51 A10102 V211082 10/29/21 351558 R.I.T.A. 0010000 DED:45556R LYNDHURST 0.00 40.16 A10102 V211082 10/29/21 351558 R.I.T.A. 0010000 DED:39872 KENT 0.00 70.94 A10102 V211082 10/29/21 351558 R.I.T.A. 0010000 DED:39872 KENT 0.00 70.94 A10102 V211082 10/29/21 351558 R.I.T.A. 0010000 DED:39872 KENT 0.00 70.94 A10102 V211082 10/29/21 351558 R.I.T.A. 0010000 DED:39872 KENT 0.00 70.94 A10102 V211082 10/29/21 351558 R.I.T.A. 0010000 DED:39872 KENT 0.00 62.85 A10102 V211082 10/29/21 351558 R.I.T.A. 0010000 DED:3358 CHAGRIN FA 0.00 63.51 A10102 V211082 10/29/21 351558 R.I.T.A. 0010000 DED:3358 CHAGRIN FA 0.00 63.51 A10102 V211082 10/29/21 351558 R.I.T.A. 0010000 DED:3358 CHAGRIN FA 0.00 63.51 A10102 V211082 10/29/21 351558 R.I.T.A. 0010000 DED:3358 CHAGRIN FA 0.00 63.51 A10102 V211082 10/29/21 351558 R.I.T.A. 0010000 DED:3358 CHAGRIN FA 0.00 63.51 A10102 V211082 10/29/21 351558 R.I.T.A. 0010000 DED:48790R MEDINA 0.00 63.87 A10102 V211082 10/29/21 351558 R.I.T.A. 0010000 DED:57048 EUCLID 0.00 44.09 A10102 V211082 10/29/21 351558 R.I.T.A. 0010000 DED:57048 EUCLID 0.00 44.09 A10102 V211082 10/29/21 351558 R.I.T.A. 0010000 DED:57048 EUCLID 0.00 44.09 A10102 V211082 10/29/21 351558 R.I.T.A. 0010000 DED:66152 RMDRUE 0.00 44.09 A10102 V211082 10/29/21 351558 R.I.T.A. 0010000 DED:66152 RMDRUE 0.00 44.09 A10102 V211082 10/29/21 351558 R.I.T.A. 0010000 DED:57048 ENDINA 0.00 42.26 A10102 V211082 10/29/21 351558 R			10/29/21 331330			DED: 80304 WADSWORTH	0.00	
A10102 V211082 10/29/21 351558 R.I.T.A. 0010000 DED: 39164 AVON LAKE 0.00 54.99 A10102 V211082 10/29/21 351558 R.I.T.A. 0010000 DED: 39164 PERMILTON 0.00 54.99 A10102 V211082 10/29/21 351558 R.I.T.A. 0010000 DED: 69166 R.TDGEVTL 0.00 57.80 A10102 V211082 10/29/21 351558 R.I.T.A. 0010000 DED: 59666 R.TDGEVTL 0.00 21.82 A10102 V211082 10/29/21 351558 R.I.T.A. 0010000 DED: 59666 R.TDGEVTL 0.00 22.81 A10102 V211082 10/29/21 351558 R.I.T.A. 0010000 DED: 59666 R.TDGEVTL 0.00 22.81 A10102 V211082 10/29/21 351558 R.I.T.A. 0010000 DED: 59666 R.TDGEVTL 0.00 22.81 A10102 V211082 10/29/21 351558 R.I.T.A. 0010000 DED: 59666 R.TDGEVTL 0.00 22.81 A10102 V211082 10/29/21 351558 R.I.T.A. 0010000 DED: 59666 R.TDGEVTL 0.00 32.51 A10102 V211082 10/29/21 351558 R.I.T.A. 0010000 DED: 59668 PEPPER PTK 0.00 32.51 A10102 V211082 10/29/21 351558 R.I.T.A. 0010000 DED: 59668 V20 V21082 10/29/21 351558 R.I.T.A. 0010000 DED: 59872 KENT 0.00 40.16 A10102 V211082 10/29/21 351558 R.I.T.A. 0010000 DED: 59872 WINT HOTS 0.00 73.34 A10102 V211082 10/29/21 351558 R.I.T.A. 0010000 DED: 59832 WINT HOTS 0.00 62.85 A10102 V211082 10/29/21 351558 R.I.T.A. 0010000 DED: 59382 AVON 0.00 63.51 A10102 V211082 10/29/21 351558 R.I.T.A. 0010000 DED: 3852 AVON 0.00 63.51 A10102 V211082 10/29/21 351558 R.I.T.A. 0010000 DED: 3352 AVON 0.00 63.51 A10102 V211082 10/29/21 351558 R.I.T.A. 0010000 DED: 35352 AVON 0.00 63.51 A10102 V211082 10/29/21 351558 R.I.T.A. 0010000 DED: 257048 EUCLID 0.00 68.64 A10102 V211082 10/29/21 351558 R.I.T.A. 0010000 DED: 257048 EUCLID 0.00 68.64 A10102 V211082 10/29/21 351558 R.I.T.A. 0010000 DED: 257048 EUCLID 0.00 68.64 A10102 V211082 10/29/21 351558 R.I.T.A. 0010000 DED: 257048 EUCLID 0.00 42.28 A10102 V211082 10/29/21 351558 R.I.T.A. 0010000 DED: 257048 EUCLID 0.00 42.28 A10102 V211082 10/29/21 351558 R.I.T.A. 0010000 DED: 257048 EUCLID 0.00 42.28 A10102 V211082 10/29/21 351558 R.I.T.A. 0010000 DED: 257048 NORTHILL 0.00 425.28 A10102 V211082 10/29/21 351558 R.I.T.A. 0010000 DED: 257048 NORTHILL 0.00 12.28 A10102 V211082 10/29/21 3515	Δ10102	V211082	10/29/21 351558			DED: 47306R MPL HTS	0.00	
AD10102 V211082 10/29/21 351558 R.I.T.A. O010000 ODE)	A10102 A10102	V211082	10/29/21 351558	R T T A		DED: 03464 AVON LAKE	0.00	
ADDITION			10/29/21 351558			DED: 79716 VERMILION	0.00	
A10102 V211082 10/29/21 351558 R.I.T.A. 0010000 DED:56966 RTDGEVIL 0.00 29.31 A10102 V211082 10/29/21 351558 R.I.T.A. 0010000 DED:5098R STRSVLL 0.00 32.51 A10102 V211082 10/29/21 351558 R.I.T.A. 0010000 DED:61686 PEPPER PIK 0.00 32.51 A10102 V211082 10/29/21 351558 R.I.T.A. 0010000 DED:55566 LYNDHURST 0.00 40.16 A10102 V211082 10/29/21 351558 R.I.T.A. 0010000 DED:55566 LYNDHURST 0.00 70.94 A10102 V211082 10/29/21 351558 R.I.T.A. 0010000 DED:85848 WILLOUGHBY 0.00 73.34 A10102 V211082 10/29/21 351558 R.I.T.A. 0010000 DED:85848 WILLOUGHBY 0.00 73.34 A10102 V211082 10/29/21 351558 R.I.T.A. 0010000 DED:33358 CHAGRIN FA 0.00 63.87 A10102 V211082 10/29/21 351558 R.I.T.A. 0010000 DED:33358 CHAGRIN FA 0.00 63.87 A10102 V211082 10/29/21 351558 R.I.T.A. 0010000 DED:72494R SILVER LAK 0.00 63.87 A10102 V211082 10/29/21 351558 R.I.T.A. 0010000 DED:72494R SILVER LAK 0.00 68.64 A10102 V211082 10/29/21 351558 R.I.T.A. 0010000 DED:72494R SILVER LAK 0.00 68.64 A10102 V211082 10/29/21 351558 R.I.T.A. 0010000 DED:61652 RMBRVLE 0.00 82.28 A10102 V211082 10/29/21 351558 R.I.T.A. 0010000 DED:61652 RMBRVLE 0.00 44.09 A10102 V211082 10/29/21 351558 R.I.T.A. 0010000 DED:61652 RMBRVLE 0.00 44.09 A10102 V211082 10/29/21 351558 R.I.T.A. 0010000 DED:61652 RMBRVLE 0.00 44.09 A10102 V211082 10/29/21 351558 R.I.T.A. 0010000 DED:61652 RMBRVLE 0.00 49.24 A10102 V211082 10/29/21 351558 R.I.T.A. 0010000 DED:61652 RMBRVLE 0.00 49.24 A10102 V211082 10/29/21 351558 R.I.T.A. 0010000 DED:616648 DED:61668 DED:616	A10102	v211082	10/29/21 351558			DED: 04416 BAY VILLAG	0.00	
A10102 V211082 10/29/21 351558 R.I.T.A. 0010000 DED:75098R STRSVLL 0.00 29.31 A10102 V211082 10/29/21 351558 R.I.T.A. 0010000 DED:61686 PEPPER PTK 0.00 32.51 A10102 V211082 10/29/21 351558 R.I.T.A. 0010000 DED:39872R KENT 0.00 70.94 A10102 V211082 10/29/21 351558 R.I.T.A. 0010000 DED:39872R KENT 0.00 70.94 A10102 V211082 10/29/21 351558 R.I.T.A. 0010000 DED:39872R KENT 0.00 70.94 A10102 V211082 10/29/21 351558 R.I.T.A. 0010000 DED:38874R WILLOUGHBY 0.00 73.34 A10102 V211082 10/29/21 351558 R.I.T.A. 0010000 DED:78932 UNIV HGTS 0.00 62.85 A10102 V211082 10/29/21 351558 R.I.T.A. 0010000 DED:78932 UNIV HGTS 0.00 63.51 A10102 V211082 10/29/21 351558 R.I.T.A. 0010000 DED:33878 CHAGRIN FA 0.00 63.51 A10102 V211082 10/29/21 351558 R.I.T.A. 0010000 DED:33878 CHAGRIN FA 0.00 63.87 A10102 V211082 10/29/21 351558 R.I.T.A. 0010000 DED:25704R EUCLID 0.00 63.66 A4 A10102 V211082 10/29/21 351558 R.I.T.A. 0010000 DED:25704R EUCLID 0.00 81.09 A10102 V211082 10/29/21 351558 R.I.T.A. 0010000 DED:25704R EUCLID 0.00 82.28 A10102 V211082 10/29/21 351558 R.I.T.A. 0010000 DED:66152R RMDRVLE 0.00 44.09 A10102 V211082 10/29/21 351558 R.I.T.A. 0010000 DED:66152R RMDRVLE 0.00 44.09 A10102 V211082 10/29/21 351558 R.I.T.A. 0010000 DED:66152R RMDRVLE 0.00 44.09 A10102 V211082 10/29/21 351558 R.I.T.A. 0010000 DED:66152R MDRVLE 0.00 498.24 A10102 V211082 10/29/21 351558 R.I.T.A. 0010000 DED:66152R MACEDONIA 0.00 927.35 A10102 V211082 10/29/21 351558 R.I.T.A. 0010000 DED:66152R MACEDONIA 0.00 927.35 A10102 V211082 10/29/21 351558 R.I.T.A. 0010000 DED:76106R TALLMADGE 0.00 498.24 A10102 V211082 10/29/21 351558 R.I.T.A. 0010000 DED:76106R TALLMADGE 0.00 122.43 A10102 V211082 10/29/21 351558 R.I.T.A. 0010000 DED:76106R TALLMADGE 0.00 172.43 A10102 V211082 10/29/21 351558 R.I.T.A. 0010000 DED:76106R TALLMADGE 0.00 172.43 A10102 V211082 10/29/21 351558 R.I.T.A. 0010000 DED:77008R NOVALTON 0.00 172.43 A10102 V211082 10/29/21 351558 R.I.T.A. 0010000 DED:77008R NOVALTON 0.00 172.43 A10102 V211082 10/29/21 351558 R.I.T.A. 0010000 DED:77008R NOVALTON 0.00	A10102	V211082	10/29/21 351558			DED:56966 N RIDGEVIL	0.00	
A10102 V211082 10/29/21 351558 R.I.T.A. 0010000 DED:61686 PEPPER PIK 0.00 32.51 A10102 V211082 10/29/21 351558 R.I.T.A. 0010000 DED:39872R KENT 0.00 40.16 A10102 V211082 10/29/21 351558 R.I.T.A. 0010000 DED:39872R KENT 0.00 70.94 A10102 V211082 10/29/21 351558 R.I.T.A. 0010000 DED:39872R KENT 0.00 73.34 A10102 V211082 10/29/21 351558 R.I.T.A. 0010000 DED:39872R KENT 0.00 62.85 A10102 V211082 10/29/21 351558 R.I.T.A. 0010000 DED:39872R KENT 0.00 63.51 A10102 V211082 10/29/21 351558 R.I.T.A. 0010000 DED:3353 CHAGRIN FA 0.00 63.51 A10102 V211082 10/29/21 351558 R.I.T.A. 0010000 DED:3353 CHAGRIN FA 0.00 63.51 A10102 V211082 10/29/21 351558 R.I.T.A. 0010000 DED:72494R SILVER LAK 0.00 68.64 A10102 V211082 10/29/21 351558 R.I.T.A. 0010000 DED:27494R SILVER LAK 0.00 68.64 A10102 V211082 10/29/21 351558 R.I.T.A. 0010000 DED:48790R MEDINA 0.00 81.09 A10102 V211082 10/29/21 351558 R.I.T.A. 0010000 DED:48790R MEDINA 0.00 82.28 A10102 V211082 10/29/21 351558 R.I.T.A. 0010000 DED:48790R MEDINA 0.00 42.08 A10102 V211082 10/29/21 351558 R.I.T.A. 0010000 DED:48790R MEDINA 0.00 42.08 A10102 V211082 10/29/21 351558 R.I.T.A. 0010000 DED:48482R MYFLD HTS 0.00 44.09 A10102 V211082 10/29/21 351558 R.I.T.A. 0010000 DED:48482R MYFLD HTS 0.00 498.24 A10102 V211082 10/29/21 351558 R.I.T.A. 0010000 DED:56448R NORTHFIELD 0.00 498.24 A10102 V211082 10/29/21 351558 R.I.T.A. 0010000 DED:56448R NORTHFIELD 0.00 498.24 A10102 V211082 10/29/21 351558 R.I.T.A. 0010000 DED:56448R NORTHFIELD 0.00 498.24 A10102 V211082 10/29/21 351558 R.I.T.A. 0010000 DED:56448R NORTHFIELD 0.00 495.28 A10102 V211082 10/29/21 351558 R.I.T.A. 0010000 DED:56448R NORTHFIELD 0.00 495.24 A10102 V211082 10/29/21 351558 R.I.T.A. 0010000 DED:56448R NORTHFIELD 0.00 495.24 A10102 V211082 10/29/21 351558 R.I.T.A. 0010000 DED:56448R NORTHFIELD 0.00 495.24 A10102 V211082 10/29/21 351558 R.I.T.A. 0010000 DED:5700RR NORTHFIELD 0.00 12.65 A10102 V211082 10/29/21 351558 R.I.T.A. 0010000 DED:5700RR NORTHFIELD 0.00 12.65 A10102 V211082 10/29/21 351558 R.I.T.A. 0010000 DED:5700RR NORTHFI			10/29/21 351558			DED:75098R STRSVLL	0.00	29.31
A10102 V211082 10/29/21 351558 R.I.T.A. 0010000 DED: 39572K KENT 0.00 40.16 A10102 V211082 10/29/21 351558 R.I.T.A. 0010000 DED: 39872K KENT 0.00 70.94 A10102 V211082 10/29/21 351558 R.I.T.A. 0010000 DED: 85484R WILLOUGHBY 0.00 73.34 A10102 V211082 10/29/21 351558 R.I.T.A. 0010000 DED: 78932 UNIV HGTS 0.00 62.85 A10102 V211082 10/29/21 351558 R.I.T.A. 0010000 DED: 33552 AVON 0.00 63.51 A10102 V211082 10/29/21 351558 R.I.T.A. 0010000 DED: 33552 AVON 0.00 63.87 A10102 V211082 10/29/21 351558 R.I.T.A. 0010000 DED: 72494R STLVER LAK 0.00 68.64 A10102 V211082 10/29/21 351558 R.I.T.A. 0010000 DED: 725704R EUCLID 0.00 81.09 A10102 V211082 10/29/21 351558 R.I.T.A. 0010000 DED: 48790R MEDINA 0.00 82.28 A10102 V211082 10/29/21 351558 R.I.T.A. 0010000 DED: 48790R MEDINA 0.00 82.28 A10102 V211082 10/29/21 351558 R.I.T.A. 0010000 DED: 48790R MEDINA 0.00 44.09 A10102 V211082 10/29/21 351558 R.I.T.A. 0010000 DED: 66152R RMDRVLE 0.00 44.09 A10102 V211082 10/29/21 351558 R.I.T.A. 0010000 DED: 66152R RMDRVLE 0.00 44.09 A10102 V211082 10/29/21 351558 R.I.T.A. 0010000 DED: 66458 NORTHFIELD 0.00 498.24 A10102 V211082 10/29/21 351558 R.I.T.A. 0010000 DED: 56448R NORTHFIELD 0.00 498.24 A10102 V211082 10/29/21 351558 R.I.T.A. 0010000 DED: 56448R NORTHFIELD 0.00 498.24 A10102 V211082 10/29/21 351558 R.I.T.A. 0010000 DED: 56448R NORTHFIELD 0.00 498.24 A10102 V211082 10/29/21 351558 R.I.T.A. 0010000 DED: 56448R NORTHFIELD 0.00 435.28 A10102 V211082 10/29/21 351558 R.I.T.A. 0010000 DED: 78050R TWINSBURG 0.00 435.28 A10102 V211082 10/29/21 351558 R.I.T.A. 0010000 DED: 78050R TWINSBURG 0.00 435.28 A10102 V211082 10/29/21 351558 R.I.T.A. 0010000 DED: 78050R TWINSBURG 0.00 169.25 A10102 V211082 10/29/21 351558 R.I.T.A. 0010000 DED: 78050R TWINSBURG 0.00 172.43 A10102 V211082 10/29/21 351558 R.I.T.A. 0010000 DED: 78050R TWINSBURG 0.00 172.43 A10102 V211082 10/29/21 351558 R.I.T.A. 0010000 DED: 78050R TWINSBURG 0.00 172.43 A10102 V211082 10/29/21 351558 R.I.T.A. 0010000 DED: 78050R TWINSBURG 0.00 172.43 A10102 V211082 10/29/21 351558 R.I.T.A. 0	A10102	V211082	10/29/21 351558	R.I.T.A.		DED:61686 PEPPER PIK	0.00	32.51
A10102 V211082 10/29/21 351558 R.I.T.A. 0010000 DED:39872R KENT 0.00 70.94 A10102 V211082 10/29/21 351558 R.I.T.A. 0010000 DED:58484R WILLOUGHBY 0.00 73.34 A10102 V211082 10/29/21 351558 R.I.T.A. 0010000 DED:78932 UNIV HGTS 0.00 62.85 A10102 V211082 10/29/21 351558 R.I.T.A. 0010000 DED:3358 CHAGRIN FA 0.00 63.51 A10102 V211082 10/29/21 351558 R.I.T.A. 0010000 DED:03352 AVON 0.00 63.87 A10102 V211082 10/29/21 351558 R.I.T.A. 0010000 DED:27494R SILVER LAK 0.00 68.64 A10102 V211082 10/29/21 351558 R.I.T.A. 0010000 DED:27494R SILVER LAK 0.00 881.09 A10102 V211082 10/29/21 351558 R.I.T.A. 0010000 DED:48790R MEDINA 0.00 82.28 A10102 V211082 10/29/21 351558 R.I.T.A. 0010000 DED:66152R RMDRVLE 0.00 44.09 A10102 V211082 10/29/21 351558 R.I.T.A. 0010000 DED:66152R RMDRVLE 0.00 44.09 A10102 V211082 10/29/21 351558 R.I.T.A. 0010000 DED:48482R MYFLD HTS 0.00 75.35 A10102 V211082 10/29/21 351558 R.I.T.A. 0010000 DED:564482R MYFLD HTS 0.00 75.35 A10102 V211082 10/29/21 351558 R.I.T.A. 0010000 DED:564484R NORTHFIELD 0.00 498.24 A10102 V211082 10/29/21 351558 R.I.T.A. 0010000 DED:564484 NORTHFIELD 0.00 498.24 A10102 V211082 10/29/21 351558 R.I.T.A. 0010000 DED:5645976R MACEDONIA 0.00 927.35 A10102 V211082 10/29/21 351558 R.I.T.A. 0010000 DED:48482R MYFLD HTS 0.00 498.24 A10102 V211082 10/29/21 351558 R.I.T.A. 0010000 DED:578050R TWINSBURG 0.00 435.28 A10102 V211082 10/29/21 351558 R.I.T.A. 0010000 DED:578050R TWINSBURG 0.00 169.25 A10102 V211082 10/29/21 351558 R.I.T.A. 0010000 DED:578050R MOYALTON 0.00 167.53 A10102 V211082 10/29/21 351558 R.I.T.A. 0010000 DED:577050R MCAEDONIA 0.00 172.43 A10102 V211082 10/29/21 351558 R.I.T.A. 0010000 DED:577050R NOYALTON 0.00 172.43 A10102 V211082 10/29/21 351558 R.I.T.A. 0010000 DED:577050R NOYALTON 0.00 172.43 A10102 V211082 10/29/21 351558 R.I.T.A. 0010000 DED:57706R NOYALTON 0.00 172.43 A10102 V211082 10/29/21 351558 R.I.T.A. 0010000 DED:57008R NOYALTON 0.00 195.71 A10102 V211082 10/29/21 351558 R.I.T.A. 0010000 DED:57008R NOYALTON 0.00 195.71 A10102 V211082 10/29/21 351558 R.I.T.A. 001	A10102		10/29/21 351558	R.I.T.A.		DED:45556R LYNDHURST	0.00	
A10102 V211082 10/29/21 351558 R.I.T.A. 0010000 DED:85484R WILLOUGHBY 0.00 73.34 A10102 V211082 10/29/21 351558 R.I.T.A. 0010000 DED:78932 UNIV HGTS 0.00 62.85 A10102 V211082 10/29/21 351558 R.I.T.A. 0010000 DED:13358 CHAGRIN FA 0.00 63.51 A10102 V211082 10/29/21 351558 R.I.T.A. 0010000 DED:789352 UNIV HGTS 0.00 63.87 A10102 V211082 10/29/21 351558 R.I.T.A. 0010000 DED:72494R SILVER LAK 0.00 68.64 A10102 V211082 10/29/21 351558 R.I.T.A. 0010000 DED:725704R EUCLID 0.00 81.09 A10102 V211082 10/29/21 351558 R.I.T.A. 0010000 DED:86790R MEDINA 0.00 82.09 A10102 V211082 10/29/21 351558 R.I.T.A. 0010000 DED:86790R MEDINA 0.00 44.09 A10102 V211082 10/29/21 351558 R.I.T.A. 0010000 DED:86790R MEDINA 0.00 75.35 A10102 V211082 10/29/21 351558 R.I.T.A. 0010000 DED:868790R MEDINA 0.00 75.35 A10102 V211082 10/29/21 351558 R.I.T.A. 0010000 DED:868790R MEDINA 0.00 75.35 A10102 V211082 10/29/21 351558 R.I.T.A. 0010000 DED:86876R MACEDONIA 0.00 498.24 A10102 V211082 10/29/21 351558 R.I.T.A. 0010000 DED:86976R MACEDONIA 0.00 435.28 A10102 V211082 10/29/21 351558 R.I.T.A. 0010000 DED:86976R MACEDONIA 0.00 435.28 A10102 V211082 10/29/21 351558 R.I.T.A. 0010000 DED:86976R MACEDONIA 0.00 927.35 A10102 V211082 10/29/21 351558 R.I.T.A. 0010000 DED:86976R MACEDONIA 0.00 169.25 A10102 V211082 10/29/21 351558 R.I.T.A. 0010000 DED:87670R MACEDONIA 0.00 172.43 A10102 V211082 10/29/21 351558 R.I.T.A. 0010000 DED:7570R OWD VILL 0.00 175.33 A10102 V211082 10/29/21 351558 R.I.T.A. 0010000 DED:75708R NROYALTON 0.00 172.63 A10102 V211082 10/29/21 351558 R.I.T.A. 0010000 DED:75708R NROYALTON 0.00 112.87 A10102 V211082 10/29/21 351558 R.I.T.A. 0010000 DED:75708R NROYALTON 0.00 112.87 A10102 V211082 10/29/21 351558 R.I.T.A. 0010000 DED:75708R NROYALTON 0.00 112.87 A10102 V211082 10/29/21 351558 R.I.T.A. 0010000 DED:75708R NROYALTON 0.00 112.87 A10102 V211082 10/29/21 351558 R.I.T.A. 0010000 DED:75708R NROYALTON 0.00 120.75 A10102 V211082 10/29/21 351558 R.I.T.A. 0010000 DED:75086R AURORA 0.00 429.76 A10102 V211082 10/29/21 351558 R.I.T.A. 0010000 DED	A10102	V211082	10/29/21 351558			DED:39872R KENT	0.00	
A10102 V211082 10/29/21 351558 R.I.T.A. 0010000 DED:78932 UNIV HGTS 0.00 62.85 A10102 V211082 10/29/21 351558 R.I.T.A. 0010000 DED:03352 AVON 0.00 63.87 A10102 V211082 10/29/21 351558 R.I.T.A. 0010000 DED:72494R SILVER LAK 0.00 63.87 A10102 V211082 10/29/21 351558 R.I.T.A. 0010000 DED:725704R EUCLID 0.00 68.64 A10102 V211082 10/29/21 351558 R.I.T.A. 0010000 DED:48790R MEDINA 0.00 82.28 A10102 V211082 10/29/21 351558 R.I.T.A. 0010000 DED:48790R MEDINA 0.00 44.09 A10102 V211082 10/29/21 351558 R.I.T.A. 0010000 DED:48482R MYFLD HTS 0.00 75.35 A10102 V211082 10/29/21 351558 R.I.T.A. 0010000 DED:56448R NORTHFIELD 0.00 44.09 A10102 V211082 10/29/21 351558 R.I.T.A. 0010000 DED:56448R NORTHFIELD 0.00 498.24 A10102 V211082 10/29/21 351558 R.I.T.A. 0010000 DED:56448R NORTHFIELD 0.00 498.24 A10102 V211082 10/29/21 351558 R.I.T.A. 0010000 DED:48482R MYFLD HTS 0.00 498.24 A10102 V211082 10/29/21 351558 R.I.T.A. 0010000 DED:56448R NORTHFIELD 0.00 498.24 A10102 V211082 10/29/21 351558 R.I.T.A. 0010000 DED:49760R MACEDONIA 0.00 927.35 A10102 V211082 10/29/21 351558 R.I.T.A. 0010000 DED:49760R MACEDONIA 0.00 927.35 A10102 V211082 10/29/21 351558 R.I.T.A. 0010000 DED:66156R TALLMADGE 0.00 172.43 A10102 V211082 10/29/21 351558 R.I.T.A. 0010000 DED:76106R TALLMADGE 0.00 172.43 A10102 V211082 10/29/21 351558 R.I.T.A. 0010000 DED:77008R N ROYALTON 0.00 172.53 A10102 V211082 10/29/21 351558 R.I.T.A. 0010000 DED:77008R N ROYALTON 0.00 172.53 A10102 V211082 10/29/21 351558 R.I.T.A. 0010000 DED:75008R N ROYALTON 0.00 192.75 A10102 V211082 10/29/21 351558 R.I.T.A. 0010000 DED:75048R DROYALTON 0.00 192.75 A10102 V211082 10/29/21 351558 R.I.T.A. 0010000 DED:75048R NOYALTON 0.00 192.75 A10102 V211082 10/29/21 351558 R.I.T.A. 0010000 DED:75048R NOYALTON 0.00 192.75 A10102 V211082 10/29/21 351558 R.I.T.A. 0010000 DED:77048R NOYALTON 0.00 192.75 A10102 V211082 10/29/21 351558 R.I.T.A. 0010000 DED:77048R STRYDEDOC 0.00 192.71 A10102 V211082 10/29/21 351558 R.I.T.A. 0010000 DED:77048R STRYDEDOC 0.00 384.75 A10102 V211082 10/29/21 351558 R.I.T.A.	A10102	V211082	10/29/21 351558	R.I.T.A.		DED:85484R WILLOUGHBY	0.00	
A10102 V211082 10/29/21 351558 R.I.T.A. 0010000 DED:13358 CHAGRIN FA 0.00 63.87 A10102 V211082 10/29/21 351558 R.I.T.A. 0010000 DED:03352 AVON 0.00 63.87 A10102 V211082 10/29/21 351558 R.I.T.A. 0010000 DED:72494R SILVER LAK 0.00 68.64 A10102 V211082 10/29/21 351558 R.I.T.A. 0010000 DED:25704R EUCLID 0.00 81.09 A10102 V211082 10/29/21 351558 R.I.T.A. 0010000 DED:48790R MEDINA 0.00 82.28 A10102 V211082 10/29/21 351558 R.I.T.A. 0010000 DED:48790R MEDINA 0.00 44.09 A10102 V211082 10/29/21 351558 R.I.T.A. 0010000 DED:48790R MEDINA 0.00 44.09 A10102 V211082 10/29/21 351558 R.I.T.A. 0010000 DED:48790R MEDINA 0.00 44.09 A10102 V211082 10/29/21 351558 R.I.T.A. 0010000 DED:48780R MORTHFIELD 0.00 44.09 A10102 V211082 10/29/21 351558 R.I.T.A. 0010000 DED:5644882 MORTHFIELD 0.00 498.24 A10102 V211082 10/29/21 351558 R.I.T.A. 0010000 DED:564488 MORTHFIELD 0.00 435.28 A10102 V211082 10/29/21 351558 R.I.T.A. 0010000 DED:48976R MACEDONIA 0.00 927.35 A10102 V211082 10/29/21 351558 R.I.T.A. 0010000 DED:45976R MACEDONIA 0.00 927.35 A10102 V211082 10/29/21 351558 R.I.T.A. 0010000 DED:6108764R BRECKSVILL 0.00 169.25 A10102 V211082 10/29/21 351558 R.I.T.A. 0010000 DED:57508R MACEDONIA 0.00 172.43 A10102 V211082 10/29/21 351558 R.I.T.A. 0010000 DED:57088 N ROYALTON 0.00 172.43 A10102 V211082 10/29/21 351558 R.I.T.A. 0010000 DED:5708R N ROYALTON 0.00 107.53 A10102 V211082 10/29/21 351558 R.I.T.A. 0010000 DED:5708R N ROYALTON 0.00 112.65 A10102 V211082 10/29/21 351558 R.I.T.A. 0010000 DED:5708R N ROYALTON 0.00 119.87 A10102 V211082 10/29/21 351558 R.I.T.A. 0010000 DED:5708R N ROYALTON 0.00 199.71 A10102 V211082 10/29/21 351558 R.I.T.A. 0010000 DED:5708R N ROYALTON 0.00 199.71 A10102 V211082 10/29/21 351558 R.I.T.A. 0010000 DED:5708R N ROYALTON 0.00 199.71 A10102 V211082 10/29/21 351558 R.I.T.A. 0010000 DED:5708R N ROYALTON 0.00 199.71 A10102 V211082 10/29/21 351558 R.I.T.A. 0010000 DED:5708R N ROYALTON 0.00 245.24 A10102 V211082 10/29/21 351558 R.I.T.A. 0010000 DED:079064R BRDW HTS 0.00 245.24 A10102 V211082 10/29/21 351558 R.I.T.A. 001	A10102		10/29/21 351558			DED:78932 UNIV HGTS	0.00	
A10102 V211082 10/29/21 351558 R.I.T.A. 0010000 DED:73494R SILVER LAK 0.00 63.87 A10102 V211082 10/29/21 351558 R.I.T.A. 0010000 DED:72494R SILVER LAK 0.00 68.64 A10102 V211082 10/29/21 351558 R.I.T.A. 0010000 DED:25704R EUCLID 0.00 81.09 A10102 V211082 10/29/21 351558 R.I.T.A. 0010000 DED:48790R MEDINA 0.00 82.28 A10102 V211082 10/29/21 351558 R.I.T.A. 0010000 DED:66152R RMDRVLE 0.00 44.09 A10102 V211082 10/29/21 351558 R.I.T.A. 0010000 DED:686152R RMDRVLE 0.00 75.35 A10102 V211082 10/29/21 351558 R.I.T.A. 0010000 DED:56448R NORTHFIELD 0.00 75.35 A10102 V211082 10/29/21 351558 R.I.T.A. 0010000 DED:78050R TWINSBURG 0.00 498.24 A10102 V211082 10/29/21 351558 R.I.T.A. 0010000 DED:78050R TWINSBURG 0.00 435.28 A10102 V211082 10/29/21 351558 R.I.T.A. 0010000 DED:85648R NORTHFIELD 0.00 927.35 A10102 V211082 10/29/21 351558 R.I.T.A. 0010000 DED:85676R MACEDONIA 0.00 927.35 A10102 V211082 10/29/21 351558 R.I.T.A. 0010000 DED:85676R MACEDONIA 0.00 927.35 A10102 V211082 10/29/21 351558 R.I.T.A. 0010000 DED:76106R TALLMADGE 0.00 172.43 A10102 V211082 10/29/21 351558 R.I.T.A. 0010000 DED:76106R TALLMADGE 0.00 172.43 A10102 V211082 10/29/21 351558 R.I.T.A. 0010000 DED:57008R N. ROYALTON 0.00 126.55 A10102 V211082 10/29/21 351558 R.I.T.A. 0010000 DED:57008R N. ROYALTON 0.00 112.65 A10102 V211082 10/29/21 351558 R.I.T.A. 0010000 DED:57008R N. ROYALTON 0.00 112.65 A10102 V211082 10/29/21 351558 R.I.T.A. 0010000 DED:5704R STRTSBORO 0.00 119.87 A10102 V211082 10/29/21 351558 R.I.T.A. 0010000 DED:7928R SOLON 0.00 160.12 A10102 V211082 10/29/21 351558 R.I.T.A. 0010000 DED:7928R SOLON 0.00 169.77 A10102 V211082 10/29/21 351558 R.I.T.A. 0010000 DED:37240R INDPNDCE 0.00 195.71 A10102 V211082 10/29/21 351558 R.I.T.A. 0010000 DED:37240R INDPNDCE 0.00 195.71 A10102 V211082 10/29/21 351558 R.I.T.A. 0010000 DED:376108R AURORA 0.00 245.24 A10102 V211082 10/29/21 351558 R.I.T.A. 0010000 DED:07908R RDNW HTS 0.00 286.71 A10102 V211082 10/29/21 351558 R.I.T.A. 0010000 DED:078932 UNIV HGTS 0.00 49.34		V211082	10/29/21 351558			DED:13358 CHAGRIN FA	0.00	
A10102 V211082 10/29/21 351558 R.I.T.A. 0010000 DED:25704R EUCLID 0.00 81.09 A10102 V211082 10/29/21 351558 R.I.T.A. 0010000 DED:48790R MEDINA 0.00 82.28 A10102 V211082 10/29/21 351558 R.I.T.A. 0010000 DED:48790R MEDINA 0.00 44.09 A10102 V211082 10/29/21 351558 R.I.T.A. 0010000 DED:66152R RMDRVLE 0.00 44.09 A10102 V211082 10/29/21 351558 R.I.T.A. 0010000 DED:48482R MYFLD HTS 0.00 75.35 A10102 V211082 10/29/21 351558 R.I.T.A. 0010000 DED:56448R NORTHFIELD 0.00 498.24 A10102 V211082 10/29/21 351558 R.I.T.A. 0010000 DED:78050R TWINSBURG 0.00 435.28 A10102 V211082 10/29/21 351558 R.I.T.A. 0010000 DED:48790R MACEDONIA 0.00 927.35 A10102 V211082 10/29/21 351558 R.I.T.A. 0010000 DED:48970R MACEDONIA 0.00 927.35 A10102 V211082 10/29/21 351558 R.I.T.A. 0010000 DED:68364R BRECKSVILL 0.00 169.25 A10102 V211082 10/29/21 351558 R.I.T.A. 0010000 DED:570106R TALLMADGE 0.00 172.43 A10102 V211082 10/29/21 351558 R.I.T.A. 0010000 DED:57016R NACEDONIA 0.00 172.43 A10102 V211082 10/29/21 351558 R.I.T.A. 0010000 DED:57008R N ROYALTON 0.00 172.33 A10102 V211082 10/29/21 351558 R.I.T.A. 0010000 DED:57008R N ROYALTON 0.00 112.65 A10102 V211082 10/29/21 351558 R.I.T.A. 0010000 DED:75014R STRTSBORO 0.00 119.87 A10102 V211082 10/29/21 351558 R.I.T.A. 0010000 DED:75014R STRTSBORO 0.00 119.87 A10102 V211082 10/29/21 351558 R.I.T.A. 0010000 DED:75014R STRTSBORO 0.00 195.71 A10102 V211082 10/29/21 351558 R.I.T.A. 0010000 DED:7704R STRTSBORO 0.00 195.71 A10102 V211082 10/29/21 351558 R.I.T.A. 0010000 DED:7704R STRTSBORO 0.00 195.71 A10102 V211082 10/29/21 351558 R.I.T.A. 0010000 DED:37240R INDPNDCE 0.00 347.5 A10102 V211082 10/29/21 351558 R.I.T.A. 0010000 DED:37240R INDPNDCE 0.00 349.34 A10102 V211082 10/29/21 351558 R.I.T.A. 0010000 DED:37694R BRDW HTS 0.00 345.24 A10102 V211082 10/29/21 351558 R.I.T.A. 0010000 DED:03086R AURORA 0.00 245.24 A10102 V211082 10/29/21 351558 R.I.T.A. 0010000 DED:07908 BRDW HTS 0.00 290.38 A10102 V211082 10/29/21 351558 R.I.T.A. 0010000 DED:07908 BRDW HTS 0.00 290.38 A10102 V211082 10/29/21 351558 R.I.T.A. 00100		V211082	10/29/21 351558			DED:03352 AVON	0.00	
A10102 V211082 10/29/21 351558 R.I.T.A. 0010000 DED:25/04R EUCLID 0.00 82.09 A10102 V211082 10/29/21 351558 R.I.T.A. 0010000 DED:48482R RMDRVLE 0.00 44.09 A10102 V211082 10/29/21 351558 R.I.T.A. 0010000 DED:48482R MYFLD HTS 0.00 75.35 A10102 V211082 10/29/21 351558 R.I.T.A. 0010000 DED:48482R MYFLD HTS 0.00 498.24 A10102 V211082 10/29/21 351558 R.I.T.A. 0010000 DED:56448R NORTHFIELD 0.00 498.24 A10102 V211082 10/29/21 351558 R.I.T.A. 0010000 DED:78050R TWINSBURG 0.00 435.28 A10102 V211082 10/29/21 351558 R.I.T.A. 0010000 DED:45976R MACEDONIA 0.00 927.35 A10102 V211082 10/29/21 351558 R.I.T.A. 0010000 DED:66158 MERCKSVILL 0.00 169.25 A10102 V211082 10/29/21 351558 R.I.T.A. 0010000 DED:76106R TALLMADGE 0.00 172.43 A10102 V211082 10/29/21 351558 R.I.T.A. 0010000 DED:75750R OWD VILL 0.00 172.43 A10102 V211082 10/29/21 351558 R.I.T.A. 0010000 DED:57008R N ROYALTON 0.00 112.65 A10102 V211082 10/29/21 351558 R.I.T.A. 0010000 DED:57008R N ROYALTON 0.00 112.65 A10102 V211082 10/29/21 351558 R.I.T.A. 0010000 DED:75014R STRTSBORO 0.00 119.87 A10102 V211082 10/29/21 351558 R.I.T.A. 0010000 DED:75014R STRTSBORO 0.00 195.71 A10102 V211082 10/29/21 351558 R.I.T.A. 0010000 DED:778R CUY FALLS 0.00 384.75 A10102 V211082 10/29/21 351558 R.I.T.A. 0010000 DED:778R CUY FALLS 0.00 384.75 A10102 V211082 10/29/21 351558 R.I.T.A. 0010000 DED:37240R INDPNDCE 0.00 384.75 A10102 V211082 10/29/21 351558 R.I.T.A. 0010000 DED:37240R INDPNDCE 0.00 384.75 A10102 V211082 10/29/21 351558 R.I.T.A. 0010000 DED:3790R STN HTS 0.00 290.38 A10102 V211082 10/29/21 351558 R.I.T.A. 0010000 DED:03086R AURORA 0.00 245.24 A10102 V211082 10/29/21 351558 R.I.T.A. 0010000 DED:0790R BSTN HTS 0.00 290.38 A10102 V211082 10/29/21 351558 R.I.T.A. 0010000 DED:7790R BSTN HTS 0.00 290.38 A10102 V211082 10/29/21 351558 R.I.T.A. 0010000 DED:7790R BSTN HTS 0.00 290.38	A10102	V211082				DED:/2494R SILVER LAK	0.00	
A10102 V211082 10/29/21 351558 R.I.T.A. 0010000 DED:46/790R MEDINA 0.00 44.09 A10102 V211082 10/29/21 351558 R.I.T.A. 0010000 DED:66152R RMDRVLE 0.00 44.09 A10102 V211082 10/29/21 351558 R.I.T.A. 0010000 DED:56448R NORTHFIELD 0.00 498.24 A10102 V211082 10/29/21 351558 R.I.T.A. 0010000 DED:56448R NORTHFIELD 0.00 498.24 A10102 V211082 10/29/21 351558 R.I.T.A. 0010000 DED:78050R TWINSBURG 0.00 435.28 A10102 V211082 10/29/21 351558 R.I.T.A. 0010000 DED:45976R MACEDONIA 0.00 927.35 A10102 V211082 10/29/21 351558 R.I.T.A. 0010000 DED:68364R BRECKSVILL 0.00 169.25 A10102 V211082 10/29/21 351558 R.I.T.A. 0010000 DED:576106R TALLMADGE 0.00 172.43 A10102 V211082 10/29/21 351558 R.I.T.A. 0010000 DED:57750R OWD VILL 0.00 172.43 A10102 V211082 10/29/21 351558 R.I.T.A. 0010000 DED:57048R N ROYALTON 0.00 112.65 A10102 V211082 10/29/21 351558 R.I.T.A. 0010000 DED:570148R STRTSBORO 0.00 112.65 A10102 V211082 10/29/21 351558 R.I.T.A. 0010000 DED:750148R STRTSBORO 0.00 119.87 A10102 V211082 10/29/21 351558 R.I.T.A. 0010000 DED:750148 STRTSBORO 0.00 119.87 A10102 V211082 10/29/21 351558 R.I.T.A. 0010000 DED:750148 TNDRNDCE 0.00 195.71 A10102 V211082 10/29/21 351558 R.I.T.A. 0010000 DED:37240R INDRNDCE 0.00 195.71 A10102 V211082 10/29/21 351558 R.I.T.A. 0010000 DED:376651R HUDSON 0.00 429.76 A10102 V211082 10/29/21 351558 R.I.T.A. 0010000 DED:30668R AURORA 0.00 245.24 A10102 V211082 10/29/21 351558 R.I.T.A. 0010000 DED:30668R AURORA 0.00 245.24 A10102 V211082 10/29/21 351558 R.I.T.A. 0010000 DED:00064R BRDVW HTS 0.00 290.38 A10102 V211082 10/29/21 351558 R.I.T.A. 0010000 DED:7790R BSTN HTS 0.00 290.38 A10102 V211082 10/29/21 351558 R.I.T.A. 0010000 DED:7790R BSTN HTS 0.00 290.38 A10102 V211082 10/29/21 351558 R.I.T.A. 0010000 DED:7790R BSTN HTS 0.00 290.38 A10102 V211082 10/29/21 351558 R.I.T.A. 0010000 DED:7790R BSTN HTS 0.00 290.38		V211082	10/29/21 351558			DED: 25/04R EUCLID	0.00	
A10102 V211082 10/29/21 351558 R.I.T.A. 0010000 DED:48482R MYFLD HTS 0.00 75.35 A10102 V211082 10/29/21 351558 R.I.T.A. 0010000 DED:56448R NORTHFIELD 0.00 498.24 A10102 V211082 10/29/21 351558 R.I.T.A. 0010000 DED:78050R TWINSBURG 0.00 435.28 A10102 V211082 10/29/21 351558 R.I.T.A. 0010000 DED:78050R TWINSBURG 0.00 435.28 A10102 V211082 10/29/21 351558 R.I.T.A. 0010000 DED:45976R MACEDONIA 0.00 927.35 A10102 V211082 10/29/21 351558 R.I.T.A. 0010000 DED:68364R BRECKSVILL 0.00 169.25 A10102 V211082 10/29/21 351558 R.I.T.A. 0010000 DED:576106R TALLMADGE 0.00 172.43 A10102 V211082 10/29/21 351558 R.I.T.A. 0010000 DED:57750R WD VILL 0.00 107.53 A10102 V211082 10/29/21 351558 R.I.T.A. 0010000 DED:57750R WD VILL 0.00 112.65 A10102 V211082 10/29/21 351558 R.I.T.A. 0010000 DED:57014R STRTSBORO 0.00 112.65 A10102 V211082 10/29/21 351558 R.I.T.A. 0010000 DED:75014R STRTSBORO 0.00 119.87 A10102 V211082 10/29/21 351558 R.I.T.A. 0010000 DED:75014R STRTSBORO 0.00 160.12 A10102 V211082 10/29/21 351558 R.I.T.A. 0010000 DED:772928R SOLON 0.00 160.12 A10102 V211082 10/29/21 351558 R.I.T.A. 0010000 DED:772928R SOLON 0.00 195.71 A10102 V211082 10/29/21 351558 R.I.T.A. 0010000 DED:37240R INDPNDCE 0.00 384.75 A10102 V211082 10/29/21 351558 R.I.T.A. 0010000 DED:376651R HUDSON 0.00 429.76 A10102 V211082 10/29/21 351558 R.I.T.A. 0010000 DED:36651R HUDSON 0.00 245.24 A10102 V211082 10/29/21 351558 R.I.T.A. 0010000 DED:03086R AURORA 0.00 245.24 A10102 V211082 10/29/21 351558 R.I.T.A. 0010000 DED:03086R AURORA 0.00 245.24 A10102 V211082 10/29/21 351558 R.I.T.A. 0010000 DED:03086R AURORA 0.00 245.24 A10102 V211082 10/29/21 351558 R.I.T.A. 0010000 DED:07790R BSTN HTS 0.00 286.71 A10102 V211082 10/29/21 351558 R.I.T.A. 0010000 DED:07790R BSTN HTS 0.00 290.38 A10102 V211082 10/29/21 351558 R.I.T.A. 0010000 DED:78932 UNIV HGTS 0.00 49.34	A10102	V211082	10/29/21 351558	R.I.I.A.		DED: 66152B BMDDV4.5	0.00	
A10102 V211082 10/29/21 351558 R.I.T.A. 0010000 DED:365448R NORTHFIELD 0.00 498.24 A10102 V211082 10/29/21 351558 R.I.T.A. 0010000 DED:58548R NORTHFIELD 0.00 435.28 A10102 V211082 10/29/21 351558 R.I.T.A. 0010000 DED:45976R MACEDONIA 0.00 927.35 A10102 V211082 10/29/21 351558 R.I.T.A. 0010000 DED:45976R MACEDONIA 0.00 169.25 A10102 V211082 10/29/21 351558 R.I.T.A. 0010000 DED:68564R BRECKSYLLL 0.00 169.25 A10102 V211082 10/29/21 351558 R.I.T.A. 0010000 DED:76106R TALLMADGE 0.00 172.43 A10102 V211082 10/29/21 351558 R.I.T.A. 0010000 DED:57508R N ROYALTON 0.00 107.53 A10102 V211082 10/29/21 351558 R.I.T.A. 0010000 DED:57008R N ROYALTON 0.00 112.65 A10102 V211082 10/29/21 351558 R.I.T.A. 0010000 DED:57014R STRTSBORO 0.00 119.87 A10102 V211082 10/29/21 351558 R.I.T.A. 0010000 DED:75014R STRTSBORO 0.00 160.12 A10102 V211082 10/29/21 351558 R.I.T.A. 0010000 DED:75014R STRTSBORO 0.00 160.12 A10102 V211082 10/29/21 351558 R.I.T.A. 0010000 DED:75014R STRTSBORO 0.00 150.71 A10102 V211082 10/29/21 351558 R.I.T.A. 0010000 DED:77914R STRTSBORO 0.00 150.72 A10102 V211082 10/29/21 351558 R.I.T.A. 0010000 DED:77914R STRTSBORO 0.00 150.72 A10102 V211082 10/29/21 351558 R.I.T.A. 0010000 DED:77914R STRTSBORO 0.00 150.72 A10102 V211082 10/29/21 351558 R.I.T.A. 0010000 DED:779178R CUY FALLS 0.00 384.75 A10102 V211082 10/29/21 351558 R.I.T.A. 0010000 DED:37240R INDPNDCE 0.00 384.75 A10102 V211082 10/29/21 351558 R.I.T.A. 0010000 DED:37940R BRDVW HTS 0.00 245.24 A10102 V211082 10/29/21 351558 R.I.T.A. 0010000 DED:07790R BSTN HTS 0.00 245.24 A10102 V211082 10/29/21 351558 R.I.T.A. 0010000 DED:07790R BSTN HTS 0.00 290.38 A10102 V211082 10/29/21 351558 R.I.T.A. 0010000 DED:07790R BSTN HTS 0.00 290.38 A10102 V211082 10/29/21 351558 R.I.T.A. 0010000 DED:07790R BSTN HTS 0.00 290.38 A10102 V211082 10/29/21 351558 R.I.T.A. 0010000 DED:07790R BSTN HTS 0.00 290.38 A10102 V211082 10/29/21 351558 R.I.T.A. 0010000 DED:07790R BSTN HTS 0.00 49.34	A10102	V211002	10/29/21 331336			DED: 49492B MYELD HTC	0.00	
A10102 V211082 10/29/21 351558 R.I.T.A. 0010000 DED:78050R TWINSBURG 0.00 435.28 A10102 V211082 10/29/21 351558 R.I.T.A. 0010000 DED:45976R MACEDONIA 0.00 927.35 A10102 V211082 10/29/21 351558 R.I.T.A. 0010000 DED:08364R BRECKSVILL 0.00 169.25 A10102 V211082 10/29/21 351558 R.I.T.A. 0010000 DED:08364R BRECKSVILL 0.00 172.43 A10102 V211082 10/29/21 351558 R.I.T.A. 0010000 DED:576106R TALLMADGE 0.00 172.43 A10102 V211082 10/29/21 351558 R.I.T.A. 0010000 DED:57750R OWD VILL 0.00 107.53 A10102 V211082 10/29/21 351558 R.I.T.A. 0010000 DED:57008R N ROYALTON 0.00 112.65 A10102 V211082 10/29/21 351558 R.I.T.A. 0010000 DED:75014R STRTSBORO 0.00 119.87 A10102 V211082 10/29/21 351558 R.I.T.A. 0010000 DED:37240R INDPNDCE 0.00 160.12 A10102 V211082 10/29/21 351558 R.I.T.A. 0010000 DED:37240R INDPNDCE 0.00 195.71 A10102 V211082 10/29/21 351558 R.I.T.A. 0010000 DED:37240R INDPNDCE 0.00 384.75 A10102 V211082 10/29/21 351558 R.I.T.A. 0010000 DED:376651R HUDSON 0.00 429.76 A10102 V211082 10/29/21 351558 R.I.T.A. 0010000 DED:3086R AURORA 0.00 245.74 A10102 V211082 10/29/21 351558 R.I.T.A. 0010000 DED:03086R AURORA 0.00 245.74 A10102 V211082 10/29/21 351558 R.I.T.A. 0010000 DED:09064R BRDVW HTS 0.00 290.38 A10102 V211082 10/29/21 351558 R.I.T.A. 0010000 DED:78932 UNIV HGTS 0.00 49.34	A10102 A10102	V211002 V211002	10/23/21 331336			DED:56448D NORTHETELD	0.00	13.33
A10102 V211082 10/29/21 351558 R.I.T.A. 0010000 DED:08364R BRECKSVILL 0.00 169.25 A10102 V211082 10/29/21 351558 R.I.T.A. 0010000 DED:08364R BRECKSVILL 0.00 172.43 A10102 V211082 10/29/21 351558 R.I.T.A. 0010000 DED:57750R OWD VILL 0.00 172.43 A10102 V211082 10/29/21 351558 R.I.T.A. 0010000 DED:57750R OWD VILL 0.00 107.53 A10102 V211082 10/29/21 351558 R.I.T.A. 0010000 DED:57008R N ROYALTON 0.00 112.65 A10102 V211082 10/29/21 351558 R.I.T.A. 0010000 DED:57004R STRTSBORO 0.00 119.87 A10102 V211082 10/29/21 351558 R.I.T.A. 0010000 DED:75014R STRTSBORO 0.00 119.87 A10102 V211082 10/29/21 351558 R.I.T.A. 0010000 DED:72928R SOLON 0.00 195.71 A10102 V211082 10/29/21 351558 R.I.T.A. 0010000 DED:37240R INDPNDCE 0.00 195.71 A10102 V211082 10/29/21 351558 R.I.T.A. 0010000 DED:37240R INDPNDCE 0.00 384.75 A10102 V211082 10/29/21 351558 R.I.T.A. 0010000 DED:36651R HUDSON 0.00 429.76 A10102 V211082 10/29/21 351558 R.I.T.A. 0010000 DED:36651R HUDSON 0.00 245.24 A10102 V211082 10/29/21 351558 R.I.T.A. 0010000 DED:36651R HUDSON 0.00 245.24 A10102 V211082 10/29/21 351558 R.I.T.A. 0010000 DED:09064R BRDVW HTS 0.00 290.38 A10102 V211082 10/29/21 351558 R.I.T.A. 0010000 DED:07790R BSTN HTS 0.00 290.38 A10102 V211082 10/29/21 351558 R.I.T.A. 0010000 DED:78932 UNIV HGTS 0.00 49.34		V211082	10/29/21 331330			DED: 30440K NOKTHFIELD	0.00	
A10102 V211082 10/29/21 351558 R.I.T.A. 0010000 DED:76106R TALLMADGE 0.00 172.43 A10102 V211082 10/29/21 351558 R.I.T.A. 0010000 DED:57750R OWD VILL 0.00 107.53 A10102 V211082 10/29/21 351558 R.I.T.A. 0010000 DED:57750R OWD VILL 0.00 112.65 A10102 V211082 10/29/21 351558 R.I.T.A. 0010000 DED:57008R N ROYALTON 0.00 112.65 A10102 V211082 10/29/21 351558 R.I.T.A. 0010000 DED:75014R STRTSBORO 0.00 119.87 A10102 V211082 10/29/21 351558 R.I.T.A. 0010000 DED:75014R STRTSBORO 0.00 149.87 A10102 V211082 10/29/21 351558 R.I.T.A. 0010000 DED:37240R INDPNDCE 0.00 195.71 A10102 V211082 10/29/21 351558 R.I.T.A. 0010000 DED:37240R INDPNDCE 0.00 384.75 A10102 V211082 10/29/21 351558 R.I.T.A. 0010000 DED:19778R CUY FALLS 0.00 384.75 A10102 V211082 10/29/21 351558 R.I.T.A. 0010000 DED:36651R HUDSON 0.00 429.76 A10102 V211082 10/29/21 351558 R.I.T.A. 0010000 DED:3086R AURORA 0.00 245.24 A10102 V211082 10/29/21 351558 R.I.T.A. 0010000 DED:09064R BRDVW HTS 0.00 286.71 A10102 V211082 10/29/21 351558 R.I.T.A. 0010000 DED:09064R BRDVW HTS 0.00 290.38 A10102 V211082 10/29/21 351558 R.I.T.A. 0010000 DED:78932 UNIV HGTS 0.00 49.34			10/29/21 351558			DED: 45976R MACEDONTA	0.00	
A10102 V211082 10/29/21 351558 R.I.T.A. 0010000 DED:76106R TALLMADGE 0.00 172.43 A10102 V211082 10/29/21 351558 R.I.T.A. 0010000 DED:57750R OWD VILL 0.00 107.53 A10102 V211082 10/29/21 351558 R.I.T.A. 0010000 DED:57708R N ROYALTON 0.00 112.65 A10102 V211082 10/29/21 351558 R.I.T.A. 0010000 DED:75014R STRTSBORO 0.00 119.87 A10102 V211082 10/29/21 351558 R.I.T.A. 0010000 DED:72928R SOLON 0.00 160.12 A10102 V211082 10/29/21 351558 R.I.T.A. 0010000 DED:37240R INDPNDCE 0.00 195.71 A10102 V211082 10/29/21 351558 R.I.T.A. 0010000 DED:19778R CUY FALLS 0.00 384.75 A10102 V211082 10/29/21 351558 R.I.T.A. 0010000 DED:36651R HUDSON 0.00 429.76 A10102 V211082 10/29/21 351558 R.I.T.A. 0010000 DED:03086R AURORA 0.00 245.24 A10102 V211082 10/29/21 351558 R.I.T.A. 0010000 DED:03086R AURORA 0.00 245.24 A10102 V211082 10/29/21 351558 R.I.T.A. 0010000 DED:09064R BRDVW HTS 0.00 290.38 A10102 V211082 10/29/21 351558 R.I.T.A. 0010000 DED:7790R BSTN HTS 0.00 290.38 A10102 V211082 10/29/21 351558 R.I.T.A. 0010000 DED:78932 UNIV HGTS 0.00 49.34			10/29/21 351558			DED: 08364R BRECKSVILL	0.00	
A10102 V211082 10/29/21 351558 R.I.T.A. 0010000 DED:57750R OWD VILL 0.00 107.53 A10102 V211082 10/29/21 351558 R.I.T.A. 0010000 DED:57008R N ROYALTON 0.00 112.65 A10102 V211082 10/29/21 351558 R.I.T.A. 0010000 DED:75014R STRTSBORO 0.00 119.87 A10102 V211082 10/29/21 351558 R.I.T.A. 0010000 DED:72928R SOLON 0.00 160.12 A10102 V211082 10/29/21 351558 R.I.T.A. 0010000 DED:37240R INDPNDCE 0.00 195.71 A10102 V211082 10/29/21 351558 R.I.T.A. 0010000 DED:37240R INDPNDCE 0.00 384.75 A10102 V211082 10/29/21 351558 R.I.T.A. 0010000 DED:37240R INDPNDCE 0.00 384.75 A10102 V211082 10/29/21 351558 R.I.T.A. 0010000 DED:36651R HUDSON 0.00 429.76 A10102 V211082 10/29/21 351558 R.I.T.A. 0010000 DED:03086R AURORA 0.00 245.24 A10102 V211082 10/29/21 351558 R.I.T.A. 0010000 DED:03086R AURORA 0.00 245.71 A10102 V211082 10/29/21 351558 R.I.T.A. 0010000 DED:09064R BRDVW HTS 0.00 286.71 A10102 V211082 10/29/21 351558 R.I.T.A. 0010000 DED:07790R BSTN HTS 0.00 290.38 A10102 V211082 10/29/21 351558 R.I.T.A. 0010000 DED:78932 UNIV HGTS 0.00 49.34	A10102	v211082	10/29/21 351558			DED: 76106R TALLMADGE	0.00	
A10102 V211082 10/29/21 351558 R.I.T.A. 0010000 DED:57008R N ROYALTON 0.00 112.65 A10102 V211082 10/29/21 351558 R.I.T.A. 0010000 DED:75014R STRTSBORO 0.00 119.87 A10102 V211082 10/29/21 351558 R.I.T.A. 0010000 DED:72928R SOLON 0.00 160.12 A10102 V211082 10/29/21 351558 R.I.T.A. 0010000 DED:37240R INDPNDCE 0.00 195.71 A10102 V211082 10/29/21 351558 R.I.T.A. 0010000 DED:19778R CUY FALLS 0.00 384.75 A10102 V211082 10/29/21 351558 R.I.T.A. 0010000 DED:36651R HUDSON 0.00 429.76 A10102 V211082 10/29/21 351558 R.I.T.A. 0010000 DED:36651R HUDSON 0.00 429.76 A10102 V211082 10/29/21 351558 R.I.T.A. 0010000 DED:03086R AURORA 0.00 245.24 A10102 V211082 10/29/21 351558 R.I.T.A. 0010000 DED:09064R BRDVW HTS 0.00 286.71 A10102 V211082 10/29/21 351558 R.I.T.A. 0010000 DED:07790R BSTN HTS 0.00 290.38 A10102 V211082 10/29/21 351558 R.I.T.A. 0010000 DED:78932 UNIV HGTS 0.00 49.34	A10102	v211082	10/29/21 351558			DED:57750R OWD VILL	0.00	
A10102 V211082 10/29/21 351558 R.I.T.A. 0010000 DED:75014R STRTSBORO 0.00 119.87 A10102 V211082 10/29/21 351558 R.I.T.A. 0010000 DED:72928R SOLON 0.00 160.12 A10102 V211082 10/29/21 351558 R.I.T.A. 0010000 DED:37240R INDPNDCE 0.00 195.71 A10102 V211082 10/29/21 351558 R.I.T.A. 0010000 DED:19778R CUY FALLS 0.00 384.75 A10102 V211082 10/29/21 351558 R.I.T.A. 0010000 DED:36651R HUDSON 0.00 429.76 A10102 V211082 10/29/21 351558 R.I.T.A. 0010000 DED:36651R HUDSON 0.00 245.24 A10102 V211082 10/29/21 351558 R.I.T.A. 0010000 DED:03086R AURORA 0.00 245.24 A10102 V211082 10/29/21 351558 R.I.T.A. 0010000 DED:09064R BRDVW HTS 0.00 286.71 A10102 V211082 10/29/21 351558 R.I.T.A. 0010000 DED:07790R BSTN HTS 0.00 290.38 A10102 V211082 10/29/21 351558 R.I.T.A. 0010000 DED:78932 UNIV HGTS 0.00 49.34	A10102	V211082	10/29/21 351558			DED:57008R N ROYALTON	0.00	112.65
A10102 V211082 10/29/21 351558 R.I.T.A. 0010000 DED:72928R SOLON 0.00 160.12 A10102 V211082 10/29/21 351558 R.I.T.A. 0010000 DED:37240R INDPNDCE 0.00 195.71 A10102 V211082 10/29/21 351558 R.I.T.A. 0010000 DED:19778R CUY FALLS 0.00 384.75 A10102 V211082 10/29/21 351558 R.I.T.A. 0010000 DED:36651R HUDSON 0.00 429.76 A10102 V211082 10/29/21 351558 R.I.T.A. 0010000 DED:30386R AURORA 0.00 245.24 A10102 V211082 10/29/21 351558 R.I.T.A. 0010000 DED:09064R BRDVW HTS 0.00 286.71 A10102 V211082 10/29/21 351558 R.I.T.A. 0010000 DED:07790R BSTN HTS 0.00 290.38 A10102 V211082 10/29/21 351558 R.I.T.A. 0010000 DED:78932 UNIV HGTS 0.00 49.34	A10102	V211082	10/29/21 351558		0010000	DED:75014R STRTSBORO	0.00	119.87
A10102 V211082 10/29/21 351558 R.I.T.A. 0010000 DED:37240R INDPNDCE 0.00 195.71 A10102 V211082 10/29/21 351558 R.I.T.A. 0010000 DED:19778R CUY FALLS 0.00 384.75 A10102 V211082 10/29/21 351558 R.I.T.A. 0010000 DED:36651R HUDSON 0.00 429.76 A10102 V211082 10/29/21 351558 R.I.T.A. 0010000 DED:03086R AURORA 0.00 245.24 A10102 V211082 10/29/21 351558 R.I.T.A. 0010000 DED:09064R BRDVW HTS 0.00 286.71 A10102 V211082 10/29/21 351558 R.I.T.A. 0010000 DED:07790R BSTN HTS 0.00 290.38 A10102 V211082 10/29/21 351558 R.I.T.A. 0010000 DED:78932 UNIV HGTS 0.00 49.34	A10102	V211082	10/29/21 351558	R.I.T.A.		DED:72928R SOLON	0.00	160.12
A10102 V211082 10/29/21 351558 R.I.T.A. 0010000 DED:19778R CUY FALLS 0.00 384.75 A10102 V211082 10/29/21 351558 R.I.T.A. 0010000 DED:36651R HUDSON 0.00 429.76 A10102 V211082 10/29/21 351558 R.I.T.A. 0010000 DED:03086R AURORA 0.00 245.24 A10102 V211082 10/29/21 351558 R.I.T.A. 0010000 DED:09064R BRDVW HTS 0.00 286.71 A10102 V211082 10/29/21 351558 R.I.T.A. 0010000 DED:07790R BSTN HTS 0.00 290.38 A10102 V211082 10/29/21 351558 R.I.T.A. 0010000 DED:78932 UNIV HGTS 0.00 49.34	A10102	V211082	10/29/21 351558	R.I.T.A.		DED:37240R INDPNDCE	0.00	195.71
A10102 V211082 10/29/21 351558 R.I.T.A. 0010000 DED:36651R HUDSON 0.00 429.76 A10102 V211082 10/29/21 351558 R.I.T.A. 0010000 DED:03086R AURORA 0.00 245.24 A10102 V211082 10/29/21 351558 R.I.T.A. 0010000 DED:09064R BRDVW HTS 0.00 286.71 A10102 V211082 10/29/21 351558 R.I.T.A. 0010000 DED:07790R BSTN HTS 0.00 290.38 A10102 V211082 10/29/21 351558 R.I.T.A. 0010000 DED:78932 UNIV HGTS 0.00 49.34			10/29/21 351558			DED:19778R CUY FALLS	0.00	384.75
A10102 V211082 10/29/21 351558 R.I.T.A. 0010000 DED:03086R AURORA 0.00 245.24 A10102 V211082 10/29/21 351558 R.I.T.A. 0010000 DED:09064R BRDVW HTS 0.00 286.71 A10102 V211082 10/29/21 351558 R.I.T.A. 0010000 DED:07790R BSTN HTS 0.00 290.38 A10102 V211082 10/29/21 351558 R.I.T.A. 0010000 DED:78932 UNIV HGTS 0.00 49.34			10/29/21 351558	R.I.T.A.		DED:36651R HUDSON	0.00	429.76
A10102 V211082 10/29/21 351558 R.I.T.A. 0010000 DED:09064R BRDVW HTS 0.00 286.71 A10102 V211082 10/29/21 351558 R.I.T.A. 0010000 DED:07790R BSTN HTS 0.00 290.38 A10102 V211082 10/29/21 351558 R.I.T.A. 0010000 DED:78932 UNIV HGTS 0.00 49.34		V211082	10/29/21 351558			DED:03086R AURORA	0.00	245.24
A10102 VZ1108Z 10/29/Z1 351558 R.I.T.A. 0010000 DED:07/90R BSTN HTS 0.00 290.38 A10102 VZ1108Z 10/29/Z1 351558 R.I.T.A. 0010000 DED:7893Z UNIV HGTS 0.00 49.34		V211082				DED: 09064R BRDVW HTS	0.00	
A1U1UZ VZ11U8Z 1U/Z9/Z1 351558 K.I.I.A. UU1UUUU DED:/893Z UNIV HGTS U.00 49.34						DED: 0//9UR BSTN HTS	0.00	290.38
	ATUTUZ	A511085	10/29/21 351558	K.I.I.A.	0010000	DED:/8932 UNIV HGTS	0.00	49.34

PAGE NUMBER: 34

ACCTPA21

CHECK REGISTER - DISBURSEMENT FUND

POWERSCHOOL DATE: 11/15/2021 TIME: 14:49:30 PAGE NUMBER: 35 NORDONIA CITY SCHOOLS ACCTPA21

SELECTION CRITERIA: transact.yr='22' and transact.period='4' ACCOUNTING PERIOD: 5/22

CASH ACCT CHEC	ONO ISSUE DT VENDOR	NAME	BUDGET UNIT	DESCRIPTION	SALES TAX	AMOUNT
A10102 V2110 A10102 V2111 A1010	082 10/29/21 351558 082 10/29/21	R.I.T.A.	0010000 0010000	DED:47306R MPL HTS DED:66152R RMDRVLE DED:25704R EUCLID DED:48790R MEDINA DED:48482R MYFLD HTS DED:39872R KENT DED:85484R WILLOUGHBY DED:13358 CHAGRIN FA DED:03352 AVON DED:49056R MENTOR DED:72494R SILVER LAK DED:56966 N RIDGEVIL DED:45556R LYNDHURST DED:45976N MACEDONIA DED:61686 PEPPER PIK DED:80304 WADSWORTH DED:03464 AVON LAKE DED:03464 AVON LAKE DED:03464 MIDDLEBURG DED:57260C NORTON DED:75098R STRSVLL DED:29498C GATES MILL DED:45976W MACEDONIA DED:56448W NORTHFIELD DED:45976W MACEDONIA	0.00 0.00	50.15 43.18 81.09 82.72 70.49 71.04 72.13 62.95 63.34 67.89 68.64 21.82 30.71 46.50 32.20 52.30 54.72 54.99 57.80 12.97 17.43 18.31 20.20 14,191.62 2,782.14 12,716.34 44,692.80
A10102 V211: A10102 V211: A10102 V211: A10102 V211: TOTAL CHECK	083 10/29/21 999002 083 10/29/21 999002	STATE TEACHERS RETIRE STATE TEACHERS RETIRE STATE TEACHERS RETIRE STATE TEACHERS RETIRE	0010000 0010000 0010000 0010000	DED:0012 PU STRS DED:0017 PU STRS DED:0010 STRS DED:0013 PU/PU STRS	0.00 0.00 0.00 0.00 0.00	9,244.28 3,386.12 125,977.91 1,055.51 139,663.82
A10102 V2110 A10102 V2110 A10102 V2110 TOTAL CHECK	084 10/29/21 999003	SCHOOL EMPLOYEES RETIRE SCHOOL EMPLOYEES RETIRE SCHOOL EMPLOYEES RETIRE	0010000 0010000 0010000	DED:0024 PU SERS DED:0025 PU PU SERS DED:0020 SERS	0.00 0.00 0.00 0.00	1,887.73 595.83 29,058.40 31,541.96
A10102 V211 A10102 V211 A10102 V211 A10102 V211 TOTAL CHECK	085 10/29/21 999006 085 10/29/21 999006	FIRST NATIONAL BANK FIRST NATIONAL BANK FIRST NATIONAL BANK FIRST NATIONAL BANK	0010000 0010000 0010000 0010000	DED:*FM MEDICARE DED:*FT FED TAX DED:4000 LIFE 50K DED:*FI FICA	0.00 0.00 0.00 0.00 0.00	36,634.40 117,139.06 163.07 77.50 154,014.03
A10102 V211: A10102 V211: A10102 V211: A10102 V211: A10102 V211: A10102 V211: TOTAL CHECK	086 10/29/21 999009 086 10/29/21 999009 086 10/29/21 999009 086 10/29/21 999009	SERS/STRS SERS/STRS SERS/STRS SERS/STRS SERS/STRS SERS/STRS	0010000 0010000 0010000 0010000 0010000 0010000	DED:0018 PU STRS DED:0023 BOE SERS DED:0011 BOE STRS DED:0023 BOE SERS DED:0018 PU STRS DED:0011 BOE STRS	0.00 0.00 0.00 0.00 0.00 0.00 0.00	1,055.51 44,158.65 138,608.31 37,602.31 1,055.51 129,710.67 352,190.96

POWERSCHOOL DATE: 11/15/2021 TIME: 14:49:30 NORDONIA CITY SCHOOLS CHECK REGISTER - DISBURSEMENT FUND

SELECTION CRITERIA: transact.yr='22' and transact.period='4' ACCOUNTING PERIOD: 5/22

FUND/SCC - 0010000 - GENERAL FUND

CASH ACCT CH	HECK NO	ISSUE DT VENDOR	NAME	BUDGET UNIT	DESCRIPTION	SALES TAX	AMOUNT
	211087	10/29/21 999021	STARK COUNTY ESC BENEFI	т 0010000	DED: 2010 MED/RX DED: 2021 MED/RX DED: 2013 MED/RX DED: 2013 MED/RX DED: 2019 MED/RX DED: 2019 MED/RX DED: 2018 MED/RX DED: 2210 MED/RX DED: 2210 MED/RX DED: 2211 MED/RX DED: 2214 MED/RX DED: 3210 DENTAL DED: 3010 DENTAL DED: 3010 DENTAL DED: 2012 MED/RX DED: 2014 MED/RX DED: 2012 MED/RX DED: 3018 DENTAL DED: 3018 DENTAL DED: 3018 DENTAL DED: 3019 DENTAL DED: 3010 DENTAL DED: 3010 MED/RX DED: 3210 DENTAL DED: 3210 DENTAL DED: 3014 DENTAL DED: 3014 DENTAL DED: 3014 DENTAL DED: 3014 DENTAL DED: 3016 MED/RX DED: 3416 VISION DED: 2018 MED/RX DED: 3416 VISION DED: 2014 MED/RX DED: 3010 DENTAL DED: 3011 DENTAL DED: 3012 MED/RX DED: 3410 VISION DED: 2214 MED/RX DED: 3410 VISION DED: 3410 VISION DED: 3411 VISION DED: 3412 VISION DED: 3421 VISION DED: 3422 DENTAL DED: 3013 DENTAL DED: 3012 DENTAL DED: 3013 DENTAL DED: 3012 DENTAL DED: 3013 DENTAL DED: 3012 DENTAL DED: 3013 DENTAL DED: 3013 DENTAL DED: 3011 DENTAL DED: 3012 DENTAL DED: 3012 DENTAL DED: 3013 DENTAL DED: 3013 DENTAL DED: 3014 VISION DED: 3414 VISION DED: 3415 VISION DED: 3412 VISION	0.00	138,797.47
	211087	10/29/21 999021	STARK COUNTY ESC BENEFI	Т 0010000	DED:2021 MED/RX	0.00	1,043.59
	211087	10/29/21 999021	STARK COUNTY ESC BENEFI	T 0010000	DED: 2212 MED/RX	0.00	1,043.59
	211087	10/29/21 999021	STARK COUNTY ESC BENEFI	T 0010000	DED: 2013 MED/RX	0.00	1,043.59
A10102 V2 A10102 V2	211087 211087	10/29/21 999021	STARK COUNTY ESC BENEFI	T 0010000	DED: 2419 MED/ RX	0.00	2,087.18
	211087	10/29/21 999021	STARK COUNTY ESC BENEFI	T 0010000	DED:3410 VISION	0.00	1,222.30
	211087	10/29/21 999021	STARK COUNTY ESC BENEFI	T 0010000	DED:2010 MED/RA	0.00	50 181 63
	211087	10/29/21 999021	STARK COUNTY ESC BENEFI	T 0010000	DED:2016 MED/RX	0.00	4 296 40
	211087	10/29/21 999021	STARK COUNTY ESC BENEFT	T 0010000	DED: 3210 DENTAL	0.00	4.676.10
	211087	10/29/21 999021	STARK COUNTY ESC BENEFT	T 0010000	DED:3010 DENTAL	0.00	15.946.70
	211087	10/29/21 999021	STARK COUNTY ESC BENEFI	T 0010000	DED:2218 MED/RX	0.00	17.741.03
	211087	10/29/21 999021	STARK COUNTY ESC BENEFI	T 0010000	DED:2014 MED/RX	0.00	19,763.44
	211087	10/29/21 999021	STARK COUNTY ESC BENEFI	Т 0010000	DED:3018 DENTAL	0.00	7,074.10
	211087	10/29/21 999021	STARK COUNTY ESC BENEFI	т 0010000	DED:2012 MED/RX	0.00	8,348.72
	211087	10/29/21 999021	STARK COUNTY ESC BENEFI	т 0010000	DED:2022 MED/RX	0.00	9,022.44
A10102 V2	211087	10/29/21 999021	STARK COUNTY ESC BENEFI	т 0010000	DED:3410 VISION	0.00	3,234.69
A10102 V2	211087	10/29/21 999021	STARK COUNTY ESC BENEFI	т 0010000	DED:2222 MED/RX	0.00	2,577.84
A10102 V2	211087	10/29/21 999021	STARK COUNTY ESC BENEFI	T 0010000	DED:3218 DENTAL	0.00	2,158.20
	211087	10/29/21 999021	STARK COUNTY ESC BENEFI	T 0010000	DED:3014 DENTAL	0.00	2,188.80
	211087	10/29/21 999021	STARK COUNTY ESC BENEFI	T 0010000	DED: 2010 MED/RX	0.00	140,884.64
	211087	10/29/21 999021	STARK COUNTY ESC BENEFI	T 0010000	DED: 3424 VISION	0.00	10.21
	211087 211087	10/29/21 999021	STARK COUNTY ESC BENEFI	T 0010000	DED: 2210 MED/RX	0.00	59,484.05 42 020 70
A10102 V2 A10102 V2	211087	10/29/21 999021	STARK COUNTY ESC BENEFI	T 0010000	DED: 2/16 VISION	0.00	43,030.76
	211087	10/29/21 999021	STARK COUNTY ESC BENEFI	T 0010000	DED: 3410 VISION DED: 2014 MED/DV	0.00	10 763 11
A10102 V2	211087	10/29/21 999021	STARK COUNTY ESC BENEFI	T 0010000	DED: 3010 DENTAL	0.00	16 186 49
	211087	10/29/21 999021	STARK COUNTY ESC BENEFT	T 0010000	DED: 2218 MED/RX	0.00	17.741.03
	211087	10/29/21 999021	STARK COUNTY ESC BENEFI	T 0010000	DED:3410 VISION	0.00	3.285.63
A10102 V2	211087	10/29/21 999021	STARK COUNTY ESC BENEFI	T 0010000	DED:2214 MED/RX	0.00	4.296.40
A10102 V2	211087	10/29/21 999021	STARK COUNTY ESC BENEFI	Т 0010000	DED:3210 DENTAL	0.00	4,676.10
	211087	10/29/21 999021	STARK COUNTY ESC BENEFI	Т 0010000	DED:3018 DENTAL	0.00	7,074.10
	211087	10/29/21 999021	STARK COUNTY ESC BENEFI	т 0010000	DED:2012 MED/RX	0.00	8,348.72
	211087	10/29/21 999021	STARK COUNTY ESC BENEFI	т 0010000	DED:2022 MED/RX	0.00	9,022.44
	211087	10/29/21 999021	STARK COUNTY ESC BENEFI	Т 0010000	DED:3024 DENTAL	0.00	48.64
	211087	10/29/21 999021	STARK COUNTY ESC BENEFI	T 0010000	DED:3612 VISION	0.00	25.47
	211087	10/29/21 999021	STARK COUNTY ESC BENEFI	T 0010000	DED: 3420 VISION	0.00	25.47
A10102 V2 A10102 V2	211087 211087	10/29/21 999021	STARK COUNTY ESC BENEFI	T 0010000	DED: 3421 VISION	0.00	25.47
	211087	10/29/21 999021	STARK COUNTY ESC BENEFI	T 0010000	DED:3622 VISION	0.00	23.47 51.05
	211087	10/29/21 999021	STARK COUNTY ESC BENEFI	T 0010000	DED:3022 VISION DED:3419 VISION	0.00	76 41
	211087	10/29/21 999021	STARK COUNTY ESC BENEFT	T 0010000	DED:3413 VISION	0.00	432 99
	211087	10/29/21 999021	STARK COUNTY ESC BENEFI	T 0010000	DED:2024 MED/RX	0.00	429.64
	211087	10/29/21 999021	STARK COUNTY ESC BENEFI	Т 0010000	DED:3412 VISION	0.00	152.82
A10102 V2	211087	10/29/21 999021	STARK COUNTY ESC BENEFI	Т 0010000	DED:3222 DENTAL	0.00	243.20
	211087	10/29/21 999021	STARK COUNTY ESC BENEFI	Т 0010000	DED:3019 DENTAL	0.00	239.80
	211087	10/29/21 999021	STARK COUNTY ESC BENEFI	Т 0010000	DED:3013 DENTAL	0.00	119.90
	211087	10/29/21 999021	STARK COUNTY ESC BENEFI	Т 0010000	DED:3212 DENTAL	0.00	119.90
	211087	10/29/21 999021	STARK COUNTY ESC BENEFI	T 0010000	DED:3020 DENTAL	0.00	119.90
	211087	10/29/21 999021	STARK COUNTY ESC BENEFI	T 0010000	DED:3021 DENTAL	0.00	119.90
A10102 V2	211087	10/29/21 999021	STARK COUNTY ESC BENEFI	1 0010000	DED:3614 VISION	0.00	132./3

PAGE NUMBER: 36

ACCTPA21

NORDONIA CITY SCHOOLS CHECK REGISTER - DISBURSEMENT FUND

PAGE NUMBER: 37

ACCTPA21

POWERSCHOOL DATE: 11/15/2021 TIME: 14:49:30

SELECTION CRITERIA: transact.yr='22' and transact.period='4' ACCOUNTING PERIOD: 5/22

ANDIOLY VILLORY 10/29/11 999021 STARK COUNTY ESC BENEFIT 0010000 DED:3021 BENTAL 0.00 193: 98 A10102 VILLORY 10/29/12 999021 STARK COUNTY ESC BENEFIT 0010000 DED:3021 BENTAL 0.00 993: 30 A10102 VILLORY 10/29/12 999021 STARK COUNTY ESC BENEFIT 0010000 DED:3021 BENTAL 0.00 993: 30 A10102 VILLORY 10/29/12 999021 STARK COUNTY ESC BENEFIT 0010000 DED:3020 DENTAL 0.00 993: 30 A10102 VILLORY 10/29/12 999021 STARK COUNTY ESC BENEFIT 0010000 DED:3020 DENTAL 0.00 993: 30 A10102 VILLORY 10/29/12 999021 STARK COUNTY ESC BENEFIT 0010000 DED:3020 DENTAL 0.00 1993: 30 A10102 VILLORY 10/29/12 999021 STARK COUNTY ESC BENEFIT 0010000 DED:3020 MED/RAX 0.00 1,043: 59 A10102 VILLORY 10/29/12 999021 STARK COUNTY ESC BENEFIT 0010000 DED:3020 MED/RAX 0.00 1,043: 59 A10102 VILLORY 10/29/12 999021 STARK COUNTY ESC BENEFIT 0010000 DED:3041 VISION 0.00 93: 34 A10102 VILLORY 10/29/12 999021 STARK COUNTY ESC BENEFIT 0010000 DED:3041 VISION 0.00 849: 48 A10102 VILLORY 10/29/12 999021 STARK COUNTY ESC BENEFIT 0010000 DED:3041 MED/RAX 0.00 859: 28 A10102 VILLORY 10/29/12 999021 STARK COUNTY ESC BENEFIT 0010000 DED:3041 MED/RAX 0.00 859: 28 A10102 VILLORY 10/29/12 999021 STARK COUNTY ESC BENEFIT 0010000 DED:3041 MED/RAX 0.00 1,272: 56 A10102 VILLORY 10/29/12 999021 STARK COUNTY ESC BENEFIT 0010000 DED:3041 MED/RAX 0.00 1,272: 56 A10102 VILLORY 10/29/12 999021 STARK COUNTY ESC BENEFIT 0010000 DED:3041 MED/RAX 0.00 1,272: 56 A10102 VILLORY 10/29/12 999021 STARK COUNTY ESC BENEFIT 0010000 DED:4051 MED/RAX 0.00 1,272: 56 A10102 VILLORY 10/29/12 999021 STARK COUNTY ESC BENEFIT 0010000 DED:4051 MED/RAX 0.00 1,272: 56 A10102 VILLORY 10/29/12 999021 STARK COUNTY ESC BENEFIT 0010000 DED:4051 MED/RAX 0.00 1,272: 56 A10102 VILLORY 10/29/12 999021 STARK COUNTY ESC BENEFIT 0010000 DED:4051 MED/RAX 0.00 1,272: 56 A10102 VILLORY 10/29/12 999021 STARK COUNTY ESC BENEFIT 0010000 DED:4051 MED/RAX 0.00 1,272: 56 A10102 VILLORY 10/29/12 999021 STARK COUNTY ESC BENEFIT 0010000 DED:4051 MED/RAX 0.00 0,273: 57 A10102 VILLORY 10/29/12 999021 STARK COUNTY ESC BENEFIT 0	CASH ACCT	CHECK NO	ISSUE DT VENDOR	NAME	BUDGET UNIT	DESCRIPTION	SALES TAX	AMOUNT
A10102 V211087 10/29/21 999021 STARK COUNTY ESC BENEFIT 0010000 DED: 3012 DENTAL 0.00 957.28 A10102 V211087 10/29/21 999021 STARK COUNTY ESC BENEFIT 0010000 DED: 3012 DENTAL 0.00 959.20 A10102 V211087 10/29/21 999021 STARK COUNTY ESC BENEFIT 0010000 DED: 3012 DENTAL 0.00 959.20 A10102 V211087 10/29/21 999021 STARK COUNTY ESC BENEFIT 0010000 DED: 3012 DENTAL 0.00 959.20 A10102 V211087 10/29/21 999021 STARK COUNTY ESC BENEFIT 0010000 DED: 3012 DENTAL 0.00 0.00 1.043.59 A10102 V211087 10/29/21 999021 STARK COUNTY ESC BENEFIT 0010000 DED: 3012 DENTAL 0.00 0.00 1.043.59 A10102 V211087 10/29/21 999021 STARK COUNTY ESC BENEFIT 0010000 DED: 3012 DENTAL 0.00 0.00 1.043.59 A10102 V211087 10/29/21 999021 STARK COUNTY ESC BENEFIT 0010000 DED: 3014 V5150N 0.00 0.00 449.24 A10102 V211087 10/29/21 999021 STARK COUNTY ESC BENEFIT 0010000 DED: 3014 DENTAL 0.00 0.00 859.28 A10102 V211087 10/29/21 999021 STARK COUNTY ESC BENEFIT 0010000 DED: 3018 MED/RX 0.00 0.00 859.28 A10102 V211087 10/29/21 999021 STARK COUNTY ESC BENEFIT 0010000 DED: 4001 MED/RX 0.00 0.00 1.053.28 A10102 V211087 10/29/21 999021 STARK COUNTY ESC BENEFIT 0010000 DED: 4001 MED/RX 0.00 0.00 1.053.28 A10102 V211087 10/29/21 999021 STARK COUNTY ESC BENEFIT 0010000 DED: 4001 MED/RX 0.00 0.00 1.053.28 A10102 V211087 10/29/21 999021 STARK COUNTY ESC BENEFIT 0010000 DED: 4001 LTFE ENT 0.00 1.0757.84 A10102 V211087 10/29/21 999021 STARK COUNTY ESC BENEFIT 0010000 DED: 4001 LTFE ENT 0.00 1.06.26 A10102 V211087 10/29/21 999021 STARK COUNTY ESC BENEFIT 0010000 DED: 4005 LTFE INS 0.00 2.08.78 A10102 V211087 10/29/21 999021 STARK COUNTY ESC BENEFIT 0010000 DED: 4005 LTFE INS 0.00 2.08.78 A10102 V211087 10/29/21 999021 STARK COUNTY ESC BENEFIT 0010000 DED: 2005 MED/RX 0.00 2.08.78 A10102 V211087 10/29/21 999021 STARK COUNTY ESC BENEFIT 0010000 DED: 2005 MED/RX 0.00 2.08.78 A10102 V211087 10/29/21 999021 STARK COUNTY ESC BENEFIT 0010000 DED: 2005 MED/RX 0.00 2.08.98 A10102 V211087 10/29/21 999021 STARK COUNTY ESC BENEFIT 0010000 DED: 2005 MED/RX 0.00 2.08.98 A10102 V211087 10/			10/29/21 999021	STARK COUNTY ESC BENEFIT	0010000	DED:3422 VISION	0.00	193.99
A10102 V211087 10/29/21 999021 STARK COUNTY ESS BENETIT 0010000 DED: 3012 DENTAL 0.00 959.20 A10102 V211087 10/29/21 999021 STARK COUNTY ESS BENETIT 0010000 DED: 3022 DENTAL 0.00 972.80 A10102 V211087 10/29/21 999021 STARK COUNTY ESS BENETIT 0010000 DED: 3022 DENTAL 0.00 973.83 A10102 V211087 10/29/21 999021 STARK COUNTY ESS BENETIT 0010000 DED: 3021 DENTAL 0.00 729.60 A10102 V211087 10/29/21 999021 STARK COUNTY ESS BENETIT 0010000 DED: 3014 VTSION 0.00 449.24 A10102 V211087 10/29/21 999021 STARK COUNTY ESS BENETIT 0010000 DED: 3014 VTSION 0.00 729.60 A10102 V211087 10/29/21 999021 STARK COUNTY ESS BENETIT 0010000 DED: 3014 DENTAL 0.00 729.60 A10102 V211087 10/29/21 999021 STARK COUNTY ESS BENETIT 0010000 DED: 3014 DENTAL 0.00 859.28 A10102 V211087 10/29/21 999021 STARK COUNTY ESS BENETIT 0010000 DED: 3014 DENTAL 0.00 859.28 A10102 V211087 10/29/21 999021 STARK COUNTY ESS BENETIT 0010000 DED: 2016 MED/RX 0.00 859.28 A10102 V211087 10/29/21 999021 STARK COUNTY ESS BENETIT 0010000 DED: 2016 MED/RX 0.00 1,757.04 A10102 V211087 10/29/21 999021 STARK COUNTY ESS BENETIT 0010000 DED: 4001 LITECERT 0.00 1,757.04 A10102 V211087 10/29/21 999021 STARK COUNTY ESS BENETIT 0010000 DED: 4001 LITECERT 0.00 1,757.04 A10102 V211087 10/29/21 999021 STARK COUNTY ESS BENETIT 0010000 DED: 2019 MED/RX 0.00 1,757.04 A10102 V211087 10/29/21 999021 STARK COUNTY ESS BENETIT 0010000 DED: 2019 MED/RX 0.00 1,757.04 A10102 V211087 10/29/21 999021 STARK COUNTY ESS BENETIT 0010000 DED: 2019 MED/RX 0.00 2,087.18 A10102 V211087 10/29/21 999021 STARK COUNTY ESS BENETIT 0010000 DED: 2019 MED/RX 0.00 2,087.18 A10102 V211087 10/29/21 999021 STARK COUNTY ESS BENETIT 0010000 DED: 2019 MED/RX 0.00 2,158.20 A10102 V211087 10/29/21 999021 STARK COUNTY ESS BENETIT 0010000 DED: 2019 MED/RX 0.00 2,158.20 A10102 V211087 10/29/21 999021 STARK COUNTY ESS BENETIT 0010000 DED: 2020 MED/RX 0.00 1,043.59 A10102 V211087 10/29/21 999021 STARK COUNTY ESS BENETIT 0010000 DED: 2020 MED/RX 0.00 1,043.59 A10102 V211087 10/29/21 999021 STARK COUNTY ESS BENETIT 0010000 DED			10/29/21 999021	STARK COUNTY ESC BENEFIT	0010000	DED:3016 DENTAL	0.00	97.28
A10102 V211087 10/29/21 999021 STARK COUNTY ESS BENEFIT 0010000 DED:3012 DENTAL 0.00 972.80 A10102 V211087 10/29/21 999021 STARK COUNTY ESS BENEFIT 0010000 DED:3010 VTSION 0.00 1,043.53 A10102 V211087 10/29/21 999021 STARK COUNTY ESS BENEFIT 0010000 DED:3014 DENTAL 0.00 729.60 A10102 V211087 10/29/21 999021 STARK COUNTY ESS BENEFIT 0010000 DED:3014 DENTAL 0.00 729.60 A10102 V211087 10/29/21 999021 STARK COUNTY ESS BENEFIT 0010000 DED:2015 MED/RX 0.00 859.28 A10102 V211087 10/29/21 999021 STARK COUNTY ESS BENEFIT 0010000 DED:2016 MED/RX 0.00 859.28 A10102 V211087 10/29/21 999021 STARK COUNTY ESS BENEFIT 0010000 DED:2016 MED/RX 0.00 859.28 A10102 V211087 10/29/21 999021 STARK COUNTY ESS BENEFIT 0010000 DED:3014 DENTAL 0.00 1,227.56 A10102 V211087 10/29/21 999021 STARK COUNTY ESS BENEFIT 0010000 DED:3015 MED/RX 0.00 1,227.56 A10102 V211087 10/29/21 999021 STARK COUNTY ESS BENEFIT 0010000 DED:3015 MED/RX 0.00 1,227.56 A10102 V211087 10/29/21 999021 STARK COUNTY ESS BENEFIT 0010000 DED:3015 LIFE CERT 0.00 1,227.56 A10102 V211087 10/29/21 999021 STARK COUNTY ESS BENEFIT 0010000 DED:3015 LIFE CERT 0.00 1,227.56 A10102 V211087 10/29/21 999021 STARK COUNTY ESS BENEFIT 0010000 DED:3015 LIFE CERT 0.00 1,227.56 A10102 V211087 10/29/21 999021 STARK COUNTY ESS BENEFIT 0010000 DED:4005 LIFE MED 0.00 1,087.56 A10102 V211087 10/29/21 999021 STARK COUNTY ESS BENEFIT 0010000 DED:4005 LIFE MED 0.00 2,087.18 A10102 V211087 10/29/21 999021 STARK COUNTY ESS BENEFIT 0010000 DED:3015 MED/RX 0.00 2,087.18 A10102 V211087 10/29/21 999021 STARK COUNTY ESS BENEFIT 0010000 DED:3015 MED/RX 0.00 2,087.18 A10102 V211087 10/29/21 999021 STARK COUNTY ESS BENEFIT 0010000 DED:3015 MED/RX 0.00 2,087.18 A10102 V211087 10/29/21 999021 STARK COUNTY ESS BENEFIT 0010000 DED:3015 MED/RX 0.00 2,087.38 A10102 V211087 10/29/21 999021 STARK COUNTY ESS BENEFIT 0010000 DED:3015 MED/RX 0.00 2,087.38 A10102 V211087 10/29/21 999021 STARK COUNTY ESS BENEFIT 0010000 DED:3015 MED/RX 0.00 2,087.38 A10102 V211087 10/29/21 999021 STARK COUNTY ESS BENEFIT 0010000 DED:301			10/29/21 999021	STARK COUNTY ESC BENEFIT	0010000	DED:3012 DENTAL	0.00	959.20
A10102 V211087 10/29/21 999021 STARK COUNTY ESC BENEFIT 0010000 DED:3610 V2150N 0.00 1,043.59 A10102 V211087 10/29/21 999021 STARK COUNTY ESC BENEFIT 0010000 DED:3414 VISION 0.00 1,043.59 A10102 V211087 10/29/21 999021 STARK COUNTY ESC BENEFIT 0010000 DED:3414 VISION 0.00 449.86 A10102 V211087 10/29/21 999021 STARK COUNTY ESC BENEFIT 0010000 DED:2016 MED/RX 0.00 859.28 A10102 V211087 10/29/21 999021 STARK COUNTY ESC BENEFIT 0010000 DED:2016 MED/RX 0.00 859.28 A10102 V211087 10/29/21 999021 STARK COUNTY ESC BENEFIT 0010000 DED:2016 MED/RX 0.00 859.28 A10102 V211087 10/29/21 999021 STARK COUNTY ESC BENEFIT 0010000 DED:2016 MED/RX 0.00 1,222.56 A10102 V211087 10/29/21 999021 STARK COUNTY ESC BENEFIT 0010000 DED:4001 LIFE CERT 0.00 1,575.00 A10102 V211087 10/29/21 999021 STARK COUNTY ESC BENEFIT 0010000 DED:4001 LIFE CERT 0.00 1,575.00 A10102 V211087 10/29/21 999021 STARK COUNTY ESC BENEFIT 0010000 DED:4001 LIFE CERT 0.00 1,575.00 A10102 V211087 10/29/21 999021 STARK COUNTY ESC BENEFIT 0010000 DED:4001 LIFE CERT 0.00 1,575.00 A10102 V211087 10/29/21 999021 STARK COUNTY ESC BENEFIT 0010000 DED:4001 LIFE CERT 0.00 1,575.00 A10102 V211087 10/29/21 999021 STARK COUNTY ESC BENEFIT 0010000 DED:4001 LIFE INS 0.00 0.00 1,575.80 A10102 V211087 10/29/21 999021 STARK COUNTY ESC BENEFIT 0010000 DED:4001 LIFE INS 0.00 0.00 1,575.80 A10102 V211087 10/29/21 999021 STARK COUNTY ESC BENEFIT 0010000 DED:3018 DENTAL 0.00 2,188.80 A10102 V211087 10/29/21 999021 STARK COUNTY ESC BENEFIT 0010000 DED:3018 DENTAL 0.00 2,188.80 A10102 V211087 10/29/21 999021 STARK COUNTY ESC BENEFIT 0010000 DED:3018 DENTAL 0.00 2,188.80 A10102 V211087 10/29/21 999021 STARK COUNTY ESC BENEFIT 0010000 DED:3018 DENTAL 0.00 2,188.80 A10102 V211087 10/29/21 999021 STARK COUNTY ESC BENEFIT 0010000 DED:3018 DENTAL 0.00 3,188.80 A10102 V211087 10/29/21 999021 STARK COUNTY ESC BENEFIT 0010000 DED:3018 MED/RX 0.00 1,103.33 A10102 V211087 10/29/21 999021 STARK COUNTY ESC BENEFIT 0010000 DED:3018 MED/RX 0.00 1,103.33 A10102 V211087 10/29/21 999021 STARK COUNTY ESC BEN			10/29/21 999021	STARK COUNTY ESC BENEFIT	0010000	DED:3022 DENTAL	0.00	972.80
A10102 V211087 10/29/21 999021 STARK COUNTY ESC BENEFIT 0010000 DED: 2020 MED/RX 0.00 1,043.59 A10102 V211087 10/29/21 999021 STARK COUNTY ESC BENEFIT 0010000 DED: 3141 VISTON 0.00 729.66 A10102 V211087 10/29/21 999021 STARK COUNTY ESC BENEFIT 0010000 DED: 3021 DENTAL 0.00 729.66 A10102 V211087 10/29/21 999021 STARK COUNTY ESC BENEFIT 0010000 DED: 3021 DENTAL 0.00 729.66 A10102 V211087 10/29/21 999021 STARK COUNTY ESC BENEFIT 0010000 DED: 3418 VISTON 0.00 1,222.56 A10102 V211087 10/29/21 999021 STARK COUNTY ESC BENEFIT 0010000 DED: 3418 VISTON 0.00 1,222.56 A10102 V211087 10/29/21 999021 STARK COUNTY ESC BENEFIT 0010000 DED: 3418 VISTON 0.00 1,575.00 A10102 V211087 10/29/21 999021 STARK COUNTY ESC BENEFIT 0010000 DED: 3418 VISTON 0.00 2,577.84 A10102 V211087 10/29/21 999021 STARK COUNTY ESC BENEFIT 0010000 DED: 3418 VISTON 0.00 2,577.84 A10102 V211087 10/29/21 999021 STARK COUNTY ESC BENEFIT 0010000 DED: 3418 VISTON 0.00 2,087.18 A10102 V211087 10/29/21 999021 STARK COUNTY ESC BENEFIT 0010000 DED: 3418 VISTON 0.00 2,087.18 A10102 V211087 10/29/21 999021 STARK COUNTY ESC BENEFIT 0010000 DED: 3418 VISTON 0.00 2,087.18 A10102 V211087 10/29/21 999021 STARK COUNTY ESC BENEFIT 0010000 DED: 3418 VISTON 0.00 2,087.18 A10102 V211087 10/29/21 999021 STARK COUNTY ESC BENEFIT 0010000 DED: 3414 VISTON 0.00 2,087.18 A10102 V211087 10/29/21 999021 STARK COUNTY ESC BENEFIT 0010000 DED: 3414 VISTON 0.00 2,087.18 A10102 V211087 10/29/21 999021 STARK COUNTY ESC BENEFIT 0010000 DED: 3414 VISTON 0.00 3,087.18 A10102 V211087 10/29/21 999021 STARK COUNTY ESC BENEFIT 0010000 DED: 3414 VISTON 0.00 3,087.18 A10102 V211087 10/29/21 999021 STARK COUNTY ESC BENEFIT 0010000 DED: 3414 VISTON 0.00 3,087.18 A10102 V211087 10/29/21 999021 STARK COUNTY ESC BENEFIT 0010000 DED: 3414 VISTON 0.00 1,043.59 A10102 V211087 10/29/21 999021 STARK COUNTY ESC BENEFIT 0010000 DED: 3414 VISTON 0.00 1,043.59 A10102 V211087 10/29/21 999021 STARK COUNTY ESC BENEFIT 0010000 DED: 3416 VISTON 0.00 1,043.59 A10102 V211087	A10102		10/29/21 999021	STARK COUNTY ESC BENEFIT	0010000	DED:3610 VISION	0.00	993.33
A10102 V211087 10/29/21 999021 STARK COUNTY ESC BENEFIT 0010000 DED: 3414 VTSION 0.00 449.24 A10102 V211087 10/29/21 999021 STARK COUNTY ESC BENEFIT 0010000 DED: 3214 DENTAL 0.00 729.50 A10102 V211087 10/29/21 999021 STARK COUNTY ESC BENEFIT 0010000 DED: 3214 DENTAL 0.00 853.28 A10102 V211087 10/29/21 999021 STARK COUNTY ESC BENEFIT 0010000 DED: 3214 DENTAL 0.00 1.272.56 A10102 V211087 10/29/21 999021 STARK COUNTY ESC BENEFIT 0010000 DED: 4001 LIFE CERT 0.00 1.575.00 A10102 V211087 10/29/21 999021 STARK COUNTY ESC BENEFIT 0010000 DED: 4001 LIFE CERT 0.00 1.575.00 A10102 V211087 10/29/21 999021 STARK COUNTY ESC BENEFIT 0010000 DED: 4001 LIFE CERT 0.00 1.575.00 A10102 V211087 10/29/21 999021 STARK COUNTY ESC BENEFIT 0010000 DED: 4005 LIFE INS 0.00 1.08.26 A10102 V211087 10/29/21 999021 STARK COUNTY ESC BENEFIT 0010000 DED: 4005 LIFE INS 0.00 1.08.26 A10102 V211087 10/29/21 999021 STARK COUNTY ESC BENEFIT 0010000 DED: 4005 LIFE INS 0.00 1.08.26 A10102 V211087 10/29/21 999021 STARK COUNTY ESC BENEFIT 0010000 DED: 4005 LIFE INS 0.00 1.08.26 A10102 V211087 10/29/21 999021 STARK COUNTY ESC BENEFIT 0010000 DED: 3218 DENTAL 0.00 2.188.80 A10102 V211087 10/29/21 999021 STARK COUNTY ESC BENEFIT 0010000 DED: 3218 DENTAL 0.00 2.188.80 A10102 V211087 10/29/21 999021 STARK COUNTY ESC BENEFIT 0010000 DED: 3414 VISION 0.00 4495.24 A10102 V211087 10/29/21 999021 STARK COUNTY ESC BENEFIT 0010000 DED: 3414 VISION 0.00 4495.24 A10102 V211087 10/29/21 999021 STARK COUNTY ESC BENEFIT 0010000 DED: 3414 VISION 0.00 4495.24 A10102 V211087 10/29/21 999021 STARK COUNTY ESC BENEFIT 0010000 DED: 3414 VISION 0.00 4495.24 A10102 V211087 10/29/21 999021 STARK COUNTY ESC BENEFIT 0010000 DED: 3414 VISION 0.00 4495.24 A10102 V211087 10/29/21 999021 STARK COUNTY ESC BENEFIT 0010000 DED: 3414 VISION 0.00 1.043.59 A10102 V211087 10/29/21 999021 STARK COUNTY ESC BENEFIT 0010000 DED: 3414 VISION 0.00 1.043.59 A10102 V211087 10/29/21 999021 STARK COUNTY ESC BENEFIT 0010000 DED: 3610 VISION 0.00 1.043.59 A10102 V211087 10/29/21 999021 STARK COUNTY ESC B	A10102	V211087	10/29/21 999021	STARK COUNTY ESC BENEFIT	0010000	DED:2020 MED/RX	0.00	1,043.59
A10102 V211087 10/29/21 999021 STARK COUNTY ESC BENEFIT 0010000 DED: 2016 MED/RX 0.00 859.28 A10102 V211087 10/29/21 999021 STARK COUNTY ESC BENEFIT 0010000 DED: 2016 MED/RX 0.00 859.28 A10102 V211087 10/29/21 999021 STARK COUNTY ESC BENEFIT 0010000 DED: 2016 MED/RX 0.00 1.757.00 A10102 V211087 10/29/21 999021 STARK COUNTY ESC BENEFIT 0010000 DED: 2016 MED/RX 0.00 1.757.00 A10102 V211087 10/29/21 999021 STARK COUNTY ESC BENEFIT 0010000 DED: 2021 MED/RX 0.00 2.577.84 A10102 V211087 10/29/21 999021 STARK COUNTY ESC BENEFIT 0010000 DED: 2022 MED/RX 0.00 2.587.84 A10102 V211087 10/29/21 999021 STARK COUNTY ESC BENEFIT 0010000 DED: 2021 MED/RX 0.00 2.158.20 A10102 V211087 10/29/21 999021 STARK COUNTY ESC BENEFIT 0010000 DED: 2021 MED/RX 0.00 2.158.20 A10102 V211087 10/29/21 999021 STARK COUNTY ESC BENEFIT 0010000 DED: 2021 MED/RX 0.00 2.158.20 A10102 V211087 10/29/21 999021 STARK COUNTY ESC BENEFIT 0010000 DED: 2021 MED/RX 0.00 2.158.20 A10102 V211087 10/29/21 999021 STARK COUNTY ESC BENEFIT 0010000 DED: 2023 MED/RX 0.00 2.158.20 A10102 V211087 10/29/21 999021 STARK COUNTY ESC BENEFIT 0010000 DED: 2023 MED/RX 0.00 2.158.20 A10102 V211087 10/29/21 999021 STARK COUNTY ESC BENEFIT 0010000 DED: 2023 MED/RX 0.00 859.28 A10102 V211087 10/29/21 999021 STARK COUNTY ESC BENEFIT 0010000 DED: 2023 MED/RX 0.00 859.28 A10102 V211087 10/29/21 999021 STARK COUNTY ESC BENEFIT 0010000 DED: 2023 MED/RX 0.00 859.28 A10102 V211087 10/29/21 999021 STARK COUNTY ESC BENEFIT 0010000 DED: 2023 MED/RX 0.00 859.28 A10102 V211087 10/29/21 999021 STARK COUNTY ESC BENEFIT 0010000 DED: 2023 MED/RX 0.00 859.28 A10102 V211087 10/29/21 999021 STARK COUNTY ESC BENEFIT 0010000 DED: 2021 MED/RX 0.00 1.043.59 A10102 V211087 10/29/21 999021 STARK COUNTY ESC BENEFIT 0010000 DED: 2021 MED/RX 0.00 1.043.59 A10102 V211087 10/29/21 999021 STARK COUNTY ESC BENEFIT 0010000 DED: 2021 MED/RX 0.00 1.043.59 A10102 V211087 10/29/21 999021 STARK COUNTY ESC BENEFIT 0010000 DED: 2020 MED/RX 0.00 1.043.59 A10102 V211087 10/29/21 999021 STARK COUNTY ESC BENEFIT 0010000 D	A10102		10/29/21 999021	STARK COUNTY ESC BENEFIT	0010000	DED:3414 VISION	0.00	449.24
A10102 V211087 10/29/21 999021 STARK COUNTY ESC BENEFIT 0010000 DED:2016 MED/RX 0.00 859.28 A10102 V21087 10/29/21 999021 STARK COUNTY ESC BENEFIT 0010000 DED:3014 DED:2016 MED/RX 0.00 1.227. A10102 V21087 10/29/21 999021 STARK COUNTY ESC BENEFIT 0010000 DED:3014 VIEW CERT 0.00 1.227. A10102 V21087 10/29/21 999021 STARK COUNTY ESC BENEFIT 0010000 DED:3016 DED:2016 MED/RX 0.00 1.227. A10102 V21087 10/29/21 999021 STARK COUNTY ESC BENEFIT 0010000 DED:3016 DED:2019 MED/RX 0.00 2.97.78 A10102 V21087 10/29/21 999021 STARK COUNTY ESC BENEFIT 0010000 DED:3016 DE		V211087	10/29/21 999021	STARK COUNTY ESC BENEFIT	0010000	DED:3214 DENTAL	0.00	729.60
A10102 V211087 10/29/21 999021 STARK COUNTY ESC BENEFIT 0010000 DED-3418 VISION 0.00 1,227.56 A10102 V211087 10/29/21 999021 STARK COUNTY ESC BENEFIT 0010000 DED-3409 LIFE METER 0.00 1,527.54 A10102 V211087 10/29/21 999021 STARK COUNTY ESC BENEFIT 0010000 DED-3409 LIFE METER 0.00 1,527.54 A10102 V211087 10/29/21 999021 STARK COUNTY ESC BENEFIT 0010000 DED-3409 LIFE METER 0.00 1,028.26 A10102 V211087 10/29/21 999021 STARK COUNTY ESC BENEFIT 0010000 DED-3409 LIFE METER 0.00 1,028.26 A10102 V211087 10/29/21 999021 STARK COUNTY ESC BENEFIT 0010000 DED-3218 DENTAL 0.00 2,188.80 A10102 V211087 10/29/21 999021 STARK COUNTY ESC BENEFIT 0010000 DED-3218 DENTAL 0.00 2,188.80 A10102 V211087 10/29/21 999021 STARK COUNTY ESC BENEFIT 0010000 DED-3409 LIFE METAL 0.00 2,188.80 A10102 V211087 10/29/21 999021 STARK COUNTY ESC BENEFIT 0010000 DED-3404 DENTAL 0.00 2,188.80 A10102 V211087 10/29/21 999021 STARK COUNTY ESC BENEFIT 0010000 DED-3404 DENTAL 0.00 2,188.80 A10102 V211087 10/29/21 999021 STARK COUNTY ESC BENEFIT 0010000 DED-3404 DENTAL 0.00 859.28 A10102 V211087 10/29/21 999021 STARK COUNTY ESC BENEFIT 0010000 DED-3203 MED/RX 0.00 859.28 A10102 V211087 10/29/21 999021 STARK COUNTY ESC BENEFIT 0010000 DED-3203 MED/RX 0.00 859.28 A10102 V211087 10/29/21 999021 STARK COUNTY ESC BENEFIT 0010000 DED-3204 DENTAL 0.00 1,043.59 A10102 V211087 10/29/21 999021 STARK COUNTY ESC BENEFIT 0010000 DED-3204 MED/RX 0.00 1,043.59 A10102 V211087 10/29/21 999021 STARK COUNTY ESC BENEFIT 0010000 DED-3204 MED/RX 0.00 1,043.59 A10102 V211087 10/29/21 999021 STARK COUNTY ESC BENEFIT 0010000 DED-3204 MED/RX 0.00 1,043.59 A10102 V211087 10/29/21 999021 STARK COUNTY ESC BENEFIT 0010000 DED-3204 MED/RX 0.00 1,043.59 A10102 V211087 10/29/21 999021 STARK COUNTY ESC BENEFIT 0010000 DED-3204 MED/RX 0.00 1,043.59 A10102 V211087 10/29/21 999021 STARK COUNTY ESC BENEFIT 0010000 DED-3204 MED/RX 0.00 1,043.59 A10102 V211087 10/29/21 999021 STARK COUNTY ESC BENEFIT 0010000 DED-3204 MED/RX 0.00 1,043.59 A10102 V211087 10/29/21 999021 STARK COUNTY ESC BENEFIT 00	A10102		10/29/21 999021	STARK COUNTY ESC BENEFIT	0010000	DED: 2023 MED/RX	0.00	859.28
A10102 V211087 10/29/12 999021 STARK COUNTY ESC BENEFIT 0010000 DED: 301 DED: 401 LIFE CERT 0.00 1.257.08 A1 A10102 V211087 10/29/12 999021 STARK COUNTY ESC BENEFIT 010000 DED: 201 DED: 401 LIFE CERT 0.00 1.575.00 A10102 V211087 10/29/12 999021 STARK COUNTY ESC BENEFIT 010000 DED: 2020 MED/RX 0.00 2,577.84 A1 A10102 V211087 10/29/12 999021 STARK COUNTY ESC BENEFIT 010000 DED: 2019 MED/RX 0.00 2,887.18 A10102 V211087 10/29/12 999021 STARK COUNTY ESC BENEFIT 0100000 DED: 2019 MED/RX 0.00 2,158.20 A10102 V211087 10/29/12 999021 STARK COUNTY ESC BENEFIT 0010000 DED: 3014 DENTAL 0.00 2,158.20 A10102 V211087 10/29/12 999021 STARK COUNTY ESC BENEFIT 0010000 DED: 3014 DENTAL 0.00 2,158.20 A10102 V211087 10/29/12 999021 STARK COUNTY ESC BENEFIT 0010000 DED: 3014 DENTAL 0.00 449.24 A10102 V211087 10/29/12 999021 STARK COUNTY ESC BENEFIT 0010000 DED: 3014 DENTAL 0.00 859.28 A10102 V211087 10/29/12 999021 STARK COUNTY ESC BENEFIT 0010000 DED: 2020 MED/RX 0.00 859.28 A10102 V211087 10/29/12 999021 STARK COUNTY ESC BENEFIT 0010000 DED: 2016 MED/RX 0.00 859.28 A10102 V211087 10/29/12 999021 STARK COUNTY ESC BENEFIT 0010000 DED: 3010 V3150N 0.00 993: 33 A10102 V211087 10/29/12 999021 STARK COUNTY ESC BENEFIT 0010000 DED: 3010 V3150N 0.00 993: 33 A10102 V211087 10/29/12 999021 STARK COUNTY ESC BENEFIT 0010000 DED: 2020 MED/RX 0.00 1.043: 59 A10102 V211087 10/29/12 999021 STARK COUNTY ESC BENEFIT 0010000 DED: 2020 MED/RX 0.00 1.043: 59 A10102 V211087 10/29/12 999021 STARK COUNTY ESC BENEFIT 0010000 DED: 2020 MED/RX 0.00 1.043: 59 A10102 V211087 10/29/12 999021 STARK COUNTY ESC BENEFIT 0010000 DED: 2020 MED/RX 0.00 1.043: 59 A10102 V211087 10/29/12 999021 STARK COUNTY ESC BENEFIT 0010000 DED: 2020 MED/RX 0.00 1.043: 59 A10102 V211087 10/29/12 999021 STARK COUNTY ESC BENEFIT 0010000 DED: 2020 MED/RX 0.00 1.043: 59 A10102 V211087 10/29/12 999021 STARK COUNTY ESC BENEFIT 0010000 DED: 2020 DED: 2020 DENTAL 0.00 1.043: 59 A10102 V211087 10/29/12 999021 STARK COUNTY ESC BENEFIT 0010000 DED: 2020 DED: 4020 DENTAL 0.00 1.043: 59 A10102 V	A10102		10/29/21 999021	STARK COUNTY ESC BENEFIT	0010000	DED: 2016 MED/RX	0.00	859.28
A10102 V211087 10/29/12 999021 STARK COUNTY ESC BENEFIT 0010000 DED:2212 MED/RX 0.00 1.83.26 A10102 V211087 10/29/12 999021 STARK COUNTY ESC BENEFIT 0010000 DED:2019 MED/RX 0.00 1.83.26 A10102 V211087 10/29/12 999021 STARK COUNTY ESC BENEFIT 0010000 DED:2019 MED/RX 0.00 2,687.18 A10102 V211087 10/29/12 999021 STARK COUNTY ESC BENEFIT 0010000 DED:2019 MED/RX 0.00 2,188.26 A10102 V211087 10/29/12 999021 STARK COUNTY ESC BENEFIT 0010000 DED:2019 MED/RX 0.00 2,188.26 A10102 V211087 10/29/12 999021 STARK COUNTY ESC BENEFIT 0010000 DED:2019 MED/RX 0.00 2,188.24 A10102 V211087 10/29/12 999021 STARK COUNTY ESC BENEFIT 0010000 DED:2019 MED/RX 0.00 389.28 A10102 V211087 10/29/12 999021 STARK COUNTY ESC BENEFIT 0010000 DED:2019 MED/RX 0.00 859.28 A10102 V211087 10/29/12 999021 STARK COUNTY ESC BENEFIT 0010000 DED:2019 MED/RX 0.00 859.28 A10102 V211087 10/29/12 999021 STARK COUNTY ESC BENEFIT 0010000 DED:2019 MED/RX 0.00 859.28 A10102 V211087 10/29/12 999021 STARK COUNTY ESC BENEFIT 0010000 DED:2019 MED/RX 0.00 993.33 A10102 V211087 10/29/12 999021 STARK COUNTY ESC BENEFIT 0010000 DED:2020 MED/RX 0.00 1.043.59 A10102 V211087 10/29/12 999021 STARK COUNTY ESC BENEFIT 0010000 DED:2020 MED/RX 0.00 1.043.59 A10102 V211087 10/29/12 999021 STARK COUNTY ESC BENEFIT 0010000 DED:2020 MED/RX 0.00 1.043.59 A10102 V211087 10/29/12 999021 STARK COUNTY ESC BENEFIT 0010000 DED:2021 MED/RX 0.00 1.043.59 A10102 V211087 10/29/12 999021 STARK COUNTY ESC BENEFIT 0010000 DED:2021 MED/RX 0.00 1.043.59 A10102 V211087 10/29/12 999021 STARK COUNTY ESC BENEFIT 0010000 DED:2021 MED/RX 0.00 1.043.59 A10102 V211087 10/29/12 999021 STARK COUNTY ESC BENEFIT 0010000 DED:2021 MED/RX 0.00 1.043.59 A10102 V211087 10/29/12 999021 STARK COUNTY ESC BENEFIT 0010000 DED:2021 MED/RX 0.00 1.043.59 A10102 V211087 10/29/12 999021 STARK COUNTY ESC BENEFIT 0010000 DED:2021 MED/RX 0.00 1.043.59 A10102 V211087 10/29/12 999021 STARK COUNTY ESC BENEFIT 0010000 DED:2019 DEDTAL 0.00 1.043.59 A10102 V211087 10/29/12 999021 STARK COUNTY ESC BENEFIT 0010000 DED:3012 DENTAL 0.00	A10102		10/29/21 999021	STARK COUNTY ESC BENEFIT	0010000	DED: 3418 VISION	0.00	1,222.56
Alloldo V211087 10/29/21 999021 STARK COUNTY ESC BENEFIT 0010000 DED: 4013 BEFF TNS 0.00 1,043.59 and 10102 V211087 10/29/21 999021 STARK COUNTY ESC BENEFIT 0010000 DED: 4013 BEFF TNS 0.00 2,188.18 and 10102 V211087 10/29/21 999021 STARK COUNTY ESC BENEFIT 0010000 DED: 3218 MEDITAL 0.00 2,188.28 and 10102 V211087 10/29/21 999021 STARK COUNTY ESC BENEFIT 0010000 DED: 3414 V7510N 0.00 4,188.28 and 10102 V211087 10/29/21 999021 STARK COUNTY ESC BENEFIT 0010000 DED: 3414 V7510N 0.00 4449.24 and 10102 V211087 10/29/21 999021 STARK COUNTY ESC BENEFIT 0010000 DED: 3018 MEDITAL 0.00 859.28 and 10102 V211087 10/29/21 999021 STARK COUNTY ESC BENEFIT 0010000 DED: 3018 V7510N 0.00 859.28 and 10102 V211087 10/29/21 999021 STARK COUNTY ESC BENEFIT 0010000 DED: 3018 V7510N 0.00 859.28 and 10102 V211087 10/29/21 999021 STARK COUNTY ESC BENEFIT 0010000 DED: 3018 V7510N 0.00 859.28 and 10102 V211087 10/29/21 999021 STARK COUNTY ESC BENEFIT 0010000 DED: 3018 V7510N 0.00 1,043.59 and 10102 V211087 10/29/21 999021 STARK COUNTY ESC BENEFIT 0010000 DED: 3018 V7510N 0.00 1,043.59 and 10102 V211087 10/29/21 999021 STARK COUNTY ESC BENEFIT 0010000 DED: 3019 MEDITAL 0.00 1,043.59 and 10102 V211087 10/29/21 999021 STARK COUNTY ESC BENEFIT 0010000 DED: 3019 MEDITAL 0.00 1,043.59 and 10102 V211087 10/29/21 999021 STARK COUNTY ESC BENEFIT 0010000 DED: 3013 MEDITAL 0.00 1,043.59 and 10102 V211087 10/29/21 999021 STARK COUNTY ESC BENEFIT 0010000 DED: 3013 MEDITAL 0.00 1,043.59 and 10102 V211087 10/29/21 999021 STARK COUNTY ESC BENEFIT 0010000 DED: 3019 MEDITAL 0.00 1,043.59 and 10102 V211087 10/29/21 999021 STARK COUNTY ESC BENEFIT 0010000 DED: 3019 DED: 4002 LIFE CL 0.00 943.75 and 10102 V211087 10/29/21 999021 STARK COUNTY ESC BENEFIT 0010000 DED: 3019 DED: 4002 LIFE CL 0.00 943.75 and 10102 V211087 10/29/21 999021 STARK COUNTY ESC BENEFIT 0010000 DED: 3019 DED: 4002 LIFE CL 0.00 943.75 and 10102 V211087 10/29/21 999021 STARK COUNTY ESC BENEFIT 0010000 DED: 3019 DED: 4002 LIFE CL 0.00 943.75 and 10102 V211087 10/29/21 999021 STARK COUNTY ESC			10/29/21 999021	STARK COUNTY ESC BENEFIT	0010000	DED: 4001 LIFE CERT	0.00	1,5/5.00
AU0102 V211087 10/29/21 999021 STARK COUNTY ESC BENEFIT 0010000 DED: 2019 MED/RX 0.00 2.087.18 A10102 V211087 10/29/21 999021 STARK COUNTY ESC BENEFIT 0010000 DED: 2019 MED/RX 0.00 2.158.20 A10102 V211087 10/29/21 999021 STARK COUNTY ESC BENEFIT 0010000 DED: 2019 MED/RX 0.00 2.158.20 A10102 V211087 10/29/21 999021 STARK COUNTY ESC BENEFIT 0010000 DED: 2014 DENTAL 0.00 459.24 A10102 V211087 10/29/21 999021 STARK COUNTY ESC BENEFIT 0010000 DED: 2016 MED/RX 0.00 459.24 A10102 V211087 10/29/21 999021 STARK COUNTY ESC BENEFIT 0010000 DED: 2016 MED/RX 0.00 459.24 A10102 V211087 10/29/21 999021 STARK COUNTY ESC BENEFIT 0010000 DED: 2016 MED/RX 0.00 859.28 A10102 V211087 10/29/21 999021 STARK COUNTY ESC BENEFIT 0010000 DED: 2020 MED/RX 0.00 993.33 A10102 V211087 10/29/21 999021 STARK COUNTY ESC BENEFIT 0010000 DED: 2020 MED/RX 0.00 993.33 A10102 V211087 10/29/21 999021 STARK COUNTY ESC BENEFIT 0010000 DED: 2020 MED/RX 0.00 1.043.59 A10102 V211087 10/29/21 999021 STARK COUNTY ESC BENEFIT 0010000 DED: 2020 MED/RX 0.00 1.043.59 A10102 V211087 10/29/21 999021 STARK COUNTY ESC BENEFIT 0010000 DED: 2021 MED/RX 0.00 1.043.59 A10102 V211087 10/29/21 999021 STARK COUNTY ESC BENEFIT 0010000 DED: 2021 MED/RX 0.00 1.043.59 A10102 V211087 10/29/21 999021 STARK COUNTY ESC BENEFIT 0010000 DED: 2021 MED/RX 0.00 1.043.59 A10102 V211087 10/29/21 999021 STARK COUNTY ESC BENEFIT 0010000 DED: 2021 MED/RX 0.00 1.043.59 A10102 V211087 10/29/21 999021 STARK COUNTY ESC BENEFIT 0010000 DED: 2021 MED/RX 0.00 1.043.59 A10102 V211087 10/29/21 999021 STARK COUNTY ESC BENEFIT 0010000 DED: 2021 MED/RX 0.00 1.043.59 A10102 V211087 10/29/21 999021 STARK COUNTY ESC BENEFIT 0010000 DED: 2021 MED/RX 0.00 1.043.59 A10102 V211087 10/29/21 999021 STARK COUNTY ESC BENEFIT 0010000 DED: 2021 MED/RX 0.00 1.043.59 A10102 V211087 10/29/21 999021 STARK COUNTY ESC BENEFIT 0010000 DED: 2021 MED/RX 0.00 1.043.59 A10102 V211087 10/29/21 999021 STARK COUNTY ESC BENEFIT 0010000 DED: 2021 DENTAL 0.00 1.19.90 A10102 V211087 10/29/21 999021 STARK COUNTY ESC BENEFIT 0010000	A10102		10/29/21 999021	STARK COUNTY ESC BENEFIT	0010000	DED: 2222 MED/RX	0.00	2,5//.84
A10102 V11087 10/29/21 999021 STARK COUNTY ESC BENEFIT 0100000 DEI: 3014 DENTAL 0.00 2.138.20 A10102 V11087 10/29/21 999021 STARK COUNTY ESC BENEFIT 0100000 DEI: 3014 DENTAL 0.00 2.138.20 A10102 V11087 10/29/21 999021 STARK COUNTY ESC BENEFIT 0100000 DEI: 3014 DENTAL 0.00 2.138.20 A10102 V11087 10/29/21 999021 STARK COUNTY ESC BENEFIT 0100000 DEI: 3014 V1STON 0.00 449.24 A10102 V11087 10/29/21 999021 STARK COUNTY ESC BENEFIT 0100000 DEI: 3014 V1STON 0.00 859.28 A10102 V11087 10/29/21 999021 STARK COUNTY ESC BENEFIT 0100000 DEI: 2023 MED/RX 0.00 859.28 A10102 V11087 10/29/21 999021 STARK COUNTY ESC BENEFIT 0100000 DEI: 2023 MED/RX 0.00 859.28 A10102 V11087 10/29/21 999021 STARK COUNTY ESC BENEFIT 0100000 DEI: 2020 V1STON 0.00 939.33 A10102 V11087 10/29/21 999021 STARK COUNTY ESC BENEFIT 0100000 DEI: 2020 V1STON 0.00 10/33.39 A10102 V11087 10/29/21 999021 STARK COUNTY ESC BENEFIT 0100000 DEI: 2020 V1STON 0.00 10/33.39 A10102 V11087 10/29/21 999021 STARK COUNTY ESC BENEFIT 0100000 DEI: 2021 MED/RX 0.00 1, 043.59 A10102 V11087 10/29/21 999021 STARK COUNTY ESC BENEFIT 0100000 DEI: 2021 MED/RX 0.00 1, 043.59 A10102 V11087 10/29/21 999021 STARK COUNTY ESC BENEFIT 0100000 DEI: 2021 MED/RX 0.00 1, 043.59 A10102 V11087 10/29/21 999021 STARK COUNTY ESC BENEFIT 0100000 DEI: 2021 MED/RX 0.00 1, 043.59 A10102 V11087 10/29/21 999021 STARK COUNTY ESC BENEFIT 0100000 DEI: 3021 MED/RX 0.00 1, 043.59 A10102 V11087 10/29/21 999021 STARK COUNTY ESC BENEFIT 0100000 DEI: 3021 MED/RX 0.00 1, 043.59 A10102 V11087 10/29/21 999021 STARK COUNTY ESC BENEFIT 0100000 DEI: 3021 DENTAL 0.00 1, 043.59 A10102 V11087 10/29/21 999021 STARK COUNTY ESC BENEFIT 0100000 DEI: 3021 DENTAL 0.00 1, 043.59 A10102 V11087 10/29/21 999021 STARK COUNTY ESC BENEFIT 0100000 DEI: 3021 DENTAL 0.00 1, 043.59 A10102 V11087 10/29/21 999021 STARK COUNTY ESC BENEFIT 0100000 DEI: 3021 DENTAL 0.00 1, 043.59 A10102 V11087 10/29/21 999021 STARK COUNTY ESC BENEFIT 0100000 DEI: 3021 DENTAL 0.00 1, 043.59 A10102 V11087 10/29/21 999021 STARK COUNTY ESC BENEFIT 0100000 DEI: 302		V211007	10/29/21 999021	STARK COUNTY ESC BENEFIT	- 0010000	DED: 2010 MED /BY	0.00	2 007 10
A10102 V211087 10/29/21 999021 STARK COUNTY ESC BENEFIT 0010000 DED: 3214 DENTAL 0.00 2.188.80 A10102 V211087 10/29/21 999021 STARK COUNTY ESC BENEFIT 0010000 DED: 3414 VISTON 0.00 449.24 A10102 V211087 10/29/21 999021 STARK COUNTY ESC BENEFIT 0010000 DED: 3023 MED/RX 0.00 859.28 A10102 V211087 10/29/21 999021 STARK COUNTY ESC BENEFIT 0010000 DED: 3016 MED/RX 0.00 859.28 A10102 V211087 10/29/21 999021 STARK COUNTY ESC BENEFIT 0010000 DED: 3016 MED/RX 0.00 933.33 A10102 V211087 10/29/21 999021 STARK COUNTY ESC BENEFIT 0010000 DED: 3016 MED/RX 0.00 1, 043.59 A10102 V211087 10/29/21 999021 STARK COUNTY ESC BENEFIT 0010000 DED: 2020 MED/RX 0.00 1, 043.59 A10102 V211087 10/29/21 999021 STARK COUNTY ESC BENEFIT 0010000 DED: 2020 MED/RX 0.00 1, 043.59 A10102 V211087 10/29/21 999021 STARK COUNTY ESC BENEFIT 0010000 DED: 2020 MED/RX 0.00 1, 043.59 A10102 V211087 10/29/21 999021 STARK COUNTY ESC BENEFIT 0010000 DED: 2021 MED/RX 0.00 1, 043.59 A10102 V211087 10/29/21 999021 STARK COUNTY ESC BENEFIT 0010000 DED: 2013 MED/RX 0.00 1, 043.59 A10102 V211087 10/29/21 999021 STARK COUNTY ESC BENEFIT 0010000 DED: 3013 MED/RX 0.00 1, 043.59 A10102 V211087 10/29/21 999021 STARK COUNTY ESC BENEFIT 0010000 DED: 3013 MED/RX 0.00 729.60 A10102 V211087 10/29/21 999021 STARK COUNTY ESC BENEFIT 0010000 DED: 3012 DENTAL 0.00 934.75 A10102 V211087 10/29/21 999021 STARK COUNTY ESC BENEFIT 0010000 DED: 3012 DENTAL 0.00 935.20 A10102 V211087 10/29/21 999021 STARK COUNTY ESC BENEFIT 0010000 DED: 3012 DENTAL 0.00 119.90 A10102 V211087 10/29/21 999021 STARK COUNTY ESC BENEFIT 0010000 DED: 3012 DENTAL 0.00 119.90 A10102 V211087 10/29/21 999021 STARK COUNTY ESC BENEFIT 0010000 DED: 3012 DENTAL 0.00 119.90 A10102 V211087 10/29/21 999021 STARK COUNTY ESC BENEFIT 0010000 DED: 3012 DENTAL 0.00 119.90 A10102 V211087 10/29/21 999021 STARK COUNTY ESC BENEFIT 0010000 DED: 3013 DENTAL 0.00 119.90 A10102 V211087 10/29/21 999021 STARK COUNTY ESC BENEFIT 0010000 DED: 3013 DENTAL 0.00 132.63 A10102 V211087 10/29/21 999021 STARK COUNTY ESC BENEFIT 0010000 DED: 3			10/29/21 999021	STARK COUNTY ESC BENEFIT	- 0010000	DED: 2019 MED/ KX	0.00	2,007.10
A10102 V211087 10/29/21 999021 STARK COUNTY ESC BENEFIT 0010000 DED:3414 VISION 0.00 449.24 A10102 V211087 10/29/21 999021 STARK COUNTY ESC BENEFIT 0010000 DED:2023 MED/RX 0.00 899.28 A10102 V211087 10/29/21 999021 STARK COUNTY ESC BENEFIT 0010000 DED:2023 MED/RX 0.00 899.28 A10102 V211087 10/29/21 999021 STARK COUNTY ESC BENEFIT 0010000 DED:2026 MED/RX 0.00 899.28 A10102 V211087 10/29/21 999021 STARK COUNTY ESC BENEFIT 0010000 DED:2026 MED/RX 0.00 1.043.59 A10102 V211087 10/29/21 999021 STARK COUNTY ESC BENEFIT 0010000 DED:2020 MED/RX 0.00 1.043.59 A10102 V211087 10/29/21 999021 STARK COUNTY ESC BENEFIT 0010000 DED:2020 MED/RX 0.00 1.043.59 A10102 V211087 10/29/21 999021 STARK COUNTY ESC BENEFIT 0010000 DED:2021 MED/RX 0.00 1.043.59 A10102 V211087 10/29/21 999021 STARK COUNTY ESC BENEFIT 0010000 DED:2021 MED/RX 0.00 1.043.59 A10102 V211087 10/29/21 999021 STARK COUNTY ESC BENEFIT 0010000 DED:2021 MED/RX 0.00 1.043.59 A10102 V211087 10/29/21 999021 STARK COUNTY ESC BENEFIT 0010000 DED:2021 MED/RX 0.00 1.043.59 A10102 V211087 10/29/21 999021 STARK COUNTY ESC BENEFIT 0010000 DED:2021 MED/RX 0.00 1.043.59 A10102 V211087 10/29/21 999021 STARK COUNTY ESC BENEFIT 0010000 DED:2021 MED/RX 0.00 1.043.59 A10102 V211087 10/29/21 999021 STARK COUNTY ESC BENEFIT 0010000 DED:2021 MED/RX 0.00 1.043.59 A10102 V211087 10/29/21 999021 STARK COUNTY ESC BENEFIT 0010000 DED:2021 DENTAL 0.00 943.75 A10102 V211087 10/29/21 999021 STARK COUNTY ESC BENEFIT 0010000 DED:2021 DENTAL 0.00 943.75 A10102 V211087 10/29/21 999021 STARK COUNTY ESC BENEFIT 0010000 DED:2021 DENTAL 0.00 943.75 A10102 V211087 10/29/21 999021 STARK COUNTY ESC BENEFIT 0010000 DED:2021 DENTAL 0.00 943.75 A10102 V211087 10/29/21 999021 STARK COUNTY ESC BENEFIT 0010000 DED:2021 DENTAL 0.00 119.90 A10102 V211087 10/29/21 999021 STARK COUNTY ESC BENEFIT 0010000 DED:2021 DENTAL 0.00 119.90 A10102 V211087 10/29/21 999021 STARK COUNTY ESC BENEFIT 0010000 DED:2022 DENTAL 0.00 119.90 A10102 V211087 10/29/21 999021 STARK COUNTY ESC BENEFIT 0010000 DED:2022 DENTAL 0.00 119.90 A1	A10102	V211067	10/29/21 999021	STARK COUNTY ESC BENEFIT	- 0010000	DED:2014 DENIAL	0.00	2,130.20
A10102 V211087 10/29/21 999021 STARK COUNTY ESC BENEFIT 0010000 DED:2012 MED/RX 0.00 839.28 A10102 V211087 10/29/21 999021 STARK COUNTY ESC BENEFIT 0010000 DED:3016 MED/RX 0.00 839.28 A10102 V211087 10/29/21 999021 STARK COUNTY ESC BENEFIT 0010000 DED:3010 MED/RX 0.00 1,043.59 A10102 V211087 10/29/21 999021 STARK COUNTY ESC BENEFIT 0010000 DED:3010 MED/RX 0.00 1,043.59 A10102 V211087 10/29/21 999021 STARK COUNTY ESC BENEFIT 0010000 DED:2021 MED/RX 0.00 1,043.59 A10102 V211087 10/29/21 999021 STARK COUNTY ESC BENEFIT 0010000 DED:2021 MED/RX 0.00 1,043.59 A10102 V211087 10/29/21 999021 STARK COUNTY ESC BENEFIT 0010000 DED:2021 MED/RX 0.00 1,043.59 A10102 V211087 10/29/21 999021 STARK COUNTY ESC BENEFIT 0010000 DED:2013 MED/RX 0.00 1,043.59 A10102 V211087 10/29/21 999021 STARK COUNTY ESC BENEFIT 0010000 DED:2013 MED/RX 0.00 1,043.59 A10102 V211087 10/29/21 999021 STARK COUNTY ESC BENEFIT 0010000 DED:2013 MED/RX 0.00 729.60 A10102 V211087 10/29/21 999021 STARK COUNTY ESC BENEFIT 0010000 DED:2013 MED/RX 0.00 729.60 A10102 V211087 10/29/21 999021 STARK COUNTY ESC BENEFIT 0010000 DED:3012 DENTAL 0.00 959.20 A10102 V211087 10/29/21 999021 STARK COUNTY ESC BENEFIT 0010000 DED:3012 DENTAL 0.00 959.20 A10102 V211087 10/29/21 999021 STARK COUNTY ESC BENEFIT 0010000 DED:3012 DENTAL 0.00 959.20 A10102 V211087 10/29/21 999021 STARK COUNTY ESC BENEFIT 0010000 DED:3012 DENTAL 0.00 119.90 A10102 V211087 10/29/21 999021 STARK COUNTY ESC BENEFIT 0010000 DED:3012 DENTAL 0.00 119.90 A10102 V211087 10/29/21 999021 STARK COUNTY ESC BENEFIT 0010000 DED:3012 DENTAL 0.00 119.90 A10102 V211087 10/29/21 999021 STARK COUNTY ESC BENEFIT 0010000 DED:3012 DENTAL 0.00 119.90 A10102 V211087 10/29/21 999021 STARK COUNTY ESC BENEFIT 0010000 DED:3012 DENTAL 0.00 119.90 A10102 V211087 10/29/21 999021 STARK COUNTY ESC BENEFIT 0010000 DED:3012 DENTAL 0.00 119.90 A10102 V211087 10/29/21 999021 STARK COUNTY ESC BENEFIT 0010000 DED:3013 DENTAL 0.00 132.73 A10102 V211087 10/29/21 999021 STARK COUNTY ESC BENEFIT 0010000 DED:3016 DENTAL 0.00 42.91 A10102 V2			10/29/21 999021	STARK COUNTY ESC BENEFIT	- 0010000	DED:2414 VICTOR	0.00	440.00
A10102 V11087 10/29/21 999021 STARK COUNTY ESC BENEFIT 0010000 DED:2010 MED/RX 0.00 993.33 A10102 V11087 10/29/21 999021 STARK COUNTY ESC BENEFIT 0010000 DED:2010 MED/RX 0.00 1,043.59 A10102 V11087 10/29/21 999021 STARK COUNTY ESC BENEFIT 0010000 DED:2020 MED/RX 0.00 1,043.59 A10102 V11087 10/29/21 999021 STARK COUNTY ESC BENEFIT 0010000 DED:2020 MED/RX 0.00 1,043.59 A10102 V11087 10/29/21 999021 STARK COUNTY ESC BENEFIT 0010000 DED:2020 MED/RX 0.00 1,043.59 A10102 V11087 10/29/21 999021 STARK COUNTY ESC BENEFIT 0010000 DED:2011 MED/RX 0.00 1,043.59 A10102 V11087 10/29/21 999021 STARK COUNTY ESC BENEFIT 0010000 DED:2013 MED/RX 0.00 1,043.59 A10102 V11087 10/29/21 999021 STARK COUNTY ESC BENEFIT 0010000 DED:2013 MED/RX 0.00 1,043.59 A10102 V211087 10/29/21 999021 STARK COUNTY ESC BENEFIT 0010000 DED:3014 DENTAL 0.00 729.60 A10102 V211087 10/29/21 999021 STARK COUNTY ESC BENEFIT 0010000 DED:3014 DENTAL 0.00 9343.75 A10102 V211087 10/29/21 999021 STARK COUNTY ESC BENEFIT 0010000 DED:3012 DENTAL 0.00 959.20 A10102 V211087 10/29/21 999021 STARK COUNTY ESC BENEFIT 0010000 DED:3012 DENTAL 0.00 972.80 A10102 V211087 10/29/21 999021 STARK COUNTY ESC BENEFIT 0010000 DED:3012 DENTAL 0.00 972.80 A10102 V211087 10/29/21 999021 STARK COUNTY ESC BENEFIT 0010000 DED:3012 DENTAL 0.00 972.80 A10102 V211087 10/29/21 999021 STARK COUNTY ESC BENEFIT 0010000 DED:3012 DENTAL 0.00 119.90 A10102 V211087 10/29/21 999021 STARK COUNTY ESC BENEFIT 0010000 DED:3012 DENTAL 0.00 119.90 A10102 V211087 10/29/21 999021 STARK COUNTY ESC BENEFIT 0010000 DED:3012 DENTAL 0.00 119.90 A10102 V211087 10/29/21 999021 STARK COUNTY ESC BENEFIT 0010000 DED:3013 DENTAL 0.00 119.90 A10102 V211087 10/29/21 999021 STARK COUNTY ESC BENEFIT 0010000 DED:3013 DENTAL 0.00 119.90 A10102 V211087 10/29/21 999021 STARK COUNTY ESC BENEFIT 0010000 DED:3013 DENTAL 0.00 119.90 A10102 V211087 10/29/21 999021 STARK COUNTY ESC BENEFIT 0010000 DED:3013 DENTAL 0.00 152.82 A10102 V211087 10/29/21 999021 STARK COUNTY ESC BENEFIT 0010000 DED:3014 DENTAL 0.00 42.91 A10102 V211087 1	A10102 A10102		10/29/21 999021	STARK COUNTY ESC DENEFTI	- 0010000	DED: 2023 MED/BY	0.00	950 28
A10102 V211087 10/29/21 999021 STARK COUNTY ESC BENEFIT 0010000 DED: 3010 MED/RX 0.00 1,043.59 A10102 V211087 10/29/21 999021 STARK COUNTY ESC BENEFIT 0010000 DED: 2020 MED/RX 0.00 1,043.59 A10102 V211087 10/29/21 999021 STARK COUNTY ESC BENEFIT 0010000 DED: 2021 MED/RX 0.00 1,043.59 A10102 V211087 10/29/21 999021 STARK COUNTY ESC BENEFIT 0010000 DED: 2021 MED/RX 0.00 1,043.59 A10102 V211087 10/29/21 999021 STARK COUNTY ESC BENEFIT 0010000 DED: 2021 MED/RX 0.00 1,043.59 A10102 V211087 10/29/21 999021 STARK COUNTY ESC BENEFIT 0010000 DED: 2021 MED/RX 0.00 729.60 A10102 V211087 10/29/21 999021 STARK COUNTY ESC BENEFIT 0010000 DED: 2021 MED/RX 0.00 729.60 A10102 V211087 10/29/21 999021 STARK COUNTY ESC BENEFIT 0010000 DED: 3021 DENTAL 0.00 959.20 A10102 V211087 10/29/21 999021 STARK COUNTY ESC BENEFIT 0010000 DED: 3022 DENTAL 0.00 959.20 A10102 V211087 10/29/21 999021 STARK COUNTY ESC BENEFIT 0010000 DED: 3022 DENTAL 0.00 959.20 A10102 V211087 10/29/21 999021 STARK COUNTY ESC BENEFIT 0010000 DED: 3022 DENTAL 0.00 972.80 A10102 V211087 10/29/21 999021 STARK COUNTY ESC BENEFIT 0010000 DED: 3022 DENTAL 0.00 119.90 A10102 V211087 10/29/21 999021 STARK COUNTY ESC BENEFIT 0010000 DED: 3022 DENTAL 0.00 119.90 A10102 V211087 10/29/21 999021 STARK COUNTY ESC BENEFIT 0010000 DED: 3020 DENTAL 0.00 119.90 A10102 V211087 10/29/21 999021 STARK COUNTY ESC BENEFIT 0010000 DED: 3021 DENTAL 0.00 119.90 A10102 V211087 10/29/21 999021 STARK COUNTY ESC BENEFIT 0010000 DED: 3021 DENTAL 0.00 119.90 A10102 V211087 10/29/21 999021 STARK COUNTY ESC BENEFIT 0010000 DED: 3021 DENTAL 0.00 119.90 A10102 V211087 10/29/21 999021 STARK COUNTY ESC BENEFIT 0010000 DED: 3021 DENTAL 0.00 119.90 A10102 V211087 10/29/21 999021 STARK COUNTY ESC BENEFIT 0010000 DED: 3013 DENTAL 0.00 123.02 A10102 V211087 10/29/21 999021 STARK COUNTY ESC BENEFIT 0010000 DED: 3013 DENTAL 0.00 132.73 A10102 V211087 10/29/21 999021 STARK COUNTY ESC BENEFIT 0010000 DED: 3014 DENTAL 0.00 232.43 A10102 V211087 10/29/21 999021 STARK COUNTY ESC BENEFIT 0010000 DED: 3014 DENTAL 0.	A10102 A10102	V211087 V211087	10/29/21 999021	STARK COUNTY ESC BENEFIT	- 0010000	DED:2023 MED/RX	0.00	850 28
A10102 V211087 10/29/21 999021 STARK COUNTY ESC BENEFIT 0010000 DED: 2020 MED/RX 0.00 1,043.59 A10102 V211087 10/29/21 999021 STARK COUNTY ESC BENEFIT 0010000 DED: 2021 MED/RX 0.00 1,043.59 A10102 V211087 10/29/21 999021 STARK COUNTY ESC BENEFIT 0010000 DED: 2021 MED/RX 0.00 1,043.59 A10102 V211087 10/29/21 999021 STARK COUNTY ESC BENEFIT 0010000 DED: 2013 MED/RX 0.00 1,043.59 A10102 V211087 10/29/21 999021 STARK COUNTY ESC BENEFIT 0010000 DED: 2013 MED/RX 0.00 1,043.59 A10102 V211087 10/29/21 999021 STARK COUNTY ESC BENEFIT 0010000 DED: 2013 MED/RX 0.00 729.60 A10102 V211087 10/29/21 999021 STARK COUNTY ESC BENEFIT 0010000 DED: 3012 DENTAL 0.00 959.20 A10102 V211087 10/29/21 999021 STARK COUNTY ESC BENEFIT 0010000 DED: 3012 DENTAL 0.00 959.20 A10102 V211087 10/29/21 999021 STARK COUNTY ESC BENEFIT 0010000 DED: 3022 DENTAL 0.00 972.80 A10102 V211087 10/29/21 999021 STARK COUNTY ESC BENEFIT 0010000 DED: 3022 DENTAL 0.00 119.90 A10102 V211087 10/29/21 999021 STARK COUNTY ESC BENEFIT 0010000 DED: 3021 DENTAL 0.00 119.90 A10102 V211087 10/29/21 999021 STARK COUNTY ESC BENEFIT 0010000 DED: 3021 DENTAL 0.00 119.90 A10102 V211087 10/29/21 999021 STARK COUNTY ESC BENEFIT 0010000 DED: 3021 DENTAL 0.00 119.90 A10102 V211087 10/29/21 999021 STARK COUNTY ESC BENEFIT 0010000 DED: 3021 DENTAL 0.00 119.90 A10102 V211087 10/29/21 999021 STARK COUNTY ESC BENEFIT 0010000 DED: 3012 DENTAL 0.00 119.90 A10102 V211087 10/29/21 999021 STARK COUNTY ESC BENEFIT 0010000 DED: 3013 DENTAL 0.00 119.90 A10102 V211087 10/29/21 999021 STARK COUNTY ESC BENEFIT 0010000 DED: 3014 VTSION 0.00 132.73 A10102 V211087 10/29/21 999021 STARK COUNTY ESC BENEFIT 0010000 DED: 3014 VTSION 0.00 132.73 A10102 V211087 10/29/21 999021 STARK COUNTY ESC BENEFIT 0010000 DED: 3016 DENTAL 0.00 132.73 A10102 V211087 10/29/21 999021 STARK COUNTY ESC BENEFIT 0010000 DED: 3016 DENTAL 0.00 132.73 A10102 V211087 10/29/21 999021 STARK COUNTY ESC BENEFIT 0010000 DED: 3019 DENTAL 0.00 239.80 A10102 V211087 10/29/21 999021 STARK COUNTY ESC BENEFIT 0010000 DED: 3019 DENTAL 0.			10/29/21 999021	STARK COUNTY ESC BENEFIT	- 0010000	DED:2010 MED/ RX	0.00	003.20
A10102 V211087 10/29/21 999021 STARK COUNTY ESC BENEFIT 0010000 DED: 2021 MED/RX 0.00 1,043.59 A10102 V211087 10/29/21 999021 STARK COUNTY ESC BENEFIT 0010000 DED: 2013 MED/RX 0.00 1,043.59 A10102 V211087 10/29/21 999021 STARK COUNTY ESC BENEFIT 0010000 DED: 2013 MED/RX 0.00 1,043.59 A10102 V211087 10/29/21 999021 STARK COUNTY ESC BENEFIT 0010000 DED: 3214 DENTAL 0.00 729.60 A10102 V211087 10/29/21 999021 STARK COUNTY ESC BENEFIT 0010000 DED: 3212 DENTAL 0.00 943.75 A10102 V211087 10/29/21 999021 STARK COUNTY ESC BENEFIT 0010000 DED: 3012 DENTAL 0.00 959.20 A10102 V211087 10/29/21 999021 STARK COUNTY ESC BENEFIT 0010000 DED: 3022 DENTAL 0.00 972.80 A10102 V211087 10/29/21 999021 STARK COUNTY ESC BENEFIT 0010000 DED: 3022 DENTAL 0.00 972.80 A10102 V211087 10/29/21 999021 STARK COUNTY ESC BENEFIT 0010000 DED: 3020 DENTAL 0.00 119.90 A10102 V211087 10/29/21 999021 STARK COUNTY ESC BENEFIT 0010000 DED: 3020 DENTAL 0.00 119.90 A10102 V211087 10/29/21 999021 STARK COUNTY ESC BENEFIT 0010000 DED: 3020 DENTAL 0.00 119.90 A10102 V211087 10/29/21 999021 STARK COUNTY ESC BENEFIT 0010000 DED: 3021 DENTAL 0.00 119.90 A10102 V211087 10/29/21 999021 STARK COUNTY ESC BENEFIT 0010000 DED: 3021 DENTAL 0.00 119.90 A10102 V211087 10/29/21 999021 STARK COUNTY ESC BENEFIT 0010000 DED: 3021 DENTAL 0.00 119.90 A10102 V211087 10/29/21 999021 STARK COUNTY ESC BENEFIT 0010000 DED: 3021 DENTAL 0.00 119.90 A10102 V211087 10/29/21 999021 STARK COUNTY ESC BENEFIT 0010000 DED: 3021 DENTAL 0.00 119.90 A10102 V211087 10/29/21 999021 STARK COUNTY ESC BENEFIT 0010000 DED: 3021 DENTAL 0.00 132.73 A10102 V211087 10/29/21 999021 STARK COUNTY ESC BENEFIT 0010000 DED: 3021 DENTAL 0.00 132.73 A10102 V211087 10/29/21 999021 STARK COUNTY ESC BENEFIT 0010000 DED: 3021 DENTAL 0.00 132.73 A10102 V211087 10/29/21 999021 STARK COUNTY ESC BENEFIT 0010000 DED: 3022 DENTAL 0.00 132.73 A10102 V211087 10/29/21 999021 STARK COUNTY ESC BENEFIT 0010000 DED: 3024 DENTAL 0.00 239.80 A10102 V211087 10/29/21 999021 STARK COUNTY ESC BENEFIT 0010000 DED: 3024 DENTAL 0.00 2		V211087	10/29/21 999021	STARK COUNTY ESC BENEFIT	- 0010000	DED:3010 VISION DED:2020 MED/RY	0.00	1 043 59
A10102 V211087 10/29/21 999021 STARK COUNTY ESC BENEFIT 0010000 DED:2013 MED/RX 0.00 1,043.59 A10102 V211087 10/29/21 999021 STARK COUNTY ESC BENEFIT 0010000 DED:2013 MED/RX 0.00 1,043.59 A10102 V211087 10/29/21 999021 STARK COUNTY ESC BENEFIT 0010000 DED:3214 DENTAL 0.00 729.60 A10102 V211087 10/29/21 999021 STARK COUNTY ESC BENEFIT 0010000 DED:3012 DENTAL 0.00 943.75 A10102 V211087 10/29/21 999021 STARK COUNTY ESC BENEFIT 0010000 DED:3012 DENTAL 0.00 955.20 A10102 V211087 10/29/21 999021 STARK COUNTY ESC BENEFIT 0010000 DED:3012 DENTAL 0.00 972.80 A10102 V211087 10/29/21 999021 STARK COUNTY ESC BENEFIT 0010000 DED:3022 DENTAL 0.00 972.80 A10102 V211087 10/29/21 999021 STARK COUNTY ESC BENEFIT 0010000 DED:3022 DENTAL 0.00 119.90 A10102 V211087 10/29/21 999021 STARK COUNTY ESC BENEFIT 0010000 DED:3020 DENTAL 0.00 119.90 A10102 V211087 10/29/21 999021 STARK COUNTY ESC BENEFIT 0010000 DED:3020 DENTAL 0.00 119.90 A10102 V211087 10/29/21 999021 STARK COUNTY ESC BENEFIT 0010000 DED:3021 DENTAL 0.00 119.90 A10102 V211087 10/29/21 999021 STARK COUNTY ESC BENEFIT 0010000 DED:3013 DENTAL 0.00 119.90 A10102 V211087 10/29/21 999021 STARK COUNTY ESC BENEFIT 0010000 DED:3013 DENTAL 0.00 119.90 A10102 V211087 10/29/21 999021 STARK COUNTY ESC BENEFIT 0010000 DED:3412 VTSION 0.00 152.82 A10102 V211087 10/29/21 999021 STARK COUNTY ESC BENEFIT 0010000 DED:3412 VTSION 0.00 152.82 A10102 V211087 10/29/21 999021 STARK COUNTY ESC BENEFIT 0010000 DED:3412 VTSION 0.00 152.82 A10102 V211087 10/29/21 999021 STARK COUNTY ESC BENEFIT 0010000 DED:3614 VTSION 0.00 132.73 A10102 V211087 10/29/21 999021 STARK COUNTY ESC BENEFIT 0010000 DED:3614 VTSION 0.00 132.73 A10102 V211087 10/29/21 999021 STARK COUNTY ESC BENEFIT 0010000 DED:3614 VTSION 0.00 132.73 A10102 V211087 10/29/21 999021 STARK COUNTY ESC BENEFIT 0010000 DED:3614 VTSION 0.00 132.60 A10102 V211087 10/29/21 999021 STARK COUNTY ESC BENEFIT 0010000 DED:3402 VTSION 0.00 429.64 A10102 V211087 10/29/21 999021 STARK COUNTY ESC BENEFIT 0010000 DED:3402 VTSION 0.00 429.64 A10102 V211087 10/	Δ10102	V211007	10/29/21 999021	STARK COUNTY ESC BENEFIT	0010000	DED:2020 MED/RX	0.00	1 043 59
A10102 V211087 10/29/21 999021 STARK COUNTY ESC BENEFIT 0010000 DED:3212 DENTAL 0.00 729.60 A10102 V211087 10/29/21 999021 STARK COUNTY ESC BENEFIT 0010000 DED:3212 DENTAL 0.00 959.20 A10102 V211087 10/29/21 999021 STARK COUNTY ESC BENEFIT 0010000 DED:3212 DENTAL 0.00 959.20 A10102 V211087 10/29/21 999021 STARK COUNTY ESC BENEFIT 0010000 DED:3022 DENTAL 0.00 972.80 A10102 V211087 10/29/21 999021 STARK COUNTY ESC BENEFIT 0010000 DED:3022 DENTAL 0.00 119.90 A10102 V211087 10/29/21 999021 STARK COUNTY ESC BENEFIT 0010000 DED:3022 DENTAL 0.00 119.90 A10102 V211087 10/29/21 999021 STARK COUNTY ESC BENEFIT 0010000 DED:3022 DENTAL 0.00 119.90 A10102 V211087 10/29/21 999021 STARK COUNTY ESC BENEFIT 0010000 DED:3020 DENTAL 0.00 119.90 A10102 V211087 10/29/21 999021 STARK COUNTY ESC BENEFIT 0010000 DED:3021 DENTAL 0.00 119.90 A10102 V211087 10/29/21 999021 STARK COUNTY ESC BENEFIT 0010000 DED:3021 DENTAL 0.00 119.90 A10102 V211087 10/29/21 999021 STARK COUNTY ESC BENEFIT 0010000 DED:3021 DENTAL 0.00 119.90 A10102 V211087 10/29/21 999021 STARK COUNTY ESC BENEFIT 0010000 DED:3013 DENTAL 0.00 119.90 A10102 V211087 10/29/21 999021 STARK COUNTY ESC BENEFIT 0010000 DED:3013 DENTAL 0.00 152.82 A10102 V211087 10/29/21 999021 STARK COUNTY ESC BENEFIT 0010000 DED:3014 DED:3015 DENTAL 0.00 152.82 A10102 V211087 10/29/21 999021 STARK COUNTY ESC BENEFIT 0010000 DED:3016 DENTAL 0.00 152.03 A10102 V211087 10/29/21 999021 STARK COUNTY ESC BENEFIT 0010000 DED:3016 DENTAL 0.00 152.03 A10102 V211087 10/29/21 999021 STARK COUNTY ESC BENEFIT 0010000 DED:3016 DENTAL 0.00 132.73 A10102 V211087 10/29/21 999021 STARK COUNTY ESC BENEFIT 0010000 DED:3016 DENTAL 0.00 239.80 A10102 V211087 10/29/21 999021 STARK COUNTY ESC BENEFIT 0010000 DED:3016 DENTAL 0.00 239.80 A10102 V211087 10/29/21 999021 STARK COUNTY ESC BENEFIT 0010000 DED:3016 DENTAL 0.00 239.80 A10102 V211087 10/29/21 999021 STARK COUNTY ESC BENEFIT 0010000 DED:3016 DENTAL 0.00 238.60 A10102 V211087 10/29/21 999021 STARK COUNTY ESC BENEFIT 0010000 DED:3016 DENTAL 0.00 328.60 A10102 V21108			10/29/21 999021	STARK COUNTY ESC BENEFIT	0010000	DED:2021 MED/RX	0.00	1 043 59
A10102 V211087 10/29/21 999021 STARK COUNTY ESC BENEFIT 0010000 DED: 3012 DENTAL 0.00 943.75 A10102 V211087 10/29/21 999021 STARK COUNTY ESC BENEFIT 0010000 DED: 3012 DENTAL 0.00 959.20 A10102 V211087 10/29/21 999021 STARK COUNTY ESC BENEFIT 0010000 DED: 3012 DENTAL 0.00 959.20 A10102 V211087 10/29/21 999021 STARK COUNTY ESC BENEFIT 0010000 DED: 3012 DENTAL 0.00 972.80 A10102 V211087 10/29/21 999021 STARK COUNTY ESC BENEFIT 0010000 DED: 3012 DENTAL 0.00 119.90 A10102 V211087 10/29/21 999021 STARK COUNTY ESC BENEFIT 0010000 DED: 3020 DENTAL 0.00 119.90 A10102 V211087 10/29/21 999021 STARK COUNTY ESC BENEFIT 0010000 DED: 3021 DENTAL 0.00 119.90 A10102 V211087 10/29/21 999021 STARK COUNTY ESC BENEFIT 0010000 DED: 3021 DENTAL 0.00 119.90 A10102 V211087 10/29/21 999021 STARK COUNTY ESC BENEFIT 0010000 DED: 3013 DENTAL 0.00 119.90 A10102 V211087 10/29/21 999021 STARK COUNTY ESC BENEFIT 0010000 DED: 3013 DENTAL 0.00 119.90 A10102 V211087 10/29/21 999021 STARK COUNTY ESC BENEFIT 0010000 DED: 3013 DENTAL 0.00 119.90 A10102 V211087 10/29/21 999021 STARK COUNTY ESC BENEFIT 0010000 DED: 3013 DENTAL 0.00 152.82 A10102 V211087 10/29/21 999021 STARK COUNTY ESC BENEFIT 0010000 DED: 3013 DENTAL 0.00 152.82 A10102 V211087 10/29/21 999021 STARK COUNTY ESC BENEFIT 0010000 DED: 3014 VISION 0.00 152.82 A10102 V211087 10/29/21 999021 STARK COUNTY ESC BENEFIT 0010000 DED: 3014 VISION 0.00 132.73 A10102 V211087 10/29/21 999021 STARK COUNTY ESC BENEFIT 0010000 DED: 3014 VISION 0.00 132.73 A10102 V211087 10/29/21 999021 STARK COUNTY ESC BENEFIT 0010000 DED: 3014 DENTAL 0.00 233.80 A10102 V211087 10/29/21 999021 STARK COUNTY ESC BENEFIT 0010000 DED: 3014 VISION 0.00 132.73 A10102 V211087 10/29/21 999021 STARK COUNTY ESC BENEFIT 0010000 DED: 3014 VISION 0.00 233.80 A10102 V211087 10/29/21 999021 STARK COUNTY ESC BENEFIT 0010000 DED: 3014 VISION 0.00 233.80 A10102 V211087 10/29/21 999021 STARK COUNTY ESC BENEFIT 0010000 DED: 3014 VISION 0.00 429.64 A10102 V211087 10/29/21 999021 STARK COUNTY ESC BENEFIT 0010000 DED: 3014 VISION 0.00 322.40	Δ10102	V211007	10/29/21 999021	STARK COUNTY ESC BENEFIT	0010000	DED:2013 MED/RX	0.00	1 043 59
A10102 V211087 10/29/21 999021 STARK COUNTY ESC BENEFIT 0010000 DED: 4002 LIFE CL 0.00 943.75 A10102 V211087 10/29/21 999021 STARK COUNTY ESC BENEFIT 0010000 DED: 3012 DENTAL 0.00 952.80 A10102 V211087 10/29/21 999021 STARK COUNTY ESC BENEFIT 0010000 DED: 3022 DENTAL 0.00 119.90 A10102 V211087 10/29/21 999021 STARK COUNTY ESC BENEFIT 0010000 DED: 3020 DENTAL 0.00 119.90 A10102 V211087 10/29/21 999021 STARK COUNTY ESC BENEFIT 0010000 DED: 3020 DENTAL 0.00 119.90 A10102 V211087 10/29/21 999021 STARK COUNTY ESC BENEFIT 0010000 DED: 3020 DENTAL 0.00 119.90 A10102 V211087 10/29/21 999021 STARK COUNTY ESC BENEFIT 0010000 DED: 3021 DENTAL 0.00 119.90 A10102 V211087 10/29/21 999021 STARK COUNTY ESC BENEFIT 0010000 DED: 3021 DENTAL 0.00 119.90 A10102 V211087 10/29/21 999021 STARK COUNTY ESC BENEFIT 0010000 DED: 3021 DENTAL 0.00 119.90 A10102 V211087 10/29/21 999021 STARK COUNTY ESC BENEFIT 0010000 DED: 3021 DENTAL 0.00 119.90 A10102 V211087 10/29/21 999021 STARK COUNTY ESC BENEFIT 0010000 DED: 3412 VISION 0.00 152.82 A10102 V211087 10/29/21 999021 STARK COUNTY ESC BENEFIT 0010000 DED: 3412 VISION 0.00 157.03 A10102 V211087 10/29/21 999021 STARK COUNTY ESC BENEFIT 0010000 DED: 3614 VISION 0.00 152.73 A10102 V211087 10/29/21 999021 STARK COUNTY ESC BENEFIT 0010000 DED: 3616 VISION 0.00 193.29 A10102 V211087 10/29/21 999021 STARK COUNTY ESC BENEFIT 0010000 DED: 3016 DENTAL 0.00 233.80 A10102 V211087 10/29/21 999021 STARK COUNTY ESC BENEFIT 0010000 DED: 3019 DENTAL 0.00 233.80 A10102 V211087 10/29/21 999021 STARK COUNTY ESC BENEFIT 0010000 DED: 3019 DENTAL 0.00 243.20 A10102 V211087 10/29/21 999021 STARK COUNTY ESC BENEFIT 0010000 DED: 3019 DENTAL 0.00 243.60 A10102 V211087 10/29/21 999021 STARK COUNTY ESC BENEFIT 0010000 DED: 3019 DENTAL 0.00 243.60 A10102 V211087 10/29/21 999021 STARK COUNTY ESC BENEFIT 0010000 DED: 3019 DENTAL 0.00 323.60 A10102 V211087 10/29/21 999021 STARK COUNTY ESC BENEFIT 0010000 DED: 3019 DENTAL 0.00 323.40 A10102 V211087 10/29/21 999021 STARK COUNTY ESC BENEFIT 0010000 DED: 3019 DENTAL 0.00 323.40		v211087	10/29/21 999021	STARK COUNTY ESC BENEFIT	0010000	DED: 3214 DENTAL	0.00	729.60
A10102 V211087 10/29/21 999021 STARK COUNTY ESC BENEFIT 0010000 DED:3012 DENTAL 0.00 972.80 A10102 V211087 10/29/21 999021 STARK COUNTY ESC BENEFIT 0010000 DED:3022 DENTAL 0.00 119.90 A10102 V211087 10/29/21 999021 STARK COUNTY ESC BENEFIT 0010000 DED:3020 DENTAL 0.00 119.90 A10102 V211087 10/29/21 999021 STARK COUNTY ESC BENEFIT 0010000 DED:3020 DENTAL 0.00 119.90 A10102 V211087 10/29/21 999021 STARK COUNTY ESC BENEFIT 0010000 DED:3021 DENTAL 0.00 119.90 A10102 V211087 10/29/21 999021 STARK COUNTY ESC BENEFIT 0010000 DED:3021 DENTAL 0.00 119.90 A10102 V211087 10/29/21 999021 STARK COUNTY ESC BENEFIT 0010000 DED:3013 DENTAL 0.00 119.90 A10102 V211087 10/29/21 999021 STARK COUNTY ESC BENEFIT 0010000 DED:3013 DENTAL 0.00 152.82 A10102 V211087 10/29/21 999021 STARK COUNTY ESC BENEFIT 0010000 DED:3013 DENTAL 0.00 157.03 A10102 V211087 10/29/21 999021 STARK COUNTY ESC BENEFIT 0010000 DED:30140 V211087 10/29/21 999021 STARK COUNTY ESC BENEFIT 0010000 DED:30140 V211087 10/29/21 999021 STARK COUNTY ESC BENEFIT 0010000 DED:3016 DENTAL 0.00 157.03 A10102 V211087 10/29/21 999021 STARK COUNTY ESC BENEFIT 0010000 DED:3016 DENTAL 0.00 97.28 A10102 V211087 10/29/21 999021 STARK COUNTY ESC BENEFIT 0010000 DED:3016 DENTAL 0.00 97.28 A10102 V211087 10/29/21 999021 STARK COUNTY ESC BENEFIT 0010000 DED:3016 DENTAL 0.00 239.80 A10102 V211087 10/29/21 999021 STARK COUNTY ESC BENEFIT 0010000 DED:3019 DENTAL 0.00 239.80 A10102 V211087 10/29/21 999021 STARK COUNTY ESC BENEFIT 0010000 DED:3022 DENTAL 0.00 243.20 A10102 V211087 10/29/21 999021 STARK COUNTY ESC BENEFIT 0010000 DED:3019 DENTAL 0.00 328.60 A10102 V211087 10/29/21 999021 STARK COUNTY ESC BENEFIT 0010000 DED:3019 DENTAL 0.00 429.64 A10102 V211087 10/29/21 999021 STARK COUNTY ESC BENEFIT 0010000 DED:3019 DENTAL 0.00 429.64 A10102 V211087 10/29/21 999021 STARK COUNTY ESC BENEFIT 0010000 DED:3019 DENTAL 0.00 352.40 A10102 V211087 10/29/21 999021 STARK COUNTY ESC BENEFIT 0010000 DED:3019 DENTAL 0.00 352.40 A10102 V211087 10/29/21 999021 STARK COUNTY ESC BENEFIT 0010000 DED:3010 D			10/29/21 999021	STARK COUNTY ESC BENEFIT	0010000	DED: 4002 LIFE CL	0.00	943.75
A10102 V211087 10/29/21 999021 STARK COUNTY ESC BENEFIT 0010000 DED:3022 DENTAL 0.00 119.90 A10102 V211087 10/29/21 999021 STARK COUNTY ESC BENEFIT 0010000 DED:3020 DENTAL 0.00 119.90 A10102 V211087 10/29/21 999021 STARK COUNTY ESC BENEFIT 0010000 DED:3021 DENTAL 0.00 119.90 A10102 V211087 10/29/21 999021 STARK COUNTY ESC BENEFIT 0010000 DED:3021 DENTAL 0.00 119.90 A10102 V211087 10/29/21 999021 STARK COUNTY ESC BENEFIT 0010000 DED:3021 DENTAL 0.00 119.90 A10102 V211087 10/29/21 999021 STARK COUNTY ESC BENEFIT 0010000 DED:3021 DENTAL 0.00 119.90 A10102 V211087 10/29/21 999021 STARK COUNTY ESC BENEFIT 0010000 DED:3013 DENTAL 0.00 119.90 A10102 V211087 10/29/21 999021 STARK COUNTY ESC BENEFIT 0010000 DED:3013 DENTAL 0.00 155.82 A10102 V211087 10/29/21 999021 STARK COUNTY ESC BENEFIT 0010000 DED:3412 VISION 0.00 157.03 A10102 V211087 10/29/21 999021 STARK COUNTY ESC BENEFIT 0010000 DED:3614 VISION 0.00 132.73 A10102 V211087 10/29/21 999021 STARK COUNTY ESC BENEFIT 0010000 DED:3016 DENTAL 0.00 97.28 A10102 V211087 10/29/21 999021 STARK COUNTY ESC BENEFIT 0010000 DED:3016 DENTAL 0.00 193.99 A10102 V211087 10/29/21 999021 STARK COUNTY ESC BENEFIT 0010000 DED:3016 DENTAL 0.00 193.99 A10102 V211087 10/29/21 999021 STARK COUNTY ESC BENEFIT 0010000 DED:3016 DENTAL 0.00 239.80 A10102 V211087 10/29/21 999021 STARK COUNTY ESC BENEFIT 0010000 DED:3019 DENTAL 0.00 239.80 A10102 V211087 10/29/21 999021 STARK COUNTY ESC BENEFIT 0010000 DED:3019 DENTAL 0.00 243.20 A10102 V211087 10/29/21 999021 STARK COUNTY ESC BENEFIT 0010000 DED:3019 DENTAL 0.00 429.64 A10102 V211087 10/29/21 999021 STARK COUNTY ESC BENEFIT 0010000 DED:3019 DENTAL 0.00 429.64 A10102 V211087 10/29/21 999021 STARK COUNTY ESC BENEFIT 0010000 DED:3019 DENTAL 0.00 328.60 A10102 V211087 10/29/21 999021 STARK COUNTY ESC BENEFIT 0010000 DED:3019 DED:3019 DENTAL 0.00 328.60 A10102 V211087 10/29/21 999021 STARK COUNTY ESC BENEFIT 0010000 DED:3019 V21000 DED:3019 V21000 A10109 A101		v211087	10/29/21 999021	STARK COUNTY ESC BENEFIT	0010000	DED:3012 DENTAL	0.00	959.20
A10102 V211087 10/29/21 999021 STARK COUNTY ESC BENEFIT 0010000 DED:3020 DENTAL 0.00 119.90 A10102 V211087 10/29/21 999021 STARK COUNTY ESC BENEFIT 0010000 DED:3021 DENTAL 0.00 119.90 A10102 V211087 10/29/21 999021 STARK COUNTY ESC BENEFIT 0010000 DED:3021 DENTAL 0.00 119.90 A10102 V211087 10/29/21 999021 STARK COUNTY ESC BENEFIT 0010000 DED:3013 DENTAL 0.00 119.90 A10102 V211087 10/29/21 999021 STARK COUNTY ESC BENEFIT 0010000 DED:3013 DENTAL 0.00 119.90 A10102 V211087 10/29/21 999021 STARK COUNTY ESC BENEFIT 0010000 DED:3412 VISION 0.00 152.82 A10102 V211087 10/29/21 999021 STARK COUNTY ESC BENEFIT 0010000 DED:4101 LIFE ADDTL 0.00 157.03 A10102 V211087 10/29/21 999021 STARK COUNTY ESC BENEFIT 0010000 DED:3016 DENTAL 0.00 97.28 A10102 V211087 10/29/21 999021 STARK COUNTY ESC BENEFIT 0010000 DED:3016 DENTAL 0.00 97.28 A10102 V211087 10/29/21 999021 STARK COUNTY ESC BENEFIT 0010000 DED:3016 DENTAL 0.00 97.28 A10102 V211087 10/29/21 999021 STARK COUNTY ESC BENEFIT 0010000 DED:3016 DENTAL 0.00 97.28 A10102 V211087 10/29/21 999021 STARK COUNTY ESC BENEFIT 0010000 DED:3016 DENTAL 0.00 239.80 A10102 V211087 10/29/21 999021 STARK COUNTY ESC BENEFIT 0010000 DED:3019 DENTAL 0.00 239.80 A10102 V211087 10/29/21 999021 STARK COUNTY ESC BENEFIT 0010000 DED:3019 DENTAL 0.00 239.80 A10102 V211087 10/29/21 999021 STARK COUNTY ESC BENEFIT 0010000 DED:3019 DENTAL 0.00 423.20 A10102 V211087 10/29/21 999021 STARK COUNTY ESC BENEFIT 0010000 DED:3019 DENTAL 0.00 423.20 A10102 V211087 10/29/21 999021 STARK COUNTY ESC BENEFIT 0010000 DED:3018 VISION 0.00 429.64 A10102 V211087 10/29/21 999021 STARK COUNTY ESC BENEFIT 0010000 DED:3018 VISION 0.00 429.64 A10102 V211087 10/29/21 999021 STARK COUNTY ESC BENEFIT 0010000 DED:4004 LIFE ADDTL 0.00 328.60 A10102 V211087 10/29/21 999021 STARK COUNTY ESC BENEFIT 0010000 DED:4004 LIFE ADDTL 0.00 328.60 A10102 V211087 10/29/21 999021 STARK COUNTY ESC BENEFIT 0010000 DED:4004 LIFE ADDTL 0.00 42.91 A10102 V211087 10/29/21 999021 STARK COUNTY ESC BENEFIT 0010000 DED:3024 DEDTAL 0.00 42.91 A10102 V2110	A10102	V211087	10/29/21 999021	STARK COUNTY ESC BENEFIT	0010000	DED:3022 DENTAL	0.00	972.80
A10102 V211087 10/29/21 999021 STARK COUNTY ESC BENEFIT 0010000 DED:3020 DENTAL 0.00 119.90 A10102 V211087 10/29/21 999021 STARK COUNTY ESC BENEFIT 0010000 DED:3021 DENTAL 0.00 119.90 A10102 V211087 10/29/21 999021 STARK COUNTY ESC BENEFIT 0010000 DED:3013 DENTAL 0.00 119.90 A10102 V211087 10/29/21 999021 STARK COUNTY ESC BENEFIT 0010000 DED:3412 VISION 0.00 152.82 A10102 V211087 10/29/21 999021 STARK COUNTY ESC BENEFIT 0010000 DED:3412 VISION 0.00 157.03 A10102 V211087 10/29/21 999021 STARK COUNTY ESC BENEFIT 0010000 DED:3412 VISION 0.00 132.73 A10102 V211087 10/29/21 999021 STARK COUNTY ESC BENEFIT 0010000 DED:3614 VISION 0.00 97.28 A10102 V211087 10/29/21 999021 STARK COUNTY ESC BENEFIT 0010000 DED:3016 DENTAL 0.00 97.28 A10102 V211087 10/29/21 999021 STARK COUNTY ESC BENEFIT 0010000 DED:3016 DENTAL 0.00 193.99 A10102 V211087 10/29/21 999021 STARK COUNTY ESC BENEFIT 0010000 DED:3019 DENTAL 0.00 239.80 A10102 V211087 10/29/21 999021 STARK COUNTY ESC BENEFIT 0010000 DED:3019 DENTAL 0.00 239.80 A10102 V211087 10/29/21 999021 STARK COUNTY ESC BENEFIT 0010000 DED:3019 DENTAL 0.00 239.80 A10102 V211087 10/29/21 999021 STARK COUNTY ESC BENEFIT 0010000 DED:3019 DENTAL 0.00 239.80 A10102 V211087 10/29/21 999021 STARK COUNTY ESC BENEFIT 0010000 DED:3019 DENTAL 0.00 429.64 A10102 V211087 10/29/21 999021 STARK COUNTY ESC BENEFIT 0010000 DED:3018 VISION 0.00 429.64 A10102 V211087 10/29/21 999021 STARK COUNTY ESC BENEFIT 0010000 DED:3018 VISION 0.00 352.40 A10102 V211087 10/29/21 999021 STARK COUNTY ESC BENEFIT 0010000 DED:3019 VISION 0.00 352.40 A10102 V211087 10/29/21 999021 STARK COUNTY ESC BENEFIT 0010000 DED:3019 VISION 0.00 328.60 A10102 V211087 10/29/21 999021 STARK COUNTY ESC BENEFIT 0010000 DED:3019 VISION 0.00 62.50 A10102 V211087 10/29/21 999021 STARK COUNTY ESC BENEFIT 0010000 DED:3019 VISION 0.00 62.50 A10102 V211087 10/29/21 999021 STARK COUNTY ESC BENEFIT 0010000 DED:3010 LIFE ADDTL 0.00 42.91 A10102 V211087 10/29/21 999021 STARK COUNTY ESC BENEFIT 0010000 DED:3010 LIFE ADDTL 0.00 42.91 A10102 V211087 10/29	A10102	V211087	10/29/21 999021	STARK COUNTY ESC BENEFIT	0010000	DED:3212 DENTAL	0.00	119.90
A10102 V211087 10/29/21 999021 STARK COUNTY ESC BENEFIT 0010000 DED:3013 DENTAL 0.00 119.90 A10102 V211087 10/29/21 999021 STARK COUNTY ESC BENEFIT 0010000 DED:3013 DENTAL 0.00 152.82 A10102 V211087 10/29/21 999021 STARK COUNTY ESC BENEFIT 0010000 DED:3013 DENTAL 0.00 152.82 A10102 V211087 10/29/21 999021 STARK COUNTY ESC BENEFIT 0010000 DED:3013 DENTAL 0.00 157.03 A10102 V211087 10/29/21 999021 STARK COUNTY ESC BENEFIT 0010000 DED:3014 VISION 0.00 157.03 A10102 V211087 10/29/21 999021 STARK COUNTY ESC BENEFIT 0010000 DED:3016 DENTAL 0.00 97.28 A10102 V211087 10/29/21 999021 STARK COUNTY ESC BENEFIT 0010000 DED:3016 DENTAL 0.00 97.28 A10102 V211087 10/29/21 999021 STARK COUNTY ESC BENEFIT 0010000 DED:3016 DENTAL 0.00 193.99 A10102 V211087 10/29/21 999021 STARK COUNTY ESC BENEFIT 0010000 DED:3019 DENTAL 0.00 239.80 A10102 V211087 10/29/21 999021 STARK COUNTY ESC BENEFIT 0010000 DED:3019 DENTAL 0.00 243.20 A10102 V211087 10/29/21 999021 STARK COUNTY ESC BENEFIT 0010000 DED:3022 DENTAL 0.00 243.20 A10102 V211087 10/29/21 999021 STARK COUNTY ESC BENEFIT 0010000 DED:3022 DENTAL 0.00 429.64 A10102 V211087 10/29/21 999021 STARK COUNTY ESC BENEFIT 0010000 DED:3018 VISION 0.00 429.64 A10102 V211087 10/29/21 999021 STARK COUNTY ESC BENEFIT 0010000 DED:3018 VISION 0.00 352.40 A10102 V211087 10/29/21 999021 STARK COUNTY ESC BENEFIT 0010000 DED:4004 LIFE INS 0.00 352.40 A10102 V211087 10/29/21 999021 STARK COUNTY ESC BENEFIT 0010000 DED:4004 LIFE ADDTL 0.00 328.60 A10102 V211087 10/29/21 999021 STARK COUNTY ESC BENEFIT 0010000 DED:4003 LIFE EXEM 0.00 62.50 A10102 V211087 10/29/21 999021 STARK COUNTY ESC BENEFIT 0010000 DED:4003 LIFE EXEM 0.00 42.91 A10102 V211087 10/29/21 999021 STARK COUNTY ESC BENEFIT 0010000 DED:3024 DED:4003 LIFE EXEM 0.00 42.91 A10102 V211087 10/29/21 999021 STARK COUNTY ESC BENEFIT 0010000 DED:3024 DED:4003 LIFE EXEM 0.00 42.91 A10102 V211087 10/29/21 999021 STARK COUNTY ESC BENEFIT 0010000 DED:3024 DED:3024 DENTAL 0.00 42.91 A10102 V211087 10/29/21 999021 STARK COUNTY ESC BENEFIT 0010000 DED:3024 DEN	A10102	V211087	10/29/21 999021	STARK COUNTY ESC BENEFIT	0010000	DED:3020 DENTAL	0.00	119.90
A10102 V211087 10/29/21 999021 STARK COUNTY ESC BENEFIT 0010000 DED: 3013 DENTAL 0.00 119.90 A10102 V211087 10/29/21 999021 STARK COUNTY ESC BENEFIT 0010000 DED: 4101 LIFE ADDTL 0.00 157.03 A10102 V211087 10/29/21 999021 STARK COUNTY ESC BENEFIT 0010000 DED: 4101 LIFE ADDTL 0.00 132.73 A10102 V211087 10/29/21 999021 STARK COUNTY ESC BENEFIT 0010000 DED: 3016 DENTAL 0.00 97.28 A10102 V211087 10/29/21 999021 STARK COUNTY ESC BENEFIT 0010000 DED: 3016 DENTAL 0.00 97.28 A10102 V211087 10/29/21 999021 STARK COUNTY ESC BENEFIT 0010000 DED: 3016 DENTAL 0.00 193.99 A10102 V211087 10/29/21 999021 STARK COUNTY ESC BENEFIT 0010000 DED: 3019 DENTAL 0.00 239.80 A10102 V211087 10/29/21 999021 STARK COUNTY ESC BENEFIT 0010000 DED: 3019 DENTAL 0.00 243.20 A10102 V211087 10/29/21 999021 STARK COUNTY ESC BENEFIT 0010000 DED: 3019 DENTAL 0.00 243.20 A10102 V211087 10/29/21 999021 STARK COUNTY ESC BENEFIT 0010000 DED: 3019 DENTAL 0.00 429.64 A10102 V211087 10/29/21 999021 STARK COUNTY ESC BENEFIT 0010000 DED: 3019 DENTAL 0.00 429.64 A10102 V211087 10/29/21 999021 STARK COUNTY ESC BENEFIT 0010000 DED: 3019 DENTAL 0.00 429.64 A10102 V211087 10/29/21 999021 STARK COUNTY ESC BENEFIT 0010000 DED: 3019	A10102		10/29/21 999021	STARK COUNTY ESC BENEFIT	0010000	DED:3021 DENTAL	0.00	119.90
A10102 V211087 10/29/21 999021 STARK COUNTY ESC BENEFIT 0010000 DED:3412 VISION 0.00 152.82 A10102 V211087 10/29/21 999021 STARK COUNTY ESC BENEFIT 0010000 DED:3614 VISION 0.00 132.73 A10102 V211087 10/29/21 999021 STARK COUNTY ESC BENEFIT 0010000 DED:3016 DENTAL 0.00 97.28 A10102 V211087 10/29/21 999021 STARK COUNTY ESC BENEFIT 0010000 DED:3016 DENTAL 0.00 193.99 A10102 V211087 10/29/21 999021 STARK COUNTY ESC BENEFIT 0010000 DED:3019 DENTAL 0.00 239.80 A10102 V211087 10/29/21 999021 STARK COUNTY ESC BENEFIT 0010000 DED:3019 DENTAL 0.00 243.20 A10102 V211087 10/29/21 999021 STARK COUNTY ESC BENEFIT 0010000 DED:3222 DENTAL 0.00 243.20 A10102 V211087 10/29/21 999021 STARK COUNTY ESC BENEFIT 0010000 DED:3222 DENTAL 0.00 243.20 A10102 V211087 10/29/21 999021 STARK COUNTY ESC BENEFIT 0010000 DED:3222 DENTAL 0.00 429.64 A10102 V211087 10/29/21 999021 STARK COUNTY ESC BENEFIT 0010000 DED:3618 VISION 0.00 432.99 A10102 V211087 10/29/21 999021 STARK COUNTY ESC BENEFIT 0010000 DED:3618 VISION 0.00 352.40 A10102 V211087 10/29/21 999021 STARK COUNTY ESC BENEFIT 0010000 DED:4004 LIFE INS 0.00 352.40 A10102 V211087 10/29/21 999021 STARK COUNTY ESC BENEFIT 0010000 DED:4004 LIFE ADDTL 0.00 328.60 A10102 V211087 10/29/21 999021 STARK COUNTY ESC BENEFIT 0010000 DED:4004 LIFE ADDTL 0.00 328.60 A10102 V211087 10/29/21 999021 STARK COUNTY ESC BENEFIT 0010000 DED:4003 LIFE EXEM 0.00 62.50 A10102 V211087 10/29/21 999021 STARK COUNTY ESC BENEFIT 0010000 DED:4102 LIFE ADDTL 0.00 42.91 A10102 V211087 10/29/21 999021 STARK COUNTY ESC BENEFIT 0010000 DED:4102 LIFE ADDTL 0.00 42.91 A10102 V211087 10/29/21 999021 STARK COUNTY ESC BENEFIT 0010000 DED:4102 LIFE ADDTL 0.00 42.91 A10102 V211087 10/29/21 999021 STARK COUNTY ESC BENEFIT 0010000 DED:4102 LIFE ADDTL 0.00 42.91 A10102 V211087 10/29/21 999021 STARK COUNTY ESC BENEFIT 0010000 DED:4102 LIFE ADDTL 0.00 42.91 A10102 V211087 10/29/21 999021 STARK COUNTY ESC BENEFIT 0010000 DED:3024 DENTAL 0.00 48.64 A10102 V211087 10/29/21 999021 STARK COUNTY ESC BENEFIT 0010000 DED:3416 VISION 0.00 20.4			10/29/21 999021	STARK COUNTY ESC BENEFIT	0010000	DED:3013 DENTAL	0.00	119.90
A10102 V211087 10/29/21 999021 STARK COUNTY ESC BENEFIT 0010000 DED:4101 LIFE ADDTL 0.00 157.03 A10102 V211087 10/29/21 999021 STARK COUNTY ESC BENEFIT 0010000 DED:3614 VISION 0.00 132.73 A10102 V211087 10/29/21 999021 STARK COUNTY ESC BENEFIT 0010000 DED:3016 DENTAL 0.00 97.28 A10102 V211087 10/29/21 999021 STARK COUNTY ESC BENEFIT 0010000 DED:3016 DENTAL 0.00 193.99 A10102 V211087 10/29/21 999021 STARK COUNTY ESC BENEFIT 0010000 DED:3019 DENTAL 0.00 239.80 A10102 V211087 10/29/21 999021 STARK COUNTY ESC BENEFIT 0010000 DED:3019 DENTAL 0.00 243.20 A10102 V211087 10/29/21 999021 STARK COUNTY ESC BENEFIT 0010000 DED:3019 DENTAL 0.00 429.64 A10102 V211087 10/29/21 999021 STARK COUNTY ESC BENEFIT 0010000 DED:3019 DENTAL 0.00 429.64 A10102 V211087 10/29/21 999021 STARK COUNTY ESC BENEFIT 0010000 DED:3019 DENTAL 0.00 432.99 A10102 V211087 10/29/21 999021 STARK COUNTY ESC BENEFIT 0010000 DED:3019 DENTAL 0.00 352.40 A10102 V211087 10/29/21 999021 STARK COUNTY ESC BENEFIT 0010000 DED:3018 VISION 0.00 352.40 A10102 V211087 10/29/21 999021 STARK COUNTY ESC BENEFIT 0010000 DED:4004 LIFE ADDTL 0.00 328.60 A10102 V211087 10/29/21 999021 STARK COUNTY ESC BENEFIT 0010000 DED:4100 LIFE ADDTL 0.00 62.50 A10102 V211087 10/29/21 999021 STARK COUNTY ESC BENEFIT 0010000 DED:4004 LIFE ADDTL 0.00 62.50 A10102 V211087 10/29/21 999021 STARK COUNTY ESC BENEFIT 0010000 DED:4103 LIFE EXEM 0.00 62.50 A10102 V211087 10/29/21 999021 STARK COUNTY ESC BENEFIT 0010000 DED:4103 LIFE ADDTL 0.00 42.91 A10102 V211087 10/29/21 999021 STARK COUNTY ESC BENEFIT 0010000 DED:4103 LIFE ADDTL 0.00 51.05 A10102 V211087 10/29/21 999021 STARK COUNTY ESC BENEFIT 0010000 DED:4103 LIFE ADDTL 0.00 51.05 A10102 V211087 10/29/21 999021 STARK COUNTY ESC BENEFIT 0010000 DED:4103 LIFE ADDTL 0.00 51.05 A10102 V211087 10/29/21 999021 STARK COUNTY ESC BENEFIT 0010000 DED:4103 LIFE ADDTL 0.00 51.05 A10102 V211087 10/29/21 999021 STARK COUNTY ESC BENEFIT 0010000 DED:3024 DENTAL 0.00 48.64 A10102 V211087 10/29/21 999021 STARK COUNTY ESC BENEFIT 0010000 DED:30416 VISION 0.00	A10102	V211087	10/29/21 999021	STARK COUNTY ESC BENEFIT	0010000	DED:3412 VISION	0.00	152.82
A10102 V211087 10/29/21 999021 STARK COUNTY ESC BENEFIT 0010000 DED:3016 DENTAL 0.00 97.28 A10102 V211087 10/29/21 999021 STARK COUNTY ESC BENEFIT 0010000 DED:3016 DENTAL 0.00 193.99 A10102 V211087 10/29/21 999021 STARK COUNTY ESC BENEFIT 0010000 DED:3019 DENTAL 0.00 239.80 A10102 V211087 10/29/21 999021 STARK COUNTY ESC BENEFIT 0010000 DED:3019 DENTAL 0.00 239.80 A10102 V211087 10/29/21 999021 STARK COUNTY ESC BENEFIT 0010000 DED:3022 DENTAL 0.00 243.20 A10102 V211087 10/29/21 999021 STARK COUNTY ESC BENEFIT 0010000 DED:3022 DENTAL 0.00 429.64 A10102 V211087 10/29/21 999021 STARK COUNTY ESC BENEFIT 0010000 DED:3024 MED/RX 0.00 432.99 A10102 V211087 10/29/21 999021 STARK COUNTY ESC BENEFIT 0010000 DED:4004 LIFE INS 0.00 352.40 A10102 V211087 10/29/21 999021 STARK COUNTY ESC BENEFIT 0010000 DED:4004 LIFE INS 0.00 328.60 A10102 V211087 10/29/21 999021 STARK COUNTY ESC BENEFIT 0010000 DED:4100 LIFE ADDTL 0.00 328.60 A10102 V211087 10/29/21 999021 STARK COUNTY ESC BENEFIT 0010000 DED:3419 VISION 0.00 76.41 A10102 V211087 10/29/21 999021 STARK COUNTY ESC BENEFIT 0010000 DED:4003 LIFE EXEM 0.00 62.50 A10102 V211087 10/29/21 999021 STARK COUNTY ESC BENEFIT 0010000 DED:4102 LIFE ADDTL 0.00 42.91 A10102 V211087 10/29/21 999021 STARK COUNTY ESC BENEFIT 0010000 DED:4103 LIFE EXEM 0.00 42.91 A10102 V211087 10/29/21 999021 STARK COUNTY ESC BENEFIT 0010000 DED:4103 LIFE EXEM 0.00 42.91 A10102 V211087 10/29/21 999021 STARK COUNTY ESC BENEFIT 0010000 DED:4103 LIFE ADDTL 0.00 42.91 A10102 V211087 10/29/21 999021 STARK COUNTY ESC BENEFIT 0010000 DED:4103 LIFE ADDTL 0.00 42.91 A10102 V211087 10/29/21 999021 STARK COUNTY ESC BENEFIT 0010000 DED:3024 DENTAL 0.00 48.64 A10102 V211087 10/29/21 999021 STARK COUNTY ESC BENEFIT 0010000 DED:3024 DENTAL 0.00 48.64 A10102 V211087 10/29/21 999021 STARK COUNTY ESC BENEFIT 0010000 DED:3416 VISION 0.00 48.64 A10102 V211087 10/29/21 999021 STARK COUNTY ESC BENEFIT 0010000 DED:3416 VISION 0.00 40.00 40.04 A10102 V211087 10/29/21 999021 STARK COUNTY ESC BENEFIT 0010000 DED:3416 VISION 0.00 40.42	A10102		10/29/21 999021	STARK COUNTY ESC BENEFIT	0010000	DED:4101 LIFE ADDTL	0.00	157.03
A10102 V211087 10/29/21 999021 STARK COUNTY ESC BENEFIT 0010000 DED:3016 DENTAL 0.00 193.99 A10102 V211087 10/29/21 999021 STARK COUNTY ESC BENEFIT 0010000 DED:3422 VISION 0.00 193.99 A10102 V211087 10/29/21 999021 STARK COUNTY ESC BENEFIT 0010000 DED:3019 DENTAL 0.00 239.80 A10102 V211087 10/29/21 999021 STARK COUNTY ESC BENEFIT 0010000 DED:3222 DENTAL 0.00 243.20 A10102 V211087 10/29/21 999021 STARK COUNTY ESC BENEFIT 0010000 DED:3222 DENTAL 0.00 429.64 A10102 V211087 10/29/21 999021 STARK COUNTY ESC BENEFIT 0010000 DED:3618 VISION 0.00 432.99 A10102 V211087 10/29/21 999021 STARK COUNTY ESC BENEFIT 0010000 DED:4004 LIFE INS 0.00 352.40 A10102 V211087 10/29/21 999021 STARK COUNTY ESC BENEFIT 0010000 DED:44004 LIFE ADDTL 0.00 328.60 A10102 V211087 10/29/21 999021 STARK COUNTY ESC BENEFIT 0010000 DED:3419 VISION 0.00 76.41 A10102 V211087 10/29/21 999021 STARK COUNTY ESC BENEFIT 0010000 DED:4004 LIFE ADDTL 0.00 76.41 A10102 V211087 10/29/21 999021 STARK COUNTY ESC BENEFIT 0010000 DED:4003 LIFE EXEM 0.00 62.50 A10102 V211087 10/29/21 999021 STARK COUNTY ESC BENEFIT 0010000 DED:4102 LIFE ADDTL 0.00 42.91 A10102 V211087 10/29/21 999021 STARK COUNTY ESC BENEFIT 0010000 DED:4103 LIFE ADDTL 0.00 23.40 A10102 V211087 10/29/21 999021 STARK COUNTY ESC BENEFIT 0010000 DED:4103 LIFE ADDTL 0.00 23.40 A10102 V211087 10/29/21 999021 STARK COUNTY ESC BENEFIT 0010000 DED:3622 VISION 0.00 51.05 A10102 V211087 10/29/21 999021 STARK COUNTY ESC BENEFIT 0010000 DED:3416 VISION 0.00 48.64 A10102 V211087 10/29/21 999021 STARK COUNTY ESC BENEFIT 0010000 DED:3416 VISION 0.00 20.42	A10102	v211087	10/29/21 999021	STARK COUNTY ESC BENEFIT	0010000	DED:3614 VISION	0.00	132.73
A10102 V211087 10/29/21 999021 STARK COUNTY ESC BENEFIT 0010000 DED:3412 VISION 0.00 239.80 A10102 V211087 10/29/21 999021 STARK COUNTY ESC BENEFIT 0010000 DED:3019 DENTAL 0.00 243.20 A10102 V211087 10/29/21 999021 STARK COUNTY ESC BENEFIT 0010000 DED:3222 DENTAL 0.00 243.20 A10102 V211087 10/29/21 999021 STARK COUNTY ESC BENEFIT 0010000 DED:2024 MED/RX 0.00 429.64 A10102 V211087 10/29/21 999021 STARK COUNTY ESC BENEFIT 0010000 DED:3618 VISION 0.00 432.99 A10102 V211087 10/29/21 999021 STARK COUNTY ESC BENEFIT 0010000 DED:4004 LIFE INS 0.00 352.40 A10102 V211087 10/29/21 999021 STARK COUNTY ESC BENEFIT 0010000 DED:4100 LIFE ADDTL 0.00 328.60 A10102 V211087 10/29/21 999021 STARK COUNTY ESC BENEFIT 0010000 DED:3419 VISION 0.00 76.41 A10102 V211087 10/29/21 999021 STARK COUNTY ESC BENEFIT 0010000 DED:4003 LIFE EXEM 0.00 62.50 A10102 V211087 10/29/21 999021 STARK COUNTY ESC BENEFIT 0010000 DED:4102 LIFE ADTL 0.00 42.91 A10102 V211087 10/29/21 999021 STARK COUNTY ESC BENEFIT 0010000 DED:4102 LIFE ADTL 0.00 42.91 A10102 V211087 10/29/21 999021 STARK COUNTY ESC BENEFIT 0010000 DED:4103 LIFE ADDTL 0.00 23.40 A10102 V211087 10/29/21 999021 STARK COUNTY ESC BENEFIT 0010000 DED:4103 LIFE ADDTL 0.00 33.40 A10102 V211087 10/29/21 999021 STARK COUNTY ESC BENEFIT 0010000 DED:3622 VISION 0.00 51.05 A10102 V211087 10/29/21 999021 STARK COUNTY ESC BENEFIT 0010000 DED:3622 VISION 0.00 48.64 A10102 V211087 10/29/21 999021 STARK COUNTY ESC BENEFIT 0010000 DED:3416 VISION 0.00 48.64 A10102 V211087 10/29/21 999021 STARK COUNTY ESC BENEFIT 0010000 DED:3416 VISION 0.00 48.64	A10102	V211087	10/29/21 999021	STARK COUNTY ESC BENEFIT	0010000	DED:3016 DENTAL	0.00	97.28
A10102 V211087 10/29/21 999021 STARK COUNTY ESC BENEFIT 0010000 DED:3019 DENTAL 0.00 243.80 A10102 V211087 10/29/21 999021 STARK COUNTY ESC BENEFIT 0010000 DED:3222 DENTAL 0.00 429.64 A10102 V211087 10/29/21 999021 STARK COUNTY ESC BENEFIT 0010000 DED:3018 VISION 0.00 432.99 A10102 V211087 10/29/21 999021 STARK COUNTY ESC BENEFIT 0010000 DED:4004 LIFE INS 0.00 352.40 A10102 V211087 10/29/21 999021 STARK COUNTY ESC BENEFIT 0010000 DED:4004 LIFE ADDTL 0.00 328.60 A10102 V211087 10/29/21 999021 STARK COUNTY ESC BENEFIT 0010000 DED:4100 LIFE ADDTL 0.00 328.60 A10102 V211087 10/29/21 999021 STARK COUNTY ESC BENEFIT 0010000 DED:3419 VISION 0.00 76.41 A10102 V211087 10/29/21 999021 STARK COUNTY ESC BENEFIT 0010000 DED:4003 LIFE EXEM 0.00 62.50 A10102 V211087 10/29/21 999021 STARK COUNTY ESC BENEFIT 0010000 DED:4102 LIFE ADTL 0.00 42.91 A10102 V211087 10/29/21 999021 STARK COUNTY ESC BENEFIT 0010000 DED:4102 LIFE ADTL 0.00 42.91 A10102 V211087 10/29/21 999021 STARK COUNTY ESC BENEFIT 0010000 DED:4103 LIFE ADDTL 0.00 23.40 A10102 V211087 10/29/21 999021 STARK COUNTY ESC BENEFIT 0010000 DED:4103 LIFE ADDTL 0.00 51.05 A10102 V211087 10/29/21 999021 STARK COUNTY ESC BENEFIT 0010000 DED:3024 DENTAL 0.00 48.64 A10102 V211087 10/29/21 999021 STARK COUNTY ESC BENEFIT 0010000 DED:3416 VISION 0.00 48.64 A10102 V211087 10/29/21 999021 STARK COUNTY ESC BENEFIT 0010000 DED:3416 VISION 0.00 20.42			10/29/21 999021	STARK COUNTY ESC BENEFIT	0010000	DED:3422 VISION	0.00	193.99
A10102 V211087 10/29/21 999021 STARK COUNTY ESC BENEFIT 0010000 DED:3222 DENTAL 0.00 423.20 A10102 V211087 10/29/21 999021 STARK COUNTY ESC BENEFIT 0010000 DED:3618 VISION 0.00 432.99 A10102 V211087 10/29/21 999021 STARK COUNTY ESC BENEFIT 0010000 DED:3618 VISION 0.00 352.40 A10102 V211087 10/29/21 999021 STARK COUNTY ESC BENEFIT 0010000 DED:4004 LIFE INS 0.00 352.40 A10102 V211087 10/29/21 999021 STARK COUNTY ESC BENEFIT 0010000 DED:4100 LIFE ADDTL 0.00 328.60 A10102 V211087 10/29/21 999021 STARK COUNTY ESC BENEFIT 0010000 DED:3410 VISION 0.00 62.50 A10102 V211087 10/29/21 999021 STARK COUNTY ESC BENEFIT 0010000 DED:4003 LIFE EXEM 0.00 62.50 A10102 V211087 10/29/21 999021 STARK COUNTY ESC BENEFIT 0010000 DED:4102 LIFE ADTL 0.00 42.91 A10102 V211087 10/29/21 999021 STARK COUNTY ESC BENEFIT 0010000 DED:4103 LIFE ADDTL 0.00 23.40 A10102 V211087 10/29/21 999021 STARK COUNTY ESC BENEFIT 0010000 DED:4103 LIFE ADDTL 0.00 51.05 A10102 V211087 10/29/21 999021 STARK COUNTY ESC BENEFIT 0010000 DED:4103 LIFE ADDTL 0.00 51.05 A10102 V211087 10/29/21 999021 STARK COUNTY ESC BENEFIT 0010000 DED:3024 DENTAL 0.00 48.64 A10102 V211087 10/29/21 999021 STARK COUNTY ESC BENEFIT 0010000 DED:3416 VISION 0.00 48.64 A10102 V211087 10/29/21 999021 STARK COUNTY ESC BENEFIT 0010000 DED:3416 VISION 0.00 20.42	A10102		10/29/21 999021	STARK COUNTY ESC BENEFIT	0010000	DED:3019 DENTAL	0.00	239.80
A10102 V211087 10/29/21 999021 STARK COUNTY ESC BENEFIT 0010000 DED:2024 MED/RX 0.00 429.64 A10102 V211087 10/29/21 999021 STARK COUNTY ESC BENEFIT 0010000 DED:3618 VISION 0.00 432.99 A10102 V211087 10/29/21 999021 STARK COUNTY ESC BENEFIT 0010000 DED:4004 LIFE INS 0.00 352.40 A10102 V211087 10/29/21 999021 STARK COUNTY ESC BENEFIT 0010000 DED:4100 LIFE ADDTL 0.00 328.60 A10102 V211087 10/29/21 999021 STARK COUNTY ESC BENEFIT 0010000 DED:3419 VISION 0.00 76.41 A10102 V211087 10/29/21 999021 STARK COUNTY ESC BENEFIT 0010000 DED:4003 LIFE EXEM 0.00 62.50 A10102 V211087 10/29/21 999021 STARK COUNTY ESC BENEFIT 0010000 DED:4102 LIFE ADTL 0.00 42.91 A10102 V211087 10/29/21 999021 STARK COUNTY ESC BENEFIT 0010000 DED:4103 LIFE ADDTL 0.00 23.40 A10102 V211087 10/29/21 999021 STARK COUNTY ESC BENEFIT 0010000 DED:3622 VISION 0.00 51.05 A10102 V211087 10/29/21 999021 STARK COUNTY ESC BENEFIT 0010000 DED:3024 DENTAL 0.00 48.64 A10102 V211087 10/29/21 999021 STARK COUNTY ESC BENEFIT 0010000 DED:3416 VISION 0.00 48.64 A10102 V211087 10/29/21 999021 STARK COUNTY ESC BENEFIT 0010000 DED:3416 VISION 0.00 20.42	A10102	V211087	10/29/21 999021	STARK COUNTY ESC BENEFIT	0010000	DED: 3222 DENTAL	0.00	243.20
A10102 V211087 10/29/21 999021 STARK COUNTY ESC BENEFIT 0010000 DED:3618 VISION 0.00 352.40 A10102 V211087 10/29/21 999021 STARK COUNTY ESC BENEFIT 0010000 DED:4004 LIFE INS 0.00 352.40 A10102 V211087 10/29/21 999021 STARK COUNTY ESC BENEFIT 0010000 DED:3419 VISION 0.00 76.41 A10102 V211087 10/29/21 999021 STARK COUNTY ESC BENEFIT 0010000 DED:3419 VISION 0.00 76.41 A10102 V211087 10/29/21 999021 STARK COUNTY ESC BENEFIT 0010000 DED:4003 LIFE EXEM 0.00 62.50 A10102 V211087 10/29/21 999021 STARK COUNTY ESC BENEFIT 0010000 DED:4102 LIFE ADTL 0.00 42.91 A10102 V211087 10/29/21 999021 STARK COUNTY ESC BENEFIT 0010000 DED:4103 LIFE ADDTL 0.00 23.40 A10102 V211087 10/29/21 999021 STARK COUNTY ESC BENEFIT 0010000 DED:3622 VISION 0.00 51.05 A10102 V211087 10/29/21 999021 STARK COUNTY ESC BENEFIT 0010000 DED:3024 DENTAL 0.00 48.64 A10102 V211087 10/29/21 999021 STARK COUNTY ESC BENEFIT 0010000 DED:3416 VISION 0.00 20.42			10/29/21 999021	STARK COUNTY ESC BENEFIT	0010000	DED: 2024 MED/RX	0.00	429.64
A10102 V211087 10/29/21 999021 STARK COUNTY ESC BENEFIT 0010000 DED:4004 LIFE INS 0.00 328.40 A10102 V211087 10/29/21 999021 STARK COUNTY ESC BENEFIT 0010000 DED:4100 LIFE ADDTL 0.00 328.40 A10102 V211087 10/29/21 999021 STARK COUNTY ESC BENEFIT 0010000 DED:3419 VISION 0.00 76.41 A10102 V211087 10/29/21 999021 STARK COUNTY ESC BENEFIT 0010000 DED:4003 LIFE EXEM 0.00 62.50 A10102 V211087 10/29/21 999021 STARK COUNTY ESC BENEFIT 0010000 DED:4102 LIFE ADTL 0.00 42.91 A10102 V211087 10/29/21 999021 STARK COUNTY ESC BENEFIT 0010000 DED:4103 LIFE ADDTL 0.00 23.40 A10102 V211087 10/29/21 999021 STARK COUNTY ESC BENEFIT 0010000 DED:3622 VISION 0.00 51.05 A10102 V211087 10/29/21 999021 STARK COUNTY ESC BENEFIT 0010000 DED:3622 VISION 0.00 48.64 A10102 V211087 10/29/21 999021 STARK COUNTY ESC BENEFIT 0010000 DED:3416 VISION 0.00 20.42	A10102	V211087	10/29/21 999021	STARK COUNTY ESC BENEFIT	0010000	DED:3618 VISION	0.00	432.99
A10102 V211087 10/29/21 999021 STARK COUNTY ESC BENEFIT 0010000 DED:4100 LIFE ADDIL 0.00 76.41 A10102 V211087 10/29/21 999021 STARK COUNTY ESC BENEFIT 0010000 DED:4003 LIFE EXEM 0.00 62.50 A10102 V211087 10/29/21 999021 STARK COUNTY ESC BENEFIT 0010000 DED:4102 LIFE ADTL 0.00 42.91 A10102 V211087 10/29/21 999021 STARK COUNTY ESC BENEFIT 0010000 DED:4103 LIFE ADDTL 0.00 23.40 A10102 V211087 10/29/21 999021 STARK COUNTY ESC BENEFIT 0010000 DED:3024 DED:3026 DE	A10102	V211087	10/29/21 999021	STARK COUNTY ESC BENEFIT	0010000	DED: 4004 LIFE INS	0.00	352.40
A10102 V211087 10/29/21 999021 STARK COUNTY ESC BENEFIT 0010000 DED:3419 VISION 0.00 76.41 A10102 V211087 10/29/21 999021 STARK COUNTY ESC BENEFIT 0010000 DED:44003 LIFE EXEM 0.00 62.50 A10102 V211087 10/29/21 999021 STARK COUNTY ESC BENEFIT 0010000 DED:4102 LIFE ADTL 0.00 42.91 A10102 V211087 10/29/21 999021 STARK COUNTY ESC BENEFIT 0010000 DED:4103 LIFE ADDTL 0.00 23.40 A10102 V211087 10/29/21 999021 STARK COUNTY ESC BENEFIT 0010000 DED:3622 VISION 0.00 51.05 A10102 V211087 10/29/21 999021 STARK COUNTY ESC BENEFIT 0010000 DED:3024 DENTAL 0.00 48.64 A10102 V211087 10/29/21 999021 STARK COUNTY ESC BENEFIT 0010000 DED:3416 VISION 0.00 20.42			10/29/21 999021	STARK COUNTY ESC BENEFIT	0010000	DED: 3410 LIFE ADDIL	0.00	328.60
A10102 V211087 10/29/21 999021 STARK COUNTY ESC BENEFIT 0010000 DED:4003 LIFE EXEM 0.00 42.91 A10102 V211087 10/29/21 999021 STARK COUNTY ESC BENEFIT 0010000 DED:4102 LIFE ADTL 0.00 42.91 A10102 V211087 10/29/21 999021 STARK COUNTY ESC BENEFIT 0010000 DED:4103 LIFE ADDTL 0.00 23.40 A10102 V211087 10/29/21 999021 STARK COUNTY ESC BENEFIT 0010000 DED:3622 VISION 0.00 51.05 A10102 V211087 10/29/21 999021 STARK COUNTY ESC BENEFIT 0010000 DED:3024 DENTAL 0.00 48.64 A10102 V211087 10/29/21 999021 STARK COUNTY ESC BENEFIT 0010000 DED:3416 VISION 0.00 20.42		V21108/	10/29/21 999021	STARK COUNTY ESC BENEFIL	. 0010000	DED: 4002 LIFE EVEN	0.00	/0.41 62 FA
A10102 V211087 10/29/21 999021 STARK COUNTY ESC BENEFIT 0010000 DED:4103 LIFE ADDTL 0.00 23.40 A10102 V211087 10/29/21 999021 STARK COUNTY ESC BENEFIT 0010000 DED:4103 LIFE ADDTL 0.00 51.05 A10102 V211087 10/29/21 999021 STARK COUNTY ESC BENEFIT 0010000 DED:3024 DENTAL 0.00 48.64 A10102 V211087 10/29/21 999021 STARK COUNTY ESC BENEFIT 0010000 DED:3416 VISION 0.00 20.42	A10102	V211007	10/23/21 333021	STARK COUNTY ESC BENEFIL	- 0010000	DED:4103 LIFE EXEM	0.00	02.3U 42.01
A10102 V211087 10/29/21 999021 STARK COUNTY ESC BENEFIT 0010000 DED:3022 VISION 0.00 51.05 A10102 V211087 10/29/21 999021 STARK COUNTY ESC BENEFIT 0010000 DED:3024 DENTAL 0.00 48.64 A10102 V211087 10/29/21 999021 STARK COUNTY ESC BENEFIT 0010000 DED:3416 VISION 0.00 20.42	A10102 A10102		10/23/21 333021	STARK COUNTY ESC DENEFTI	- 0010000	DED:4102 LIFE ADDIL	0.00	72 AD
A10102 V211087 10/29/21 999021 STARK COUNTY ESC BENEFIT 0010000 DED:3024 DENTAL 0.00 48.64 A10102 V211087 10/29/21 999021 STARK COUNTY ESC BENEFIT 0010000 DED:3416 VISION 0.00 20.42	Λ10102 Λ10102	V211007 V211087	10/29/21 999021	STARK COUNTY ESC BENEFILL	- 0010000	DED:3622 VISION	0.00	23.40 51.05
A10102 V211087 10/29/21 999021 STARK COUNTY ESC BENEFIT 0010000 DED:3416 VISION 0.00 20.42	Δ10102	V211087	10/29/21 999021	STARK COUNTY ESC BENEFIT	0010000	DED:3022 VISION DED:3024 DENTAL	0.00	48 64
MICHAEL ACTION INTERPOLE AND			10/29/21 999021	STARK COUNTY ESC BENEFIT	0010000	DED:3024 DENTAL	0.00	20.42
A10102 V211087 10/29/21 999021 STARK COUNTY ESC BENEFIT 0010000 DED:3420 VISION 0.00 25.47			10/29/21 999021	STARK COUNTY ESC BENEFIT	0010000	DED:3420 VISION	0.00	25.47

CHECK REGISTER - DISBURSEMENT FUND

POWERSCHOOL DATE: 11/15/2021 TIME: 14:49:30 PAGE NUMBER: 38 NORDONIA CITY SCHOOLS ACCTPA21

SELECTION CRITERIA: transact.yr='22' and transact.period='4' ACCOUNTING PERIOD: 5/22

CASH ACCT	CHECK NO	ISSUE DT VENDOR	NAME	BUDGET UNIT	DESCRIPTION	SALES TAX	AMOUNT
A10102 A10102 A10102 A10102 TOTAL CHE	V211087 V211087 V211087 V211087 CK	10/29/21 999021 10/29/21 999021 10/29/21 999021 10/29/21 999021	STARK COUNTY ESC BENEFIT STARK COUNTY ESC BENEFIT STARK COUNTY ESC BENEFIT STARK COUNTY ESC BENEFIT	0010000 0010000	DED:3421 VISION DED:3612 VISION DED:3413 VISION DED:3424 VISION	0.00 0.00 0.00 0.00 0.00	25.47 25.47 25.47 10.21 716,289.41
A10102 A10102 A10102 A10102 TOTAL CHE	V211088 V211088 V211088 V211088 CK	10/29/21 999123 10/29/21 999123 10/29/21 999123 10/29/21 999123	CITY OF AKRON CITY OF AKRON CITY OF AKRON CITY OF AKRON	0010000 0010000 0010000 0010000	DED:01000C AKRON DED:01000R AKRON DED:01000R AKRON DED:01000C AKRON	0.00 0.00 0.00 0.00 0.00	31.71 302.04 256.75 17.15 607.65
A10102	v211089	10/29/21 999141	VOYA RETIRE INSURANCE &	0010000	DED:6001 VOYA	0.00	90.00
A10102	V211090	10/29/21 999142	METROPOLITAN LIFE INS CO	0010000	DED:6002 MTRP LIFE	0.00	25.00
A10102	v211091	10/29/21 999143	RELIASTAR LIFE INSURANCE	0010000	DED:6003 RELISTAR	0.00	150.00
A10102	V211092	10/29/21 999144	GALIC	0010000	DED:6004 GALIC	0.00	1,343.13
A10102 A10102 TOTAL CHE	V211093 V211093 CK	10/29/21 999145 10/29/21 999145	SECURITY BENEFIT GROUP SECURITY BENEFIT GROUP	0010000 0010000	DED:6005 SECURITY B	0.00 0.00 0.00	2,463.39 876.00 3,339.39
A10102	V211094	10/29/21 999148	NYLIAC	0010000	DED:6008 NYLIAC	0.00	75.00
A10102	v211095	10/29/21 999149	OASBO 457	0010000	DED:6015 OASBO	0.00	1,105.00
A10102	v211096	10/29/21 999150	OPPENHEIMER	0010000	DED:6009 OPPENHM	0.00	100.00
A10102	v211097	10/29/21 999151	VALIC	0010000	DED:6010 VALIC	0.00	85.00
A10102 A10102 TOTAL CHE	V211098 V211098 CK	10/29/21 999152 10/29/21 999152	THE LEGEND GROUP THE LEGEND GROUP	0010000 0010000	DED:6016 LEGEND GRP DED:6011 LEGEND GRP	0.00 0.00 0.00	2,042.00 3,756.00 5,798.00
A10102	v211099	10/29/21 999153	FORESTERS FINANCIAL	0010000	DED:6012 FORSTRS	0.00	200.00
A10102	V211100	10/29/21 999154	AXA EQUITABLE LIFE INS C	0010000	DED:6013 AXA	0.00	9,499.50
A10102 A10102 A10102 A10102 A10102 A10102 A10102 A10102 A10102 A10102 A10102 A10102 A10102	V211101 V211101 V211101 V211101 V211101 V211101 V211101 V211101 V211101 V211101 V211101 V211101 V211101	10/29/21 999156 10/29/21 999156	OHIO BUSINESS GATEWAY	0010000 0010000 0010000 0010000 0010000 0010000 0010000 0010000 0010000 0010000 0010000	DED:*SOH OH TAX DED:7711 NORTON LSD DED:5204 CLOVERLEAF DED:2801 BERKSHIRE DED:8501 CHIPPEWA DED:6704 GRFLD LSD DED:6017 OH DEF CMP DED:2801 BERKSHIRE DED:5204 CLOVERLEAF DED:8501 CHIPPEWA DED:6704 GRFLD LSD DED:7711 NORTON LSD	0.00 0.00 0.00 0.00 0.00 0.00 0.00 0.0	29,347.14 14.78 32.20 30.34 32.35 59.48 2,417.50 31.12 32.28 32.28 32.35 59.75 14.59

POWERSCHOOL DATE: 11/15/2021 TIME: 14:49:30 NORDONIA CITY SCHOOLS CHECK REGISTER - DISBURSEMENT FUND

SELECTION CRITERIA: transact.yr='22' and transact.period='4' ACCOUNTING PERIOD: 5/22

FUND/SCC - 0010000 - GENERAL FUND

CASH ACCT CHECK NO	ISSUE DT VENDOR	NAME	BUDGET UNIT	DESCRIPTION	SALES TAX	AMOUNT
A10102 V211101 TOTAL CHECK	10/29/21 999156	OHIO BUSINESS GATEWAY	0010000	DED:*SOH OH TAX	0.00 0.00	25,664.79 57,768.67
TOTAL CASH ACCOUNT					0.00	1,877,008.12
TOTAL FUND					0.00	3,066,551.49
TOTAL REPORT					0.00	3,066,551.49

PAGE NUMBER: 39

ACCTPA21

Nordonia Hills City School District Summit

Schedule of Revenues, Expenditures and Changes in Fund Balances For the Fiscal Years Ended June 30, 2019, 2020 and 2021 Actual; Forecasted Fiscal Years Ending June 30, 2022 Through 2026

		Actual			-			Forecasted		
		Fiscal Year	Fiscal Year	Fiscal Year	Average	Fiscal Year	Fiscal Year	Fiscal Year	Fiscal Year	Fiscal Year
		2019	2020	2021	Change	2022	2023	2024	2025	2026
	Revenues									
1.010	General Property Tax (Real Estate)	27,724,357	31,433,874	35,731,759	13.5%	\$36,894,439	\$36,145,928	\$36,323,755	\$36,489,158	\$36,545,812
1.020	Tangible Personal Property Tax	2,934,850	2,889,230	3,190,252	4.4%	3,321,193	\$3,407,929	\$3,494,665	\$3,581,401	\$3,668,137
1.030 1.035	Income Tax Unrestricted State Grants-in-Aid	5,071,733	4,458,688	4,687,552	-3.5%	4,013,988	\$4,198,912	\$4,346,821	\$4,497,234	\$4,644,287
1.033	Restricted State Grants-in-Aid	67,313	89,067	84,158	13.4%	370,401	\$331,628	\$294,153	\$255,129	\$219,363
1.045	Restricted Federal Grants-in-Aid - SFSF	07,010	00,007	04,100	10.470	010,401	ψοσ 1,020	Ψ204,100	Ψ200,120	Ψ210,000
1.050	Property Tax Allocation	3,882,416	4,111,391	4,192,324	3.9%	4,043,109	\$4,055,271	\$4,078,369	\$4,100,200	\$4,108,186
1.060	All Other Revenues	3,697,925	4,017,426	3,567,158	-1.3%	3,832,854	\$3,414,867	\$3,210,252	\$3,212,752	\$3,215,252
1.070	Total Revenues	43,378,594	46,999,676	51,453,203	8.9%	52,475,984	51,554,535	51,748,015	52,135,874	52,401,037
	Other Financing Sources									
2.040	Operating Transfers-In			26,210						
2.060	All Other Financing Sources	195,266	385,458	238,711	29.7%	81,500	81,500	81,500	81,500	81,500
2.070	Total Other Financing Sources	195,266	385,458	264,921	33.1%	81,500	81,500	81,500	81,500	81,500
2.080	Total Revenues and Other Financing Sources	43,573,860	47,385,134	51,718,124	8.9%	52,557,484	51,636,035	51,829,515	52,217,374	52,482,537
	Expenditures									
	Personal Services	\$25,653,978	\$26,181,649	\$27,587,483	3.7%	\$27,960,676	\$30,233,877	\$31,035,614	\$31,724,691	\$32,376,497
3.020 3.030	Employees' Retirement/Insurance Benefits Purchased Services	\$9,448,204 \$9,151,568	\$10,263,845 \$8,977,337	\$10,497,670 \$10,091,160	5.5% 5.3%	\$10,465,831 \$9,371,496	\$12,687,297 \$8,957,631	\$13,219,362 \$9,096,891	\$13,751,673 \$9,305,407	\$14,296,153 \$9,411,103
3.040	Supplies and Materials	\$1,624,547	\$1,584,432	\$1,727,592	3.3%	\$1,993,101	\$1,814,441	\$1,844,034	\$1,874,522	\$1,901,519
3.050	Capital Outlay	\$660,020	\$893,545	\$1,160,813	32.6%	\$941,072	\$652,354	\$671,924	\$692,082	\$712,845
4.300	Other Objects	\$700,561	\$865,186	\$821,873	9.2%	\$904,216	\$855,355	\$914,000	\$869,188	\$920,090
4.500	Total Expenditures	47,238,878	48,765,994	51,886,591	4.8%	51,636,392	55,200,955	56,781,825	58,217,563	59,618,207
	Other Financing Uses									
5.010	Operating Transfers-Out	\$77,580	\$177,554	\$327,528	106.7%	\$127,501	\$77,500	\$77,500	\$77,500	\$77,500
5.020	Advances-Out	,,,,,,,,,,,,,,,,,,,,,,,,,,,,,,,,,,,,,,,	, , , , , ,	*- ,		, , , , , , , , , , , , , , , , , , , ,	, , , , , , , , , , , , , , , , , , , ,	, , , , , , , , , , , , , , , , , , , ,	, , , , , , , ,	, , , , , , , , , , , , , , , , , , , ,
5.030	All Other Financing Uses									
5.040	Total Other Financing Uses	77,580	177,554	327,528	106.7%	127,501	77,500	77,500	77,500	77,500
5.050	Total Expenditures and Other Financing Uses	47,316,458	48,943,548	52,214,119	5.1%	51,763,893	55,278,455	56,859,325	58,295,063	59,695,707
6.010	Excess of Revenues and Other Financing Sources over									
	(under) Expenditures and Other Financing Uses	3,742,598-	1,558,414-	495,995-	-63.3%	793,591	3,642,420-	5,029,810-	6,077,689-	7,213,170-
7.040										
7.010	Cash Balance July 1 - Excluding Proposed	20 200 547	10.052.040	45 005 505	42.00/	44 500 540	45 202 424	44 750 744	0.700.004	040.040
	Renewal/Replacement and New Levies	20,396,547	16,653,949	15,095,535	-13.9%	14,599,540	15,393,131	11,750,711	6,720,901	643,212
7.020	Cash Balance June 30	16,653,949	15,095,535	14,599,540	-6.3%	15,393,131	11,750,711	6,720,901	643,212	6,569,958-
		-,,-	-,,	, , -		-,,	, ,	-, -,	,	.,,
8.010	Estimated Encumbrances June 30	\$1,024,568	\$1,205,548	\$750,000	-10.1%	\$750,000	\$750,000	\$750,000	\$750,000	\$750,000
	Reservation of Fund Balance									
9.010	Textbooks and Instructional Materials									
9.020	Capital Improvements									
9.030	Budget Reserve									
9.040 9.045	DPIA Fiscal Stabilization									
9.050	Debt Service									
9.060	Property Tax Advances									
9.070	Bus Purchases									
9.080	Subtotal									
10.010	Fund Balance June 30 for Certification of Appropriations	15,629,381	13,889,987	13,849,540	-5.7%	14,643,131	11,000,711	5,970,901	106,788-	7,319,958-
	Revenue from Replacement/Renewal Levies	,	,	,				,	,	
11.010	Income Tax - Renewal									
11.020	Property Tax - Renewal or Replacement									
	· ·									
11.300	Cumulative Balance of Replacement/Renewal Levies									
12.010	Fund Balance June 30 for Certification of Contracts,									
	Salary Schedules and Other Obligations	15,629,381	13,889,987	13,849,540	-5.7%	14,643,131	11,000,711	5,970,901	106,788-	7,319,958-
	Payanua from Naw Lavina									
13 010	Revenue from New Levies Income Tax - New									
13.010	Property Tax - New									
	. ,									
13.030	Cumulative Balance of New Levies									
14.010	Revenue from Future State Advancements									
15.010	Unreserved Fund Balance June 30	15,629,381	13,889,987	13,849,540	-5.7%	14,643,131	11,000,711	5,970,901	106,788-	7,319,958-
		,0,001	,,	,	3 70	,,	,,.	2,2.0,001		.,,



NORDONIA HILLS CITY SCHOOL DISTRICT FIVE YEAR FORECAST ASSUMPTIONS November 2021

REVENUE ASSUMPTIONS

General Property Tax – Real Estate (Line Item 1.010)

The real estate tax projections are based on estimates received from the Summit County Fiscal Officer with revisions made for historical collection rates and the current state of the real estate market.

For the past three tax years (2018, 2019, 2020), the gross collection rate has hovered around 100.00%. These collection rates include current collections and delinquent collections. For the current fiscal year, the gross collection rate is assumed at 99.69% while the subsequent fiscal years are assuming a gross collection rate of 99.90%.

Another component of the real estate revenue line is the assumption of property valuation on current properties and new construction. Based on historical trends with the valuations of current properties within the School District boundaries, the forecast has assumed a growth of \$44.8 million in property valuations on existing properties over the next five tax years. This assumption is a result of historical valuation results and the status of the current and projected housing and commercial markets. Though this assumption is positive for the overall housing and commercial markets, the increase in valuation does not reflect a significant growth in real estate taxes. Because of H.B. 920 enacted back in the late 1970s, the School District will not experience much growth in this revenue line item. It is important to recall that H.B. 920 was enacted during a time of significant inflation and the original purpose was to limit the amount of growth in property taxes relative to the growth in property value. Therefore, any tax levy in which H.B. 920 reduction factors are currently applicable to will not generate additional taxes as property values increase over the years. The only exception to this would be the School District's unvoted inside millage which is at 4.97 mills. Inside millage does generate additional revenue as property valuations increase. In any given year, revenue generated form the 4.97 inside millage is approximately 12.60% of total real estate tax revenues.

New construction is also a component of this revenue category. This forecast assumes that new construction valuations will be added by \$11.1 million over the next five tax years. This is a conservative estimate based on the historical trend of new construction valuations brought into the School District boundaries in prior tax years. New construction will add growth to the School District's tax revenue to the tune of about \$80,000, annually.

This forecast does reflect an increase of \$880,000 in the current fiscal year due to a recent tax settlement with a large Class II taxpayer. This is a one time increase and is only reflected in the current year projections.

Public Utility Personal Property (Line Item 1.020)

Historically, taxpayers in this revenue category pay 100.00% of the tax bill assessed. Therefore, this forecast assumes a gross collection rate of 100.00% for all tax years presented. Additionally, this category has seen reasonable growth in property valuations. This forecast assumes continued growth in valuations of \$6.00 million over the next five tax years which will provide some growth in this revenue line.

<u>Unrestricted & Restricted State Grants-in-Aid (Line Items 1.035 & 1.040)</u>

State funding for the FY2021-22 and FY2022-23 years was established with the passage of House Bill 110. The passage of this House Bill drastically changed how the State funds all school types. The new funding model is commonly referred to as the Fair School Funding Plan (FSFP). The most substantial change is a move to fund students where they are educated, rather than where they reside. Historically, the School District would receive state funding for all students that reside in the School District. The State would then make deductions for all students that attended community schools, participated in open enrollment or received a scholarship associated with Jon Peterson, EdChoice, or Autism. These deductions would be recorded on the local School District's financial records under the Purchased Services expenditure line. With the new FSFP, School Districts will no longer receive revenue for those students that do not attend their buildings and consequently deductions will no longer be made.

As you will see in the Unrestricted line, estimated unrestricted state funding will decrease by the number of students that were historically attending a community school, open enrollment to another school district, or receiving a scholarship. Alternatively, the School District's Purchased Services expenditure will reflect similar decreases for the current year and future years.

Our School District is still considered to be on a guaranteed funding model as a result of being viewed as a wealthy school district in the State's eyes. As a result, the base funding mechanism derived from the new FSFP will not be fully utilized since the State has guaranteed our funding at FY2019-20 levels. However, the increases reflected in the unrestricted revenue line is associated with the State's efforts to fund transportation at 50% levels. Therefore, the State will be smoothing this funding increase over the next four years and will drive an increase in our unrestricted funding line.

In the previous state budget, the Governor provided additional funding for School Districts through the Student Wellness and Success funds. This was required to be placed in a restricted special revenue fund. With the passage of H.B. 110, this funding stream was rolled into the FSFP model and will now be included in the General Fund but recorded in the restricted grants-in-aid line (1.040).

The State has not yet fully released each School District's new funding levels. The significant change in how the State funds education has delayed the release of this information. It is anticipated that each School District will receive its projected funding levels by December 2021. Once that information is released, the School District will be able to more accurately realize the full impact of this funding change. Any modifications will be made in the May 2022 Forecast Update.

Property Tax Allocation (Line Item 1.050)

This revenue line item is tied closely with revenue line item 1.010. The State provides tax relief to certain property taxpayers of up to 12.50% of their tax bill. This relief is applicable to all tax levies that were passed prior to January 1, 2014. Tax levies that were passed after that date were no longer applicable for State relief. Therefore, the operating tax levy passed in 2019 was not eligible for the Rollback program.

The State reimburses each School District for the exact tax revenue that would have been generated for each applicable tax levy if the Rollback program had not been in place. Therefore, this revenue line will remain relatively consistent over the coming years.

All Other Operating Revenues (Line Item 1.060)

This category includes other tax payments, tuition collections, interest earnings, extracurricular fees, classroom fees, rentals and other miscellaneous collections. The most significant item in this category for FY2021-22 will be the other tax payments. When a School District enters into a Tax Increment Financing (TIF) agreement with a local government and developer, there is typically an agreement that the School District will either be held harmless on tax revenues or some other arrangement would be agreed upon. The School District currently has four TIF agreements that are receiving service payments. There are other TIF agreements that the Board of Education has recently acted on, however there is no determination presently on the potential revenue levels. Additionally, the School District will often times settle property tax disputes and develop reasonable terms to ensure the public interest is best met.

Revenue generated from TIF service payments and tax settlements is expected to be approximately \$2.5 million for this fiscal year. Due to several settlements maturing after this year, this forecast assumes a decrease of approximately \$500,000 from current levels.

The next largest revenue source in this category is associated with tuition collections for full-time kindergarten and tuition agreements the School District has with various other public school districts. This forecast assumes \$648,000 will be collected in various tuition for the current fiscal year and it maintains that level of collection with a slight increase in the coming years.

Extracurricular fees and classroom fees comprise the third largest revenue source in this category. These fees are reviewed annually to determine the funding levels and currently this forecast is assuming \$509,000 in total fee collection for the current fiscal year. Due school disruptions over the past two school years, the collection levels were at historical lows. However, as school resumed to a more normal expectation, the forecast assumes the current fee collection estimate will maintain for the subsequent school years.

Finally interest earnings would be considered the fourth largest revenue source in this category. Historically, interest earnings received from the School District's management of available cash balances would generate over \$200,000 in additional revenues. Due to the continuation of historically low interest rates, the School District is estimating \$65,000 in interest earnings for FY2021-22. The forecast assumes that interest rates will continue to remain at low levels however there may be some slight growth in the next several years. Unfortunately, that growth will not result in substantial interest earnings for the School District due to the projected decline in cash balances.

Other Financing Sources (Line Items 2.010 thru 2.060)

These include non-operational revenues, such as Refunds of Prior Years Expenditures, Transfers and Advance repayments. These sources are difficult to predict, so a conservative estimate based on historical levels is assumed and are not material to the overall School District revenues.

EXPENDITURE ASSUMPTIONS

Personal Services (Line Item 3.010)

Key factors normally taken into account in developing a wage forecast are anticipated staffing levels, collective bargaining agreements, years of experience and longevity of employees, temporary and substitute employee needs, and possible retirements. For FY2021-22, the School District must now plan for the utilization of ESSER funds for salary and wage costs. From the start of the COVID-19 pandemic to present day, the School District has utilized its ESSER funds in many different ways. The largest component of this funding will be used to pay the salaries and benefits for:

- Summer school staff which provided additional aid and assistance to students that may have experienced learning loss during the state mandated school closures and
- Personnel costs of the community interventionist, school counselors and school psychologists which will provide substantial support to the students

In FY2021-22, the School District will use close to \$1.3 million of the ESSER funding to pay the salaries for the purposes mentioned previously. The positions that were mostly funded from this are necessary to the continued operations of the School District and will be retained once the funding is fully utilized. Therefore, the salaries of our school counselors and psychologists along with the community interventionist will be brought back into the General Fund starting in FY2022-23.

The Collective Bargaining Agreements (CBA) of our two unions, NHEA and OAPSE, are in the second year of a three year agreement. The forecast reflects the negotiated 3.00% base increase for FY2021-22 and 2.0% base increase for FY202-23. Beyond that, the forecast is assuming a 1.00% base increase along with an estimate for step and educational adjustments. The School District and two Bargaining Units will enter into negotiations for the next contract in the spring of FY2022-23. These assumptions and this forecast are tools used for long-term financial planning and should not be interpreted as planned bargaining positions.

Additionally, the forecast assumes \$70,000, annually, in severance payments from staff retirements and \$125,000 for additional staffing needs.

Benefits (Line Item 3.020)

As with salaries, total benefit costs have continued to increase over the last four years. The only exception is the current year benefits' estimate. The difference is due to the removal of certain staff's benefits from the General Fund and recording them for the current year in the ESSER fund, as previously discussed. Negotiated increases in pay have contributed to the salary-based benefits coupled with recent premium rate increases have been the main contributors to the continued expenditure growth.

There are essentially two types of benefits; salary-based and health insurance. Salary-based benefits would be considered retirement system contributions, Medicare contributions and workers compensation premiums. The School District is mandated by state law to contribute a total of 14% of salaries to the State Teachers Retirement System (STRS) and the School Employees Retirement System (SERS). Additionally, the School Employees Retirement System assesses a surcharge to fund future health benefits for part time employees. This typically amounts to 2% of non-certified staff wages. Medicare tax totals 1.45% of all employee wages. The School District has no control over the percentage amounts of these salary-related benefits. These types of benefits will follow the same path as their related salaries and wages.

The School District's health insurance provides coverage for medical/drug, dental and vision. Life insurance is also provided by the Board of Education. As part of the Union negotiations, the staff have agreed to contribute a portion of their pay to help cover the costs of the provided health insurance. The employee contribution various by employee type. The certified, classified and exempt staff contribute 13% for single coverage and 16% for family coverage. The Administrative staff contribute 20% and the Superintendent and Treasurer contribute 24% of the insurance premiums.

The School District participates in the Stark County Schools Council of Governments Health Benefits Plan. This is a shared risk pool which essentially pools the employees of numerous School Districts to achieve economies of scale and have more negotiating power with the insurance companies. Due to favorable claims experience in recent years, the Plan has been able to provide premium holidays. A premium holiday is where the School District does not have to pay its premium for that given month. For FY2021-22, the Plan has provided two premium holidays for the month of July and August. One premium holiday saves the School District approximately \$650,000.

With this in mind, the forecast does not include premium holidays in FY202-23 and beyond. This is mainly because premium holidays are not guaranteed and they are dependent on the overall claim experience of the Plan for any given year. Therefore, if premium holidays are provided in the future, then the forecasted benefits amounts will be adjusted downward making the School District's financial condition better. Additionally, the forecast assumes a 5.00% increase in insurance premiums for each subsequent year presented. This is a conservative estimate based on the prior years' premium increases.

Purchased Services (Line Item 3.030)

This category of expenditures has several large ticket items that are difficult to forecast with certainty, which are utility costs, contracted transportation (general and special education), repairs and maintenance costs, preschool services, and substitute staffing costs. Historically state deductions for students attending community schools, participating in open enrollment, and receiving scholarships (Jon Peterson, EdChoice and Autism) would have been recorded in this expenditure line. These types of deductions were typically around \$800,000. As previously mentioned in the Unrestricted and Restricted Grants-in-Aid narrative, the State has drastically changed its funding model. Starting for FY2021-22, these deductions are no longer recorded on the School District's accounting records.

The school closures created by the COVID-19 pandemic over the past two years have made some elements of this category difficult to predict. As a result, this forecast is utilizing the FY2018-19 as the baseline since that was the last full year of in-person learning. The forecast has also built-in inflationary factors ranging from 2.50% to 3.50% due to the near-term risk of inflation and supply-chain issues.

Due to a recent tax settlement, the School District has created a dedicated Permanent Improvement Fund with the proceeds from the first settlement. As a result, the School District is able to utilize this Permanent Improvement Fund to cover costs associated with roofing, parking lot replacements, hvac and boiler replacements, equipment replacement, etc. Historically, these expenditures have been paid out of the School District's General Fund. It is projected that this new fund will save the General Fund approximately \$500,000 annually for years to come.

Supplies and Materials (Line Item 3.040)

Several key expenditures in this category are classroom supplies, textbooks, software materials, items purchased for resale, supplies associated with building and grounds, and fuel. As in the case with purchased services, this forecast is utilizing the expenditure levels from FY2018-19 and building in an inflationary factor of 3.00% for future years. It is important to note that the software material expenditure line is expected to grow due to new ways of teaching and student learning. The teaching environment changed drastically as a result of the COVID-19 pandemic. However, some of the new teaching techniques utilized during on-line and hybrid teaching models were proven effective. The Curriculum Department is planning on utilizing some of these new teaching techniques in future years.

Capital Outlay (Line Item 3.050)

The majority of technological equipment purchases will continue to be funded through this expenditure category. However, with the addition of the new Permanent Improvement Fund, there is potential for certain technology equipment be paid out of this new fund moving forward. Nonetheless, the School District's 1-1 initiative with Chromebooks will continue to be charged in this expenditure category. Historically, vehicles and other large ticket equipment items would have been purchased out of this expenditure category. As previously mentioned, these types of expenditures will not be charged to the General fund moving forward but rather the Permanent Improvement Fund. Due to concerns with increases in inflation, a 3.00% inflationary factor is assumed in subsequent years.

Other Objects (Line Item 4.300)

The School District has little control of these expenditures, which include County Treasurer and Fiscal Officer fees tied to the collection and distribution of property taxes, election expenses, annual audit fees, bank fees and annual membership fees to professional organizations. The fluctuation in expenditure levels across the subsequent fiscal years is associated with when the Board of Education elections take place. The School District is assessed election expenses by the County every time an election is held by the School District. Other than the election expenses, it is assumed that these costs will remain relatively consistent due to the nature of the items in this expenditure category.

Other Assumptions

This forecast reflects deficit spending starting in FY2022-23 and in each subsequent fiscal year. It is important to remember that this Forecast assumes twelve months of insurance premiums. If the School District were to receive one or two premium holidays in any given year, then the operating deficit in that respective year would be less.

Some encouraging news, however, is associated with a recent tax settlement the School District entered into with a large taxpayer. This settlement provides additional payments in the spring of 2022 through the spring of 2026. The total of these settlements will be \$11.3 million over that timeframe. The payments of this settlement will provide fiscal stability to the School District. However, any future plans to utilize these funds must be evaluated for long-term financial impact such plans may create.

Under the current forecast, the School District is showing deficit spending. For the long-term financial health of the School District, deficit spending cannot continue indefinitely. However, there are potential opportunities to mitigate some of the deficit spending in the coming years. If nothing is done, this forecast assumes a slight negative fund balance in FY2024-25 (Line Item 15.010). Therefore, significant measures would be required to take place prior to that fiscal year to eliminate the projected deficit fund balance.

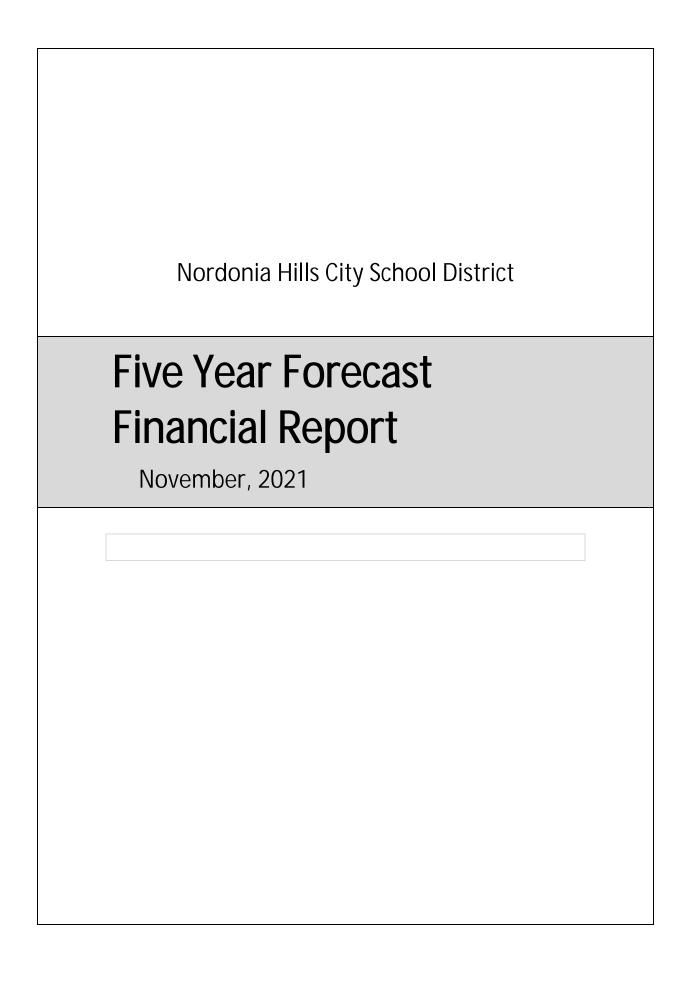


Table of Contents

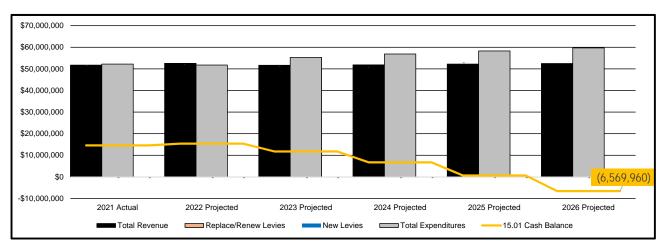
	<u>Page</u>
Table of Contents	2
Forecast Summary	3
Revenue Sources and Forecast Year-Over-Year Projected Overview	4
1.010 - General Property Tax (Real Estate)	5
1.020 - Public Utility Personal Property 1.030 - Income Tax	6
1.035 - Income rax 1.035 - Unrestricted Grants-in-Aid	8
1.040 & 1.045 - Restricted Grants-in-Aid	9
1.050 - Property Tax Allocation	10
1.060 - All Other Operating Revenues	11
2.070 - Total Other Financing Sources	12
Expenditures Overview	13
3.010 - Personnel Services	14
3.020 - Employee Benefits	15
3.030 - Purchased Services	16
3.040 - Supplies and Materials	17
3.050 - Capital Outlay	18
3.060 - 4.060 - Intergovernmental & Debt	19
4.300 - Other Objects	20
5.040 - Total Other Financing Uses	21
Five Year Forecast	22

Forecast Purpose/Objectives

Ohio Department of Education's purposes/objectives for the five-year forecast are:

- 1. To engage the local board of education and the community in the long range planning and discussions of financial issues facing the school district.
- 2. To serve as a basis for determining the school district's ability to sign the certificate required by O.R.C. §5705.412, commonly known as the "412 certificate."
- 3. To provide a method for the Department of Education and Auditor of State to identify school districts with potential financial problems.

Forecast Methodology - This forecast is prepared based upon historical trends and current factors. This information is then extrapolated into estimates for subsequent years. The forecast variables can change multiple times throughout the fiscal year and while cash flow monitoring helps to identify unexpected variances no process is guaranteed. The intent is to provide the district's financial trend over time and a roadmap for decisions aimed at encouraging financial sustainability and stability.



Note: Cash balance (Line 7.020) plus any existing levy modeled as renewed or new during the forecast.

Financial Forecast	Fiscal Year					
	2022	2023	2024	2025	2026	
Beginning Balance (Line 7.010) Plus Renewal/New Levies Modeled	14,599,540	15,393,131	11,750,711	6,720,900	643,210	
+ Revenue	52,557,484	51,636,035	51,829,515	52,217,374	52,482,537	
+ Proposed Renew/Replacement Levies	-	-	-	-	-	
+ Proposed New Levies	-	-	-	-	-	
- Expenditures	(51,763,893)	(55,278,455)	(56,859,326)	(58,295,064)	(59,695,708)	
= Revenue Surplus or Deficit	793,591	(3,642,420)	(5,029,811)	(6,077,690)	(7,213,171)	
Line 7.020 Ending Balance with renewal/new levies	15,393,131	11,750,711	6,720,900	643,210	(6,569,960)	

Analysis Without Renewal Levies Included:

Revenue Surplus or Deficit w/o Levies	793,591	(3,642,420)	(5,029,811)	(6,077,690)	(7,213,171)
Ending Balance w/o Levies	15,393,131	11,750,711	6,720,900	643,210	(6,569,960)

In FY 2022 a revenue surplus is expected. This means that expenditures are expected to be less than revenue by -\$793,591 in FY 2022. By the last year of the forecast, FY 2026, the district is expected to have a revenue shortfall where expenditures are projected to be greater than revenue by \$7,213,171. The district would need to cut its FY 2026 projected expenses by 12.08% in order to balance its budget without additional revenue.

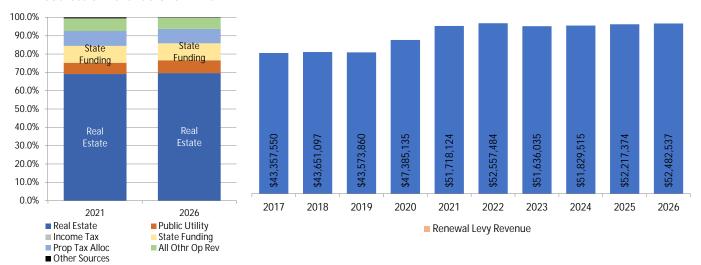
The district's cash balance is positive at year-end in FY 2022 and is projected to worsen by FY 2026. A worsening cash balance can erode the district's financial stability over time.

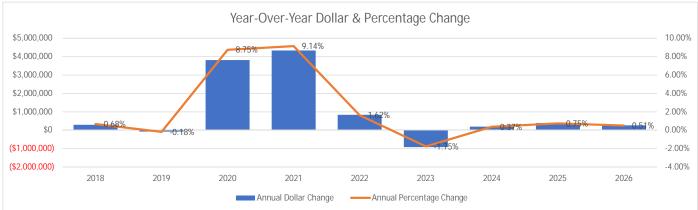
This forecast includes the Fair School Funding Plan (FSFP) adopted by Ohio starting in FY 2022. The district expects a combined impact of \$313,327 in FY 2022. This forecast includes a CFO adjusted trend calculation of the FSFP impact using current information. As information changes the estimates will be updated. The district is considered a guarantee district in FY 2022. A detailed state funding supplement to this forecast has been prepared and should be reviewed and considered part of the forecast assumptions.

guarantee district in FY 2022.

Revenue Sources and Forecast Year-Over-Year Projected Overview

Sources of Revenue Over Time





3-Year Historical Actual Average Annual Dollar Change Compared to 5-Year Projected

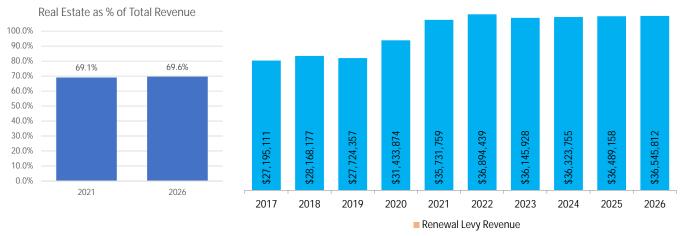
	Historical	Projected	Projected	Total revenue increased 5.65% or \$2,689,009 annually during the
	Average	Average	Compared to	past five years and is projected to increase 0.29% or \$152,882
	Annual	Annual	Historical	annually through FY2026. Real Estate has the most projected
	\$\$ Change	\$\$ Change	Variance	average annual variance compared to the historical average at -
Real Estate	\$2,521,194	\$162,811	(\$2,358,383)	\$2,358,383
Public Utility	\$167,914	\$95,577	(\$72,337)	
Income Tax	\$0	\$0	\$0	
State Funding	(\$222,759)	\$18,388	\$241,147	
Prop Tax Alloc	\$101,051	(\$16,828)	(\$117,879)	
All Othr Op Rev	\$127,254	(\$70,381)	(\$197,635)	
Other Sources	(\$5,644)	(\$36,684)	(\$31,040)	
Total Average Annual Change	\$2,689,009	\$152,882	(\$2,536,127)	
	5.65%	0.29%	-5.36%	

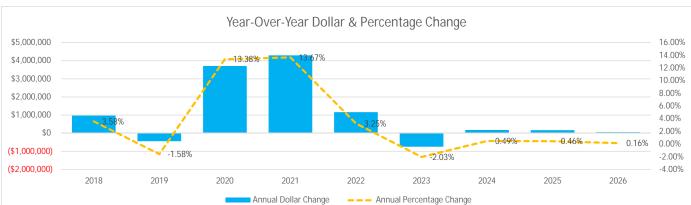
Note: Expenditure average annual change is projected

to be > \$1,496,318 On an annual average basis, expenditures are projected to grow faster than revenue.

1.010 - General Property Tax (Real Estate)

Revenue collected from taxes levied by a school district by the assessed valuation of real property using effective tax rates for class I (residential/agricultural) and class II (business).



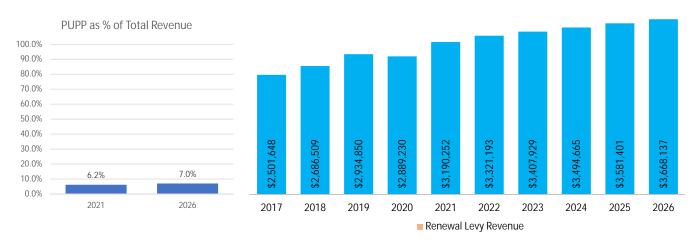


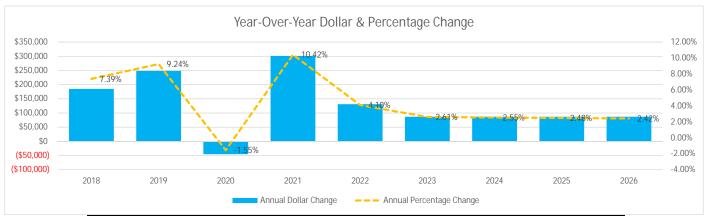
Values, Ta	x Rates and Gross Co	Gross Collection Rate					
Tax Yr	Valuation	Value Change	Class I Rate	Change	Class II Rate	Change	Including Delinquencies
2020	1,094,826,470	113,953,840	35.66	-	41.44	,	99.7%
2021	1,098,216,308	3,389,838	35.66	0.00	41.44	0.00	99.9%
2022	1,100,641,308	2,425,000	35.67	0.00	41.44	(0.00)	99.9%
2023	1,148,731,308	48,090,000	34.24	(1.43)	41.29	(0.15)	99.9%
2024	1,150,681,308	1,950,000	34.24	0.00	41.29	(0.00)	99.9%
2025	1,152,406,308	1,725,000	34.24	0.00	41.29	(0.00)	99.9%

Real estate property tax revenue accounts for 69.09% of total revenue. Class I or residential/agricultural taxes make up approximately 79.13% of the real estate property tax revenue. The Class I tax rate is 35.66 mills in tax year 2021. The projections reflect an average gross collection rate of 99.9% annually through tax year 2025. The revenue changed at an average annual historical rate of 7.97% and is projected to change at an average annual rate of 0.45% through FY 2026.

1.020 - Public Utility Personal Property

Revenue generated from public utility personal property valuations multiplied by the district's full voted tax rate.





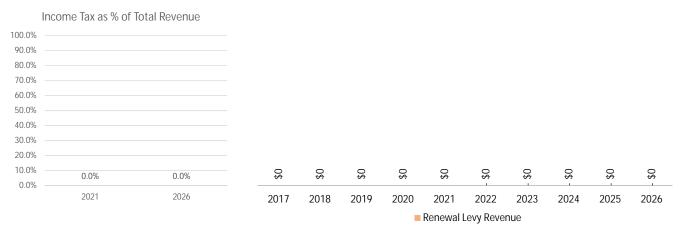
Values and Ta	x Rates	Gross Collection Rate			
Tax Year	Valuation	Value Change	Full Voted Rate	Change	Including Delinquencies
2020	45,348,840	2,422,900	72.28	,	100.0%
2021	46,548,840	1,200,000	72.28	-	100.0%
2022	47,748,840	1,200,000	72.28	-	100.0%
2023	48,948,840	1,200,000	72.28	-	100.0%
2024	50,148,840	1,200,000	72.28	-	100.0%
2025	51,348,840	1,200,000	72.28	-	100.0%

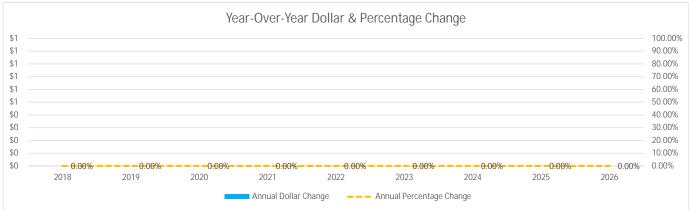
The public utility personal property tax revenue is generated from the personal property values, additions, and depreciation reported by the utility companies. This category currently makes up 6.17% of total district revenue. The property is taxed at the full voted tax rate which in tax year 2021 is 72.28 mills. The forecast is modeling an average gross collection rate of 100.00%. The revenue changed historically at an average annual dollar amount of \$167,914 and is projected to change at an average annual dollar amount of \$95,577 through FY 2026.

*Projected % trends include renewal levies

1.030 - No Income Tax

Revenue collected from income tax earmarked specifically to support schools with a voter approved tax by residents of the school district; separate from federal, state and municipal income taxes.







*Projected % trends include renewal levies

\$4,644,287

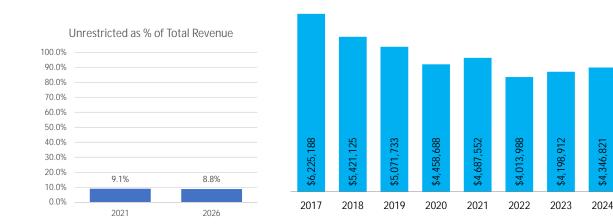
2026

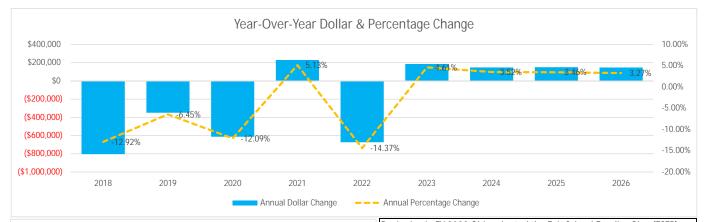
497,234

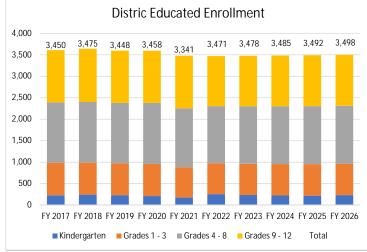
2025

1.035 - Unrestricted Grants-in-Aid

Funds received through the State Foundation Program with no restriction.







Beginning in FY 2022 Ohio adopted the Fair School Funding Plan (FSFP). Funding is driven by a base cost methodology that incorporates the four components identified as necessary to the education process. The Base Cost is currently calculated for two years using a statwide average from historical actual data.

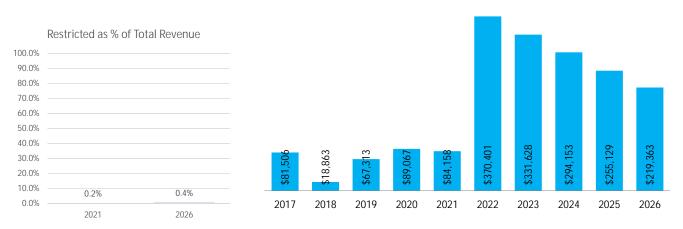
For Nordonia Hills City School District the calculated Base Cost total is \$24.605.492 in FY 2022.

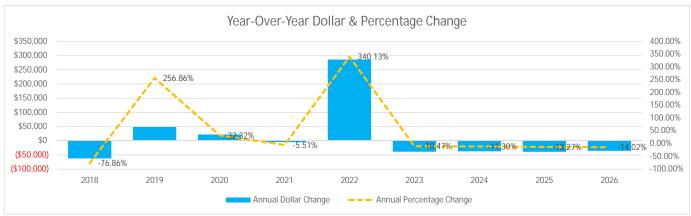
The state's share of the calculated Base Cost total is \$1,250,329 or \$360 per pupil.

The FSFP change to district educated enrollment will reduce funded enrollment but also potentially reduce tuition cost. In FY 2021, the district had approximately \$879,200 in possible tuition cost reductions. These reductions will be reflected in the purchased services expenditure note.

1.040 & 1.045 - Restricted Grants-in-Aid

Funds received through the State Foundation Program or other allocations that are restricted for specific purposes.

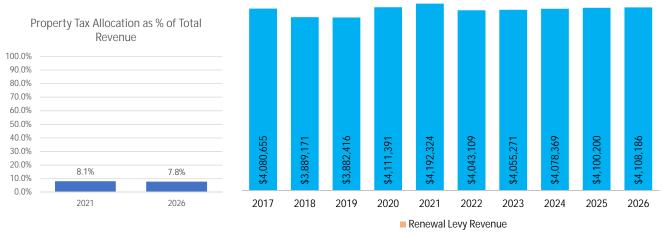


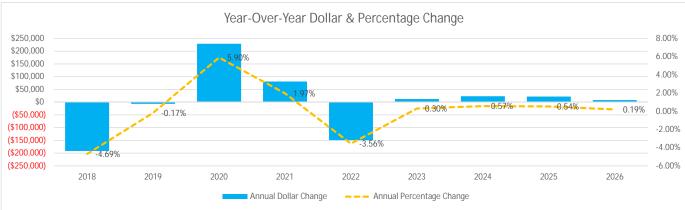


Restricted aid is the portion of state per pupil funding that must be classifed as restricted use. Historically the district's restricted state aid changed annually on average by \$21,765 and is projected to change annually on average by \$27,041. Restricted funds represent 0.16% of total revenue. Starting in FY 2022 the district's Success & Wellness funding is considered restricted, the state's share of this funding is recorded as restricted is \$127,467. This funding has implications on general fund expenditures in that certain spending now occurring in a fund external to the general fund could shift to the general fund. The expenditures in this forecast are adjusted to reflect this change.

1.050 - Property Tax Allocation

Includes funds received for Tangible Personal Property Tax Reimbursement, Electric Deregulation, Homestead and Rollback.



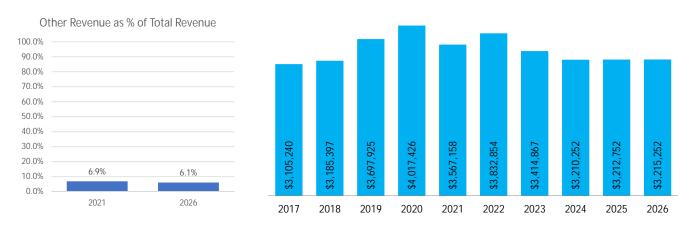


Property tax allocation primarily consists of reimbursements from the state of Ohio for local taxpayer credits or reductions. The state reduces the local taxpayer's tax bill with a 10% rollback credit, and 2.5% owner-occupied rollback credit, plus a homestead credit for qualifying taxpayers. In FY 2022, approximately 10.1% local residential property taxes will be reimbursed by the state in the form of rollback credits and approximately 2.3% will be reimbursed in the form of qualifying homestead exemption credits.

*Projected % trends include renewal levies

1.060 - All Other Operating Revenues

Operating revenue sources not included in other lines; examples include tuition, fees, earnings on investments, rentals, and donations.

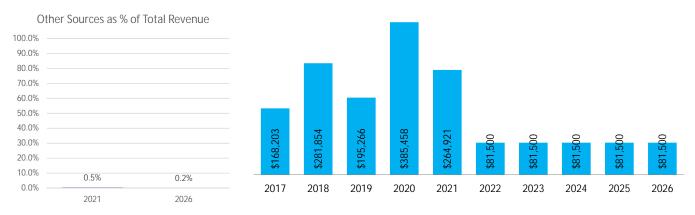


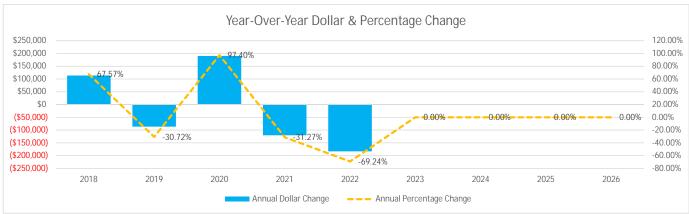


Other revenue includes tuition received by the district for non-resident students educated by the district. It also includes interest income, payments in lieu of taxes, and miscellaneous revenue. The historical average annual change was \$127,254. The projected average annual change is -\$70,381 through FY 2026.

2.070 - Total Other Financing Sources

Includes proceeds from sale of notes, state emergency loans and advancements, operating transfers-in, and all other financing sources like sale and loss of assets, and refund of prior year expenditures.



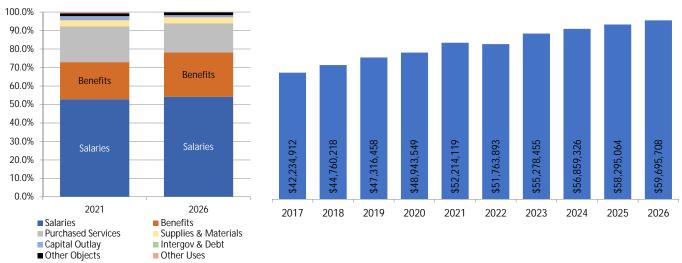


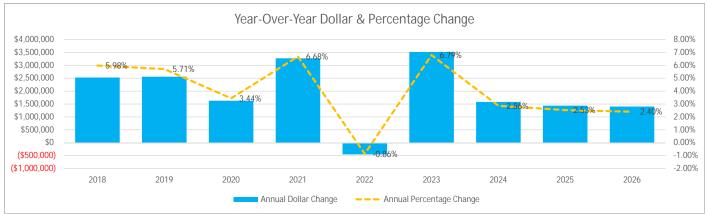
		FORECASTED						
	2021	2022	2023	2024	2025	2026		
Transfers In	26,210	-	-	-	-	-		
Advances In	-	-	-	-	-	-		
All Other Financing Sources	238,711	81,500	81,500	81,500	81,500	81,500		

Other sources includes revenue that is generally classified as non-operating. Return advances-in are the most common revenue source. In FY 2021 the district receipted \$0 as advances-in and is projecting advances of \$0 in FY 2022. The district also receives other financing sources such as refund of prior year expenditures in this category. The district is projecting that all other financing sources will be \$81,500 in FY 2022 and average \$81,500 annually through FY 2026.

Expenditure Categories and Forecast Year-Over-Year Projected Overview

Expenditure Categories Over Time





3-Year Historical Actual Average Annual Dollar Change

Compared to 5-Year Projected				
	Historical	Projected	Projected	Total expenditures increased 5.02% or \$2,484,634 annually during
	Average	Average	Compared to	the past five years and is projected to increase 2.87% or \$1,496,318
	Annual	Annual	Historical	annually through FY2026. Purchased Services has the largest
	\$\$ Change	\$\$ Change	Variance	projected average annual variance compared to the historical
Salaries	\$1,109,061	\$957,803	(\$151,259)	average at -\$802,356.
Benefits	\$455,308	\$759,697	\$304,388	
Purchased Services	\$666,345	(\$136,011)	(\$802,356)	
Supplies & Materials	\$24,437	\$34,785	\$10,348	
Capital Outlay	\$72,572	(\$89,594)	(\$162,166)	
Intergov & Debt	\$0	\$0	\$0	
Other Objects	\$73,601	\$19,643	(\$53,958)	
Other Uses	\$83,308	(\$50,006)	(\$133,314)	
Total Average Annual Change	\$2,484,634	\$1,496,318	(\$988,316)	
	5.02%	2.87%	-2.15%	

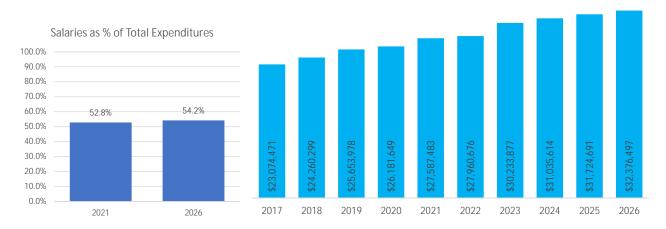
Note: Expenditure average annual change is projected

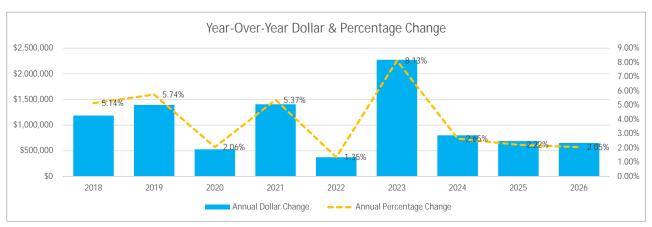
to be > \$1,496,318

On an annual average basis, revenues are projected to grow slower than expenditures.

3.010 - Personnel Services

Employee salaries and wages, including extended time, severance pay, supplemental contracts, etc.

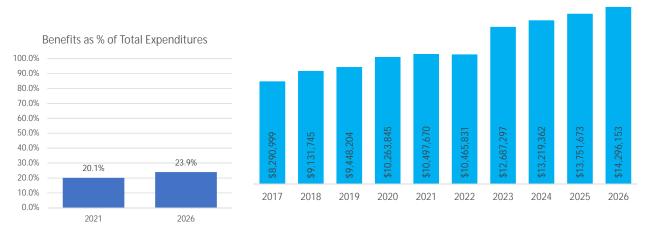


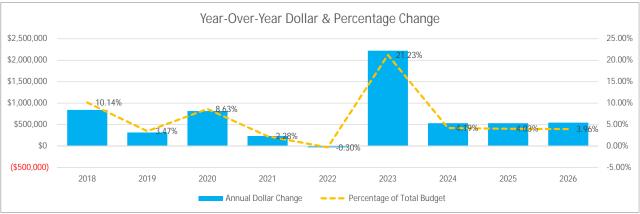


Salaries represent 52.84% of total expenditures and increased at a historical average annual rate of 4.19% or \$1,109,061. This category of expenditure is projected to grow at an annual average rate of 3.12% or \$957,803 through FY 2026. The projected average annual rate of change is -1.07% less than the five year historical annual average.

3.020 - Employees' Benefits

Retirement for all employees, Workers Compensation, early retirement incentives, Medicare, unemployment, pickup on pickup, and all health-related insurances.

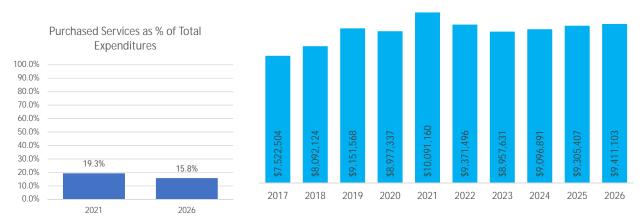


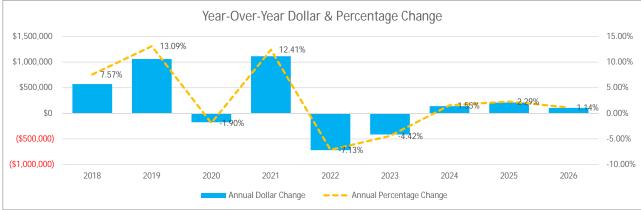


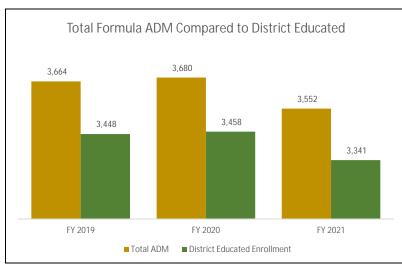
Benefits represent 20.11% of total expenditures and increased at a historical average annual rate of 4.52% This category of expenditure is projected to grow at an annual average rate of 5.90% through FY 2026. The projected average annual rate of change is 1.37% more than the five year historical annual average.

3.030 - Purchased Services

Amounts paid for personal services rendered by personnel who are not on the payroll of the school district, expenses for tuition paid to other districts, utilities costs and other services which the school district may purchase.



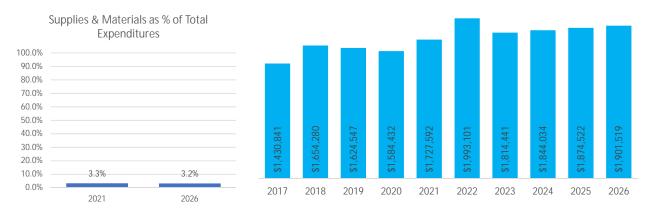


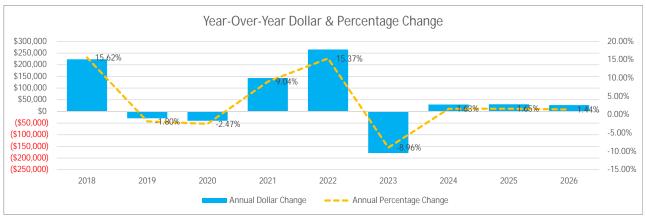


Purchased Services represent 19.33% of total expenditures and increased at a historical average annual rate of 7.08%. This category of expenditure is projected to decrease at an annual average rate of -1.47% through FY 2026 The FSFP funds only district educated enrollment thereby reducing tuition cost for open enrollment out, community schools, STEM, and scholarships starting in FY 2022. In FY 2021 these costs totaled \$879,200. The graph to the left reflects the difference between past formula enrolled compared to actual district educated.

3.040 - Supplies & Materials

Expenditures for general supplies, instructional materials including textbooks and media material, bus fuel and tires, and all other maintenance supplies.

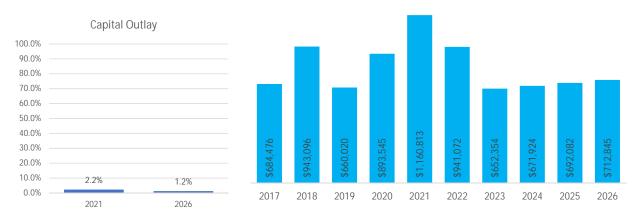


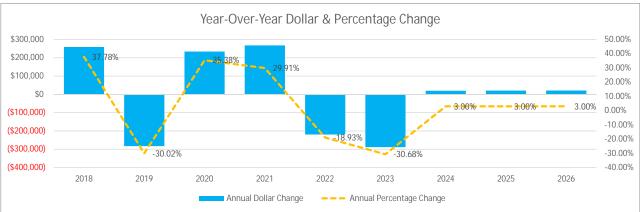


Supplies & Materials represent 3.31% of total expenditures and increased at a historical average annual rate of 1.49%. This category of expenditure is projected to grow at an annual average rate of 1.84% through FY 2026. The projected average annual rate of change is 0.36% more than the five year historical annual average.

3.050 - Capital Outlay

This line includes expenditures for items having at least a five-year life expectancy, such as land, buildings, improvements of grounds, equipment, computers/technology, furnishings, and buses.

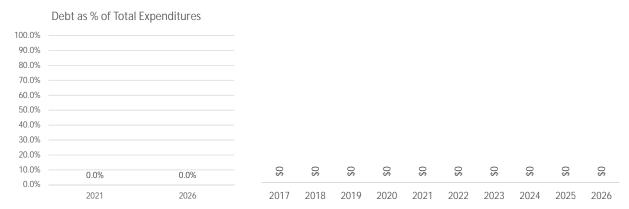


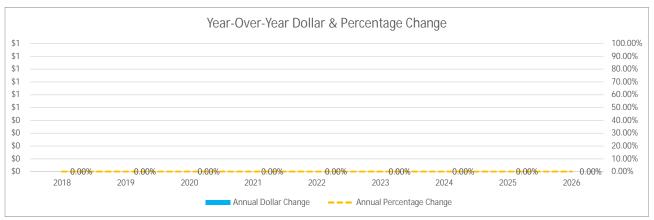



Capital Outlay represent 2.22% of total expenditures and increased at a historical average annual amount of \$72,572. This category of expenditure is projected to decrease at an annual average rate of -\$89,594 through FY 2026. The projected average annual change is less than the five year historical annual average.

3.060-4.060 - Intergovernmental & Debt

These lines account for pass through payments, as well as monies received by a district on behalf of another governmental entity, plus principal and interest payments for general fund borrowing.

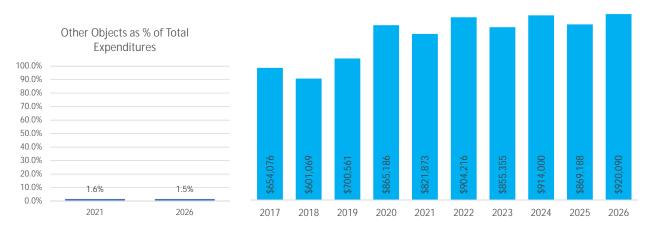


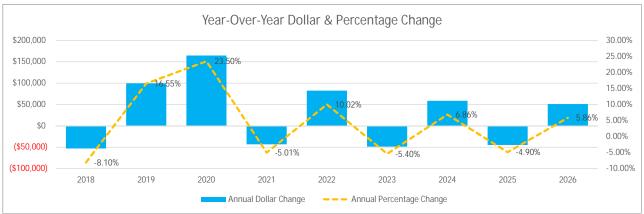




4.300 - Other Objects

Primary components for this expenditure line are membership dues and fees, ESC contract deductions, County Auditor/Treasurer fees, audit expenses, and election expenses.

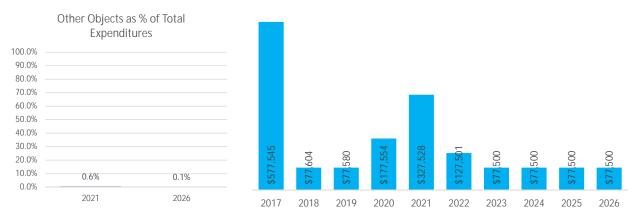


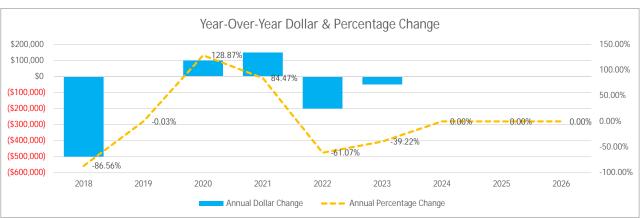


Other Objects represent 1.57% of total expenditures and increased at a historical average annual rate of 9.25%. This category of expenditure is projected to grow at an annual average rate of 2.20% through FY 2026. The projected average annual rate of change is -7.05% less than the five year historical annual average.

5.040 - Total Other Financing Uses

Operating transfers-out, advances out to other funds, and all other general fund financing uses.





		FORECASTED							
	2021	2022	2023	2024	2025	2026			
Transfers Out	327,528	127,501	77,500	77,500	77,500	77,500			
Advances Out	-	-	-	-	-	-			
Other Financing Uses	-	-	-	-	-	-			

Other uses includes expenditures that are generally classified as non-operating. It is typically in the form of advances-out which are then repaid into the general fund from the other district funds. In FY 2021 the district had no advances-out and has no advances-out forecasted through FY 2026. The district can also move general funds permanently to other funds and as the schedule above presents, the district has transfers forecasted through FY 2026. The table above presents the district's planned advances and transfers. The district can also have other uses of funds which is reflected in the table above.

Nordonia Hills City School District

Five Year Forecast

	Actual			FORECASTED		
Fiscal Year:	2021	2022	2023	2024	2025	2026
Revenue:						
1.010 - General Property Tax (Real Estate)	35,731,759	36,894,439	36,145,928	36,323,755	36,489,158	36,545,812
1.020 - Public Utility Personal Property	3,190,252	3,321,193	3,407,929	3,494,665	3,581,401	3,668,137
1.030 - Income Tax	-	-	-	-	-	-
1.035 - Unrestricted Grants-in-Aid	4,687,552	4,013,988	4,198,912	4,346,821	4,497,234	4,644,287
1.040 - Restricted Grants-in-Aid	84,158	370,401	331,628	294,153	255,129	219,363
1.050 - Property Tax Allocation	4,192,324	4,043,109	4,055,271	4,078,369	4,100,200	4,108,186
1.060 - All Other Operating Revenues	3,567,158	3,832,854	3,414,867	3,210,252	3,212,752	3,215,252
1.070 - Total Revenue	51,453,203	52,475,984	51,554,535	51,748,015	52,135,874	52,401,037
Other Financing Sources:						
2.010 - Proceeds from Sale of Notes	-	-	-	-	-	-
2.020 - State Emergency Loans and Adv	-	-	-	-	-	-
2.040 - Operating Transfers-In	26,210	-	-	-	-	-
2.050 - Advances-In	-	-	-	-	-	-
2.060 - All Other Financing Sources	238,711	81,500	81,500	81,500	81,500	81,500
2.070 - Total Other Financing Sources	264,921	81,500	81,500	81,500	81,500	81,500
2.080 - Total Rev & Other Sources	51,718,124	52,557,484	51,636,035	51,829,515	52,217,374	52,482,537
Expenditures:						
3.010 - Personnel Services	27,587,483	27,960,676	30,233,877	31,035,614	31,724,691	32,376,497
3.020 - Employee Benefits	10,497,670	10,465,831	12,687,297	13,219,362	13,751,673	14,296,153
3.030 - Purchased Services	10,091,160	9,371,496	8,957,631	9,096,891	9,305,407	9,411,103
3.040 - Supplies and Materials	1,727,592	1,993,101	1,814,441	1,844,034	1,874,522	1,901,519
3.050 - Capital Outlay	1,160,813	941,072	652,354	671,924	692,082	712,845
	1,100,613	941,072	002,304	071,924	092,002	712,045
Intergovernmental & Debt Service	-	-	-	-	-	-
4.300 - Other Objects	821,873	904,216	855,355	914,000	869,188	920,090
4.500 - Total Expenditures	51,886,590	51,636,391	55,200,954	56,781,826	58,217,563	59,618,207
Other Financing Uses						
5.010 - Operating Transfers-Out	327,528	127,501	77,500	77,500	77,500	77,500
5.020 - Advances-Out	-	-	-	-	-	-
5.030 - All Other Financing Uses	-	-	-	-	-	-
5.040 - Total Other Financing Uses	327,528	127,501	77,500	77,500	77,500	77,500
5.050 - Total Exp and Other Financing Uses	52,214,119	51,763,893	55,278,455	56,859,326	58,295,064	59,695,708
	((2.1.2.22)	(=	(, ,== , , , ,)	(=
6.010 - Excess of Rev Over/(Under) Exp	(495,994)	793,591	(3,642,420)	(5,029,811)	(6,077,690)	(7,213,171)
7 040 Cook Dolomor Inhu (Alexandra)	15 005 524	14 500 540	15 202 121	11 750 711	/ 700 000	(42.210
7.010 - Cash Balance July 1 (No Levies)	15,095,534	14,599,540	15,393,131	11,750,711	6,720,900	643,210
7.020 - Cash Balance June 30 (No Levies)	14,599,540	15,393,131	11,750,711	6,720,900	643,210	(6,569,960)
	<u> </u>					
0.010 Estimated English regions have 20		eservations	750.000	750,000	750,000	750,000
8.010 - Estimated Encumbrances June 30	750,000	750,000	750,000	750,000	750,000	750,000
9.080 - Reservations Subtotal	12.040.540	14 / 42 121	- 11 000 711	5,970,900	(10/ 700)	(7.240.0/2)
10.010 - Fund Bal June 30 for Cert of App	13,849,540	14,643,131	11,000,711	5,970,900	(106,790)	(7,319,960)
Rev from Replacement/Renewal Levies 11.010 & 11.020 - Renewal Levies						
		-	-	-	-	-
11.030 - Cumulative Balance of Levies	12.040.540	14 / 42 121	- 11 000 711	-	(10/ 700)	(7.040.040)
12.010 - Fund Bal June 30 for Cert of Obligations	13,849,540	14,643,131	11,000,711	5,970,900	(106,790)	(7,319,960)
Revenue from New Levies						
13.010 & 13.020 - New Levies		-	-	-	-	-
13.030 - Cumulative Balance of New Levies	12 040 540	14 (42 121	- 11 000 711	- E 070 000	(10/ 700)	(7.210.0/.0)
15.010 - Unreserved Fund Balance June 30	13,849,540	14,643,131	11,000,711	5,970,900	(106,790)	(7,319,960)

Nordonia Hills City School District

Nordonia Hills City School District

Five Year Forecast Financial Report

November, 2021

Table of Contents	<u>Page</u>
Forecast Summary	3
Revenue Overview	4
Revenue Notes	5
Expenditures Overview	6
Expenditure Notes	7
Five Year Forecast	8

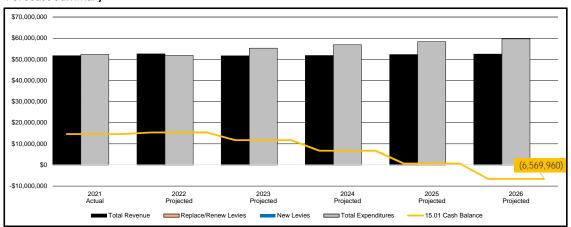
Forecast Purpose/Objectives

Ohio Department of Education's purposes/objectives for the five-year forecast are:

- 1. To engage the local board of education and the community in the long range planning and discussions of financial issues facing the school district.
- 2. To serve as a basis for determining the school district's ability to sign the certificate required by O.R.C. §5705.412, commonly known as the "412 certificate"
- 3. To provide a method for the Department of Education and Auditor of State to identify school districts with potential financial problems.

Forecast Methodology - This forecast is prepared based upon historical trends and current factors. This information is then extrapolated into estimates for subsequent years. The forecast variables can change multiple times throughout the fiscal year and while cash flow monitoring helps to identify unexpected variances no process is guaranteed. The intent is to provide the district's financial trend over time and a roadmap for decisions aimed at encouraging financial sustainability and stability.

Forecast Summary



Note: Cash balance (Line 7.020) plus any existing levy modeled as renewed or new during the forecast.

Financial Forecast	Fiscal Year				
	2022	2023	2024	2025	2026
Beginning Balance (Line 7.010) Plus	14,599,540	15,393,131	11,750,711	6,720,900	643,210
+ Revenue	52,557,484	51,636,035	51,829,515	52,217,374	52,482,537
+ Proposed Renew/Replacement Levies	-	-	-	-	-
+ Proposed New Levies	-	-	-	-	-
- Expenditures	(51,763,893)	(55,278,455)	(56,859,326)	(58,295,064)	(59,695,708)
= Revenue Surplus or Deficit	793,591	(3,642,420)	(5,029,811)	(6,077,690)	(7,213,171)
Line 7.020 Ending Balance with renewal/new levies	15,393,131	11,750,711	6,720,900	643,210	(6,569,960)

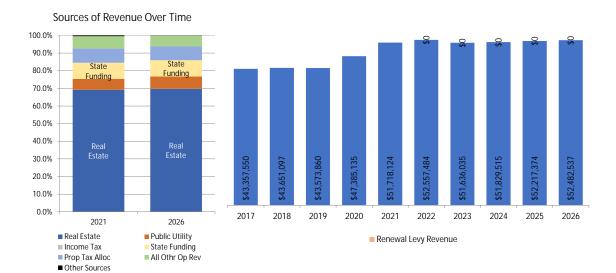
Analysis Without Renewal Levies Included:

Revenue Surplus or Deficit w/o Levies	793,591	(3,642,420)	(5,029,811)	(6,077,690)	(7,213,171)
Ending Balance w/o Levies	15,393,131	11,750,711	6,720,900	643,210	(6,569,960)

In FY 2022 a revenue surplus is expected. This means that expenditures are expected to be less than revenue by -\$793,591 in FY 2022. By the last year of the forecast, FY 2026, the district is expected to have a revenue shortfall where expenditures are projected to be greater than revenue by \$7,213,171. The district would need to cut its FY 2026 projected expenses by 12.08% in order to balance its budget without additional revenue.

The district's cash balance is positive at year-end in FY 2022 and is projected to worsen by FY 2026. A worsening cash balance can erode the district's financial stability over time.

Revenue Overview





Historical Actual Average Annual Dollar Change Compared to 5-Year Projected

	Historical	Projected	Projected	
	Average	Average	Compared to	Total revenue increased 5.65% or \$2,689,009 annually during the
	Annual \$	Annual \$	Historical	past five years and is projected to increase 0.29% or \$152,882
	Change	Change		annually through FY2026. Real Estate has the most projected
Real Estate	\$2,521,194	\$162,811	(\$2,358,383)	average annual variance compared to the historical average at -
Public Utility	\$167,914	\$95,577	(\$72,337)	\$2,358,383
Income Tax	\$0	\$0	\$0	
State Funding	(\$222,759)	\$18,388	\$241,147	
Prop Tax Allocation	\$101,051	(\$16,828)	(\$117,879)	
All Othr Op Rev	\$127,254	(\$70,381)	(\$197,635)	
Other Sources	(\$5,644)	(\$36,684)	(\$31,040)	
Total Average Annual Change	\$2,689,009	\$152,882	(\$2,536,127)	
	5.65%	0.29%	-5.36%	

Note: Expenditure average annual change is projected to be >

\$1,496,318 On an annual average basis, expenditures are projected to grow faster than revenue.

Revenue Notes

REAL ESTATE REVENUE

Real estate property tax revenue accounts for 69.09% of total revenue. Class I or residential/agricultural taxes make up approximately 79.13% of the real estate property tax revenue. The Class I tax rate is 35.66 mills in tax year 2021. The projections reflect an average gross collection rate of 99.9% annually through tax year 2025. The revenue changed at an average annual historical rate of 7.97% and is projected to change at an average annual rate of 0.45% through FY 2026.

PUBLIC UTILITY - PERSONAL PROPERTY REVENUE

The public utility personal property tax revenue is generated from the personal property values, additions, and depreciation reported by the utility companies. This category currently makes up 6.17% of total district revenue. The property is taxed at the full voted tax rate which in tax year 2021 is 72.28 mills. The forecast is modeling an average gross collection rate of 100.00%. The revenue changed historically at an average annual dollar amount of \$167,914 and is projected to change at an average annual dollar amount of \$95,577 through FY 2026.

INCOME TAX REVENUE

The district does not have an income tax levy

UNRESTRICTED STATE AID REVENUE

Beginning in FY 2022 Ohio adopted the Fair School Funding Plan (FSFP). Funding is driven by a base cost methodology that incorporates the four components identified as necessary to the education process. The Base Cost is currently calculated for two years using a statwide average from historical actual data. For Nordonia Hills City School District the calculated Base Cost total is \$24,605,492 in FY 2022. The state's share of the calculated Base Cost total is \$1,250,329 or \$360 per pupil.

The FSFP change to district educated enrollment will reduce funded enrollment but also potentially reduce tuition cost. In FY 2021, the district had approximately \$879,200 in possible tuition cost reductions. These reductions will be reflected in the purchased services expenditure note.

RESTRICTED STATE AID REVENUE

Restricted aid is the portion of state per pupil funding that must be classifed as restricted use. Historically the district's restricted state aid changed annually on average by \$21,765 and is projected to change annually on average by \$27,041. Restricted funds represent 0.16% of total revenue. Starting in FY 2022 the district's Success & Wellness funding is considered restricted, the state's share of this funding is recorded as restricted is \$127,467. This funding has implications on general fund expenditures in that certain spending now occurring in a fund external to the general fund could shift to the general fund. The expenditures in this forecast are adjusted to reflect this change.

PROPERTY TAX ALLOCATION REVENUE

Property tax allocation primarily consists of reimbursements from the state of Ohio for local taxpayer credits or reductions. The state reduces the local taxpayer's tax bill with a 10% rollback credit, and 2.5% owner-occupied rollback credit, plus a homestead credit for qualifying taxpayers. In FY 2022, approximately 10.1% local residential property taxes will be reimbursed by the state in the form of rollback credits and approximately 2.3% will be reimbursed in the form of qualifying homestead exemption credits.

OTHER REVENUE

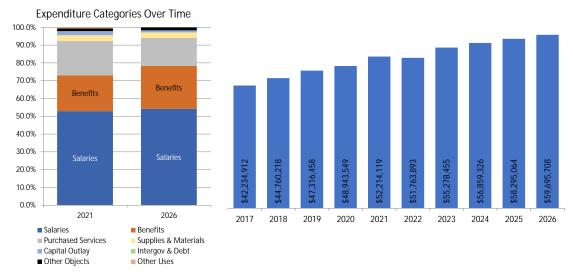
Other revenue includes tuition received by the district for non-resident students educated by the district. It also includes interest income, payments in lieu of taxes, and miscellaneous revenue. The historical average annual change was \$127,254. The projected average annual change is -\$70,381 through FY 2026.

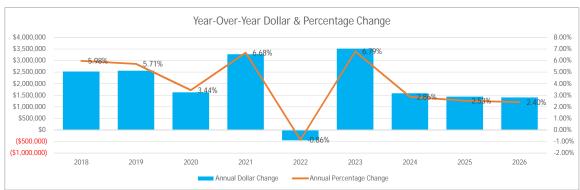
OTHER FINANCING SOURCES

Other sources includes revenue that is generally classified as non-operating. Return advances-in are the most common revenue source. In FY 2021 the district receipted \$0 as advances-in and is projecting advances of \$0 in FY 2022. The district also receives other financing sources such as refund of prior year expenditures in this category. The district is projecting that all other financing sources will be \$81,500 in FY 2022 and average \$81,500 annually through FY 2026.

ADDITIONAL REVENUE NOTES

Expenditure Overview





Historical Actual Average Annual Dollar Change Compared to 5-Year Projected

	Historical	Projected	Projected	
	Average	Average	Compared to	Total expenditures increased 5.02% or \$2,484,634 annually during
	Annual \$	Annual \$	Historical	the past five years and is projected to increase 2.87% or \$1,496,318
	Change	Change		annually through FY2026. Purchased Services has the largest
Salaries	\$1,109,061	\$957,803		projected average annual variance compared to the historical
Benefits	\$455,308	\$759,697	\$304,388	average at -\$802,356.
Purchased Services	\$666,345	(\$136,011)	(\$802,356)	
Supplies & Materials	\$24,437	\$34,785	\$10,348	
Capital Outlay	\$72,572	(\$89,594)	(\$162,166)	
Intergov & Debt	\$0	\$0	\$0	
Other Objects	\$73,601	\$19,643	(\$53,958)	
Other Uses	\$83,308	(\$50,006)	(\$133,314)	
Total Average Annual Change	\$2,484,634	\$1,496,318	(\$988,316)	
	5.02%	2.87%	-2.15%	

Note: Expenditure average annual change is projected

to be > \$1,496,318 On an annual average basis, revenues are projected to grow slower than expenditures.

Expenditure Notes

SALARY EXPENSE

Salaries represent 52.84% of total expenditures and increased at a historical average annual rate of 4.19% or \$1,109,061. This category of expenditure is projected to grow at an annual average rate of 3.12% or \$957,803 through FY 2026. The projected average annual rate of change is -1.07% less than the five year historical annual average.

BENEFIT EXPENSE

Benefits represent 20.11% of total expenditures and increased at a historical average annual rate of 4.52% This category of expenditure is projected to grow at an annual average rate of 5.90% through FY 2026. The projected average annual rate of change is 1.37% more than the five year historical annual average.

PURCHASED SERVICES EXPENSE

Purchased Services represent 19.33% of total expenditures and increased at a historical average annual rate of 7.08%. This category of expenditure is projected to decrease at an annual average rate of -1.47% through FY 2026 The FSFP funds only district educated enrollment thereby reducing tuition cost for open enrollment out, community schools, STEM, and scholarships starting in FY 2022. In FY 2021 these costs totaled \$879,200. The graph to the left reflects the difference between past formula enrolled compared to actual district educated.

SUPPLIES & MATERIALS EXPENSE

Supplies & Materials represent 3.31% of total expenditures and increased at a historical average annual rate of 1.49%. This category of expenditure is projected to grow at an annual average rate of 1.84% through FY 2026. The projected average annual rate of change is 0.36% more than the five year historical annual average.

CAPITAL OUTLAY EXPENSE

Capital Outlay represent 2.22% of total expenditures and increased at a historical average annual amount of \$72,572. This category of expenditure is projected to c

INTERGOVERNMENTAL & DEBT EXPENSE

The Intergovernmental/Debt expenditure category details general fund debt issued by the District.

OTHER OBJECTS EXPENSE

Other Objects represent 1.57% of total expenditures and increased at a historical average annual rate of 9.25%. This category of expenditure is projected to grow at an annual average rate of 2.20% through FY 2026. The projected average annual rate of change is -7.05% less than the five year historical annual average.

OTHER USES EXPENSES

Other Uses includes expenditures that are generally classified as non-operating. It is typically in the form of advances-out which are then repaid into the general fund from the other district funds. In FY 2021 the district had no advances-out and has no advances-out forecasted through FY 2026. The district can also move general funds permanently to other funds, the district has transfers forecasted through FY 2026. The district can also have other uses of funds.

ADDITIONAL EXPENDITURE NOTES

Nordonia Hills City School District Five Year Forecast

November, 2021

_			ovember, 2021					
F11 V	2010	Actual	2021	2022	FORECASTED			2024
Revenue:	2019	2020	2021	2022	2023	2024	2025	2026
1.010 - General Property Tax (Real Estate)	27,724,357	31,433,874	35,731,759	36,894,439	36,145,928	36,323,755	36,489,158	36,545,812
1.020 - Public Utility Personal Property	2,934,850		3,190,252					
1.020 - Public Othity Personal Property 1.030 - Income Tax	2,934,850	2,889,230	3,190,252	3,321,193	3,407,929	3,494,665	3,581,401	3,668,137
		4 450 700	4 / 07 550					4 / 44 207
1.035 - Unrestricted Grants-in-Aid	5,071,733	4,458,688	4,687,552	4,013,988	4,198,912	4,346,821	4,497,234	4,644,287
1.040 - Restricted Grants-in-Aid	67,313	89,067	84,158	370,401	331,628	294,153	255,129	219,363
1.050 - Property Tax Allocation	3,882,416	4,111,391	4,192,324	4,043,109	4,055,271	4,078,369	4,100,200	4,108,186
1.060 - All Other Operating Revenues	3,697,925	4,017,426	3,567,158	3,832,854	3,414,867	3,210,252	3,212,752	3,215,252
1.070 - Total Revenue	43,378,594	46,999,677	51,453,203	52,475,984	51,554,535	51,748,015	52,135,874	52,401,037
Other Financing Sources:								
2.010 - Proceeds from Sale of Notes	-	-	-	-	-	-	-	-
2.020 - State Emergency Loans and Adv	-	-	-	-	-	-	-	
2.040 - Operating Transfers-In	-	-	26,210	-	-	-	-	-
2.050 - Advances-In	-	-		-	_		_	-
2.060 - All Other Financing Sources	195,266	385,458	238,711	81,500	81,500	81,500	81,500	81,500
2.070 - Total Other Financing Sources	195,266	385,458	264,921	81,500	81,500	81,500	81,500	81,500
2.080 - Total Rev & Other Sources	43,573,860	47,385,135	51,718,124	52,557,484	51,636,035	51,829,515	52,217,374	52,482,537
Expenditures:								
3.010 - Personnel Services	25,653,978	26,181,649	27,587,483	27,960,676	30,233,877	31,035,614	31,724,691	32,376,497
3.020 - Employee Benefits	9,448,204	10,263,845	10,497,670	10,465,831	12,687,297	13,219,362	13,751,673	14,296,153
3.030 - Purchased Services	9,151,568	8,977,337	10,091,160	9,371,496	8,957,631	9,096,891	9,305,407	9,411,103
3.040 - Supplies and Materials	1,624,547	1,584,432	1,727,592	1,993,101	1,814,441	1,844,034	1,874,522	1,901,519
3.050 - Capital Outlay	660,020	893,545	1,160,813	941,072	652,354	671,924	692,082	712,845
Intergovernmental & Debt Service	-	-	-	-	-	-	-	
4.300 - Other Objects	700,561	865,186	821,873	904,216	855,355	914,000	869,188	920,090
4.500 - Total Expenditures	47,238,878	48,765,995	51,886,590	51,636,391	55,200,954	56,781,826	58,217,563	59,618,207
Other Financing Uses								
5.010 - Operating Transfers-Out	77,580	177,554	327,528	127,501	77,500	77,500	77,500	77,500
5.020 - Advances-Out	-	-	-	-	-	-	-	-
5.030 - All Other Financing Uses	-	-	-	-	-	-	-	
5.040 - Total Other Financing Uses	77,580	177,554	327,528	127,501	77,500	77,500	77,500	77,500
5.050 - Total Exp and Other Financing Uses	47,316,458	48,943,549	52,214,119	51,763,893	55,278,455	56,859,326	58,295,064	59,695,708
6.010 - Excess of Rev Over/(Under) Exp	(3,742,598)	(1,558,414)	(495,994)	793,591	(3,642,420)	(5,029,811)	(6,077,690)	(7,213,171)
7.010 - Cash Balance July 1 (No Levies)	20,396,547	16,653,949	15,095,534	14,599,540	15,393,131	11,750,711	6,720,900	643,210
7.020 - Cash Balance June 30 (No Levies)	16,653,949	15,095,534	14,599,540	15,393,131	11,750,711	6,720,900	643,210	(6,569,960)
	Reservations							
8.010 - Estimated Encumbrances June 30	1,024,568	1,205,548	750,000	750,000	750,000	750,000	750,000	750,000
9.080 - Reservations Subtotal		-	-	-	-	-	-	
10.010 - Fund Bal June 30 for Cert of App	15,629,381	13,889,986	13,849,540	14,643,131	11,000,711	5,970,900	(106,790)	(7,319,960)
Rev from Replacement/Renewal Levies								,
11.010 & 11.020 - Renewal Levies				-	-	-	-	-
11.030 - Cumulative Balance of Levies	-	_		_	-	_	-	
12.010 - Fund Bal June 30 for Cert of Obligations	15,629,381	13,889,986	13,849,540	14,643,131	11,000,711	5,970,900	(106,790)	(7,319,960)
Revenue from New Levies			.,,				,	(, , , , , , , , , , , , , , , , , , ,
13.010 & 13.020 - New Levies				-	-	_	-	
13.030 - Cumulative Balance of New Levies	-	-		-	-	-	-	_
15.010 - Unreserved Fund Balance June 30	15,629,381	13,889,986	13,849,540	14,643,131	11,000,711	5,970,900	(106,790)	(7,319,960)
10.010 Officactived Fund Balance June 30	13,027,301	13,007,700	13,047,340	17,043,131	11,000,711	3,710,700	(100,770)	(1,317,700)